### MINUTES OF MEETING OF BOARD OF DIRECTORS MARCH 16, 2023

THE STATE OF TEXAS	§
COUNTY OF HARRIS	§
HARRIS COUNTY MUNICIPAL UTILITY DISTRICT NO. 132	Ş

The Board of Directors (the "Board") of Harris County Municipal Utility District No. 132 (the "District") met in regular session, open to the public, at the Atascocita Waste Water Treatment Plant, 5003 Atascocita Road, Humble, TX 77346, at 3:00 p.m. on March 16, 2023, whereupon the roll was called of the members of the Board, to-wit:

Tim Stine, President Don House, Vice President Gregg Mielke, Secretary Michael Whitaker, Assistant Secretary Joey Lopez, Assistant Secretary

All members of the Board were present, except Director Lopez, thus constituting a quorum. Directors Stine, Mielke and Whitaker attended in person and Director House attended the meeting by videoconference. Also attending all or parts of the meeting were Mr. Luis Guerrero of G&A Boring Direccional, LLC ("G&A"); Mr. Bob Thomas and Mr. Drew Thomas of Thomas Safety Consulting, LLC, owner's representative for the District; Mr. Nick Bailey of BGE, Inc. ("BGE"), engineers for the District; Ms. Lina Loaiza of Bob Leared Interests, Tax Assessor and Collector for the District ("Bob Leared"); Ms. Karrie Kay of Myrtle Cruz, Inc. ("MCI"), bookkeepers for the District; Mr. Allen Jenkins of Inframark ("Inframark"), operator of the District's facilities; and Ms. Kathleen Ellison and Ms. Kaity Malek of Norton Rose Fulbright US LLP ("NRF"), attorneys for the District.

**Call to Order.** The President called the meeting to order in accordance with notice posted pursuant to law, copies of certificates of posting of which are attached hereto as *Exhibit A*, and the following business was transacted:

- 1. **Public Comments**. No comments
- 2. **Presentation on water treatment product**. This item was deferred until the April meeting.
- 3. **Minutes.** Proposed minutes of the meeting of February 16, 2023, previously distributed to the Board, were presented for approval. Upon motion by Director Mielke, seconded by Director Whitaker, after full discussion and the question being put to the Board, the Board voted unanimously to approve the minutes of the meeting of February 16, 2023, as presented.
- 4. **Review Tax Assessor and Collector's Report and authorize payment of certain bills.** The President recognized Ms. Loaiza, who reviewed with the Board the Tax Assessor and Collector's Report, a copy of which is attached hereto as *Exhibit B*. She reported that 96.8% of the District's 2022 taxes had been collected as of February 28, 2023.

Ms. Loaiza stated that there is one wire and 12 checks being presented for Board approval.

Ms. Loaiza stated that the District currently has no payment plans.

Upon motion by Director Mielke, seconded by Director Whitaker, after full discussion and the question being put to the Board, the Board voted unanimously to approve the Tax Assessor and Collector's Report and to authorize payment of check numbers 1152 through 1163 from the Tax Account to the persons, in the amounts, and for the purposes stated in the report.

5. **Review Bookkeeper's Report, authorize payment of bills and approve Investment Report.** The President recognized Ms. Kay, who presented to and reviewed the Bookkeeper's Report, the Investment Report, and the Deposit Collateral Report, copies of which are attached hereto as *Exhibit C*.

Ms. Kay reviewed the revenue and expenses included in report. She stated that there are 38 checks for the Board's approval.

Ms. Kay reported on the nine month budget comparison and cash flow comparison. She stated that next week she will be sending the consultants an email to discuss the 2024 draft budget.

Ms. Kay reported on the Investment and Collateral Reports for the month of February. Discussion ensued.

Upon motion by Director Whitaker, seconded by Director Mielke, after full discussion and the question being put to the Board, the Board voted unanimously to accept the Bookkeeper's Report and to authorize payment of check numbers 1423 through 1460 from the Operating Account to the persons, in the amounts, for the purposes stated therein.

6. Review Operations Report and authorize District maintenance and termination of delinquent accounts. The President recognized Mr. Jenkins, who reviewed the Operations Report for February 2023, a copy of which is attached as *Exhibit D*.

Mr. Jenkins reported a 102.6% accountability for the period January 31, 2023 through February 28, 2023. He stated that there were 29 residents who signed up for "Eye on Water" during the month of February and 4 who signed up during March. Discussion ensued.

Mr. Jenkins reviewed the Executive Summary, the Major Maintenance Summary for February, and the delinquencies. He reported that 131 letters were mailed, 37 delinquent tags were hung, and 13 accounts were disconnected for non-payment. He reported that there are 17 accounts for consideration to be sent to collections, totaling \$4,595.68.

Upon motion by Director Mielke, seconded by Director Whitaker, after full discussion and the question being put to the Board, the Board voted unanimously to approve the Operations Report, to approve termination of the delinquent accounts in accordance with the terms of the District's Rate Order and to send the 17 accounts totaling \$4,595.68 to collections.

- Report of Owner's Representative on construction progress and any necessary action. The President recognized Mr. Bob Thomas, who provided an update on the Waterline Replacement, Phase 3 project. He stated that only 10 out of the 20 February work days were actually worked due to either weather or equipment failure. He stated that thus far the March schedule is on track. Mr. Guerrero then discussed with the Board the gas line leak that happened on Pinehurst Trail Drive on Tuesday, March 14. He stated that before moving forward with the section where the gas line was hit G&A went through their protocol of calling 811 and waiting the 48 hours before digging. He stated that after the 48 hours there were no markings showing where lines were located. He stated that G&A went by the plans they were provided which showed an unmarked gas line but it was shown as three to four feet away. Mr. Guerrero stated that when G&A proceeded to dig they hit the gas line, immediately contacted the appropriate entities and stopped work. Extensive discussion ensued.
- 8. Review Engineer's Report, authorize necessary capital projects, authorize capacity commitments, review bids and award construction contracts. The President recognized Mr. Bailey, who presented to and reviewed with the Board the Engineer's Report, a copy of which is attached hereto as *Exhibit E*.

Mr. Bailey stated that BGE has now begun the 2023 tank inspections and will present their findings next month.

Mr. Bailey reported on the Waterline Replacement, Phase 3 project, stating that the contractor, G&A Boring Direccional, LLC, Inc, continues pipe installation on the project. BGE presented and recommended approval of Pay Estimate No. 2 in the amount of \$106,956.00. He stated that the scope of phase 3 includes Pinehurst of Atascocita Section 1, Pinehurst of Atascocita Section 9, and Golf Villas of Atascocita (Pinehurst of Atascocita Section 3, Reserve A). He stated that BGE has revised the construction plans to remove the two waterline interconnect tie-ins with HCMUD 151 in Pinehurst of Atascocita Section 1 as discussed previously.

Mr. Bailey reported on the Waterline Replacement, Phase 4 project, stating that BGE is now addressing agency review comments on the Phase 4 waterline replacement project. He stated that Phase 4 will fill in the remaining areas between the first three phases and will have a similar quantity of waterline replacement as Phase 3. The scope of Phase 4 includes Pinehurst of Atascocita Section 7, Pinehurst of Atascocita Section 11, Atascocita Shores Section 3, and Atascocita Shores Section 5.

Mr. Bailey discussed the Lift Station No. 1 Site Improvements. He stated that the contractor, C3 Constructors, LLC, is substantially complete with the project. He reported that BGE is still in discussions with the contractor and reviewing options regarding the color of the new brick compared to existing brick. He stated that the contractor's position on the brick is that they found the closest color they could find and cannot do any better. Mr. Bailey stated that BGE and Director Whitaker met with a contractor who can stain the new brick to have a closer match to the existing brick for \$9,960. Mr. Bailey stated that last month, BGE presented Pay Estimate No. 3 in the amount of \$36,697.50, and this month, BGE is presenting and recommending approval of Pay Estimate No. 4 in the amount of \$8,550.00, which covers installation of the new gate. Extensive discussion ensued.

Mr. Bailey reported on the Drainage Channel Culvert Crossing near Point Hole 2. He stated that construction is complete on the project and BGE recommends approval of an invoice in the amount of \$118. 75 to Ninyo & Moore for construction materials testing services. Discussion ensued regarding the contract with Stuckey's. The President said their bill should be revised because they cut down fewer trees than originally contemplated.

Mr. Bailey reported on the Pine Green Lane Sanitary Sewer Replacement. He stated that the Notice to Proceed was issued to the contractor, Bull-G Construction, LLC, on January 23, 2023. He stated that the contractor has started construction and expects to be finished in a couple of weeks. He stated that the purpose of the project is to address multiple sags in the back-of-lot sanitary sewer line, which over time are causing clogs. The design includes a new, deeper sanitary sewer line in this area that can be installed via trenchless construction, with relatively minor impact on the surface. He stated that they should be done within a few weeks. Discussion ensued.

Mr. Bailey discussed the Additional Drainage Areas. He stated that one of these areas is the drainage channel outfall to Atascocita Shores. He stated that BGE has provided the exhibit with additional survey topo shots of the drainage channel to Eric Heppen of Harris County Precinct 3 and that BGE is now awaiting further feedback. He stated that the goal is to continue the dialogue regarding a possible partnership on improvements to the drainage channel. Discussion ensued.

Mr. Bailey reported the Atascocita Joint Operations Board ("AJOB") has not met for the month of March yet. He stated that the WWTP rehabilitation project is under construction.

Upon motion by Director Mielke, seconded by Director Whitaker, after full discussion and the question being put to the Board, the Board voted unanimously to: (1) approve the Engineer's Report; (2) approve Pay Estimate No. 2 in the amount of \$106,956.00 to G&A Boring Direccional, LLC, Inc; (3) approve an invoice in the amount of \$118. 75 to Ninyo & Moore for Drainage Channel Culvert Crossing near Point Hole 2; and (4) approve and hold Pay Estimate No. 3 and 4 in the amounts of \$36,697.50 and \$8,550.00 to C-3 Constructors, pending final director approval.

9. Consider FM 1960 Widening issues, including change orders and contractor damages. Mr. Bailey noted that he will send NRF the amended Standard Utility Agreement for review.

Director Stine stated that a meeting was held with TxDOT, Tetra Tech, and Webber regarding damage to the District's water line. He stated that Tetra Tech is reporting that they are not responsible for the damage and that another meeting will be held with TxDOT to further discuss the issue. Discussion ensued.

- 10. Discuss and take action in connection with District communications and website. There is nothing to report at this time.
- 11. Discuss establishing digital data file storage capability for MUD 132 records. There is nothing to report at this time.
- 12. **Other director and consultant reports.** Director House stated that he will be submitting his resignation in May due to moving out of the District.

THERE BEING NO FURTHER BUSINESS TO COME BEFORE THE BOARD, the meeting was adjourned.

\* \*

The above and foregoing minutes were passed and approved by the Board of Directors on April 20, 2023.

President, Board of Directors

ATTEST:

Secretary, Board of Directors

(DISTRICT SEAL)

### HARRIS COUNTY MUNICIPAL UTILITY DISTRICT NO. 132 NOTICE

In accordance with chapter 551, Texas Government Code and Section 49.063, Texas Water Code, both as amended, take notice that the Board of Directors of Harris County Municipal Utility District No. 132 will meet in regular session, open to the public, at the **Atascocita Waste Water Treatment Plant, 5003 Atascocita Road, Humble, Texas 77346**, at **3:00 p.m.** on Thursday, **March 16, 2023**. In addition to attending the meeting in person, the general public and consultants may participate in the meeting by videoconference or teleconference. A **maximum** of two directors may attend by videoconference.

Teleconference. dial: 1-346-248-7799, Meeting Id: 969 9168 3018.

**Videoconference.** join by computer or any smart device with the Zoom app. Join Zoom Meeting: <a href="https://nortonrosefulbright.zoom.us/j/96991683018">https://nortonrosefulbright.zoom.us/j/96991683018</a>

- 1. Receive comments from the public (3 minutes maximum per person);
- 2. Presentation on water treatment product;
- 3. Approve minutes of meetings of February 16, 2023;
- 4. Approve Tax Assessor and Collector's Report, authorize payment of bills, and transfer of accounts to uncollectible roll;
- 5. Approve Bookkeeper's Report, authorize payment of bills, review investment report and any necessary changes;
- 6. Approve Operations Report, and authorize District maintenance and termination of delinquent accounts;
- 7. Report of Owner's Representative on construction progress and any necessary action;
- 8. Approve Engineer's Report, authorize necessary capital projects, authorize capacity commitments; review bids and award construction contracts;
- 9. Consider FM 1960 Widening issues, including change orders and contractor damages;
- 10. Discuss and take action in connection with District communications and website;
- 11. Discuss establishing digital data file storage capability for MUD 132 records;
- 12. Other director and consultant reports, and such other matters as may properly come before it.



Exhibit A

If, during the course of the meeting covered by this Notice, the Board should determine that a closed or executive session of the Board should be held or is required in relation to any agenda item included in this Notice, then such closed or executive meeting or session, as authorized by the Texas Open Meetings Act, will be held by the Board at the date, hour, and place given in this Notice concerning any and all subjects for any and all purposes permitted by Sections 551.071-551.084 of the Texas Government Code and the Texas Open Meetings Act, including, but not limited to, Section 551.071 - for the purpose of a private consultation with the Board's attorney on any or all subjects or matters authorized by law.

Persons with disabilities who plan to attend this meeting and would like to request auxiliary aids or services are requested to contact the District's paralegal at (713) 651-5589 at least three business days prior to the meeting so that appropriate arrangements can be made.

## CERTIFICATE OF POSTING NOTICE OF MEETING OF BOARD OF DIRECTORS

THE STATE OF TEXAS
COUNTY OF HARRIS
HARRIS COUNTY MUNICIPAL UTILITY DISTRICT NO. 132

ကကကက

posted the Notice of 2023 | March 13 certify that on I hereby Utility Municipal County Harris of Directors of Meeting of the Board glass hereto, in a attached of which is District No. 132, a true copy District's water the grounds of the board located on enclosed bulletin Rebawood, Humble, Texas, within said political subdivision, as required by EXECUTED this 13 day of March 2023. at 8502 plant law.

50355440

### **Jane Maher**

**From:** The Texas Network <support@texasnetwork.com>

**Sent:** Thursday, March 9, 2023 10:03 PM **To:** Jane Maher; Russell Lambert

**Cc:** Solana Morton

**Subject:** RE: HCMUD No. 132 March Posting

**Posted** 

https://www.hcmud132.com/meetings/index.html

--

Thank you!

### **The Texas Network**

281-445-3535 281-445-3535 (Text) 281-973-8299 (Fax) support@texasnetwork.com https://texasnetwork.com

From: Jane Maher < jane.maher@nortonrosefulbright.com>

Sent: Thursday, March 9, 2023 12:18 PM

To: Russell Lambert <russ@texasnetwork.com>

Cc: The Texas Network <support@texasnetwork.com>; Solana Morton <solana.morton@nortonrosefulbright.com>

Subject: HCMUD No. 132 March Posting

Hi Russ,

Please post the attached agenda to the website and return the COP at your earliest convenience.

Thanks,

Jane Maher | Senior Paralegal Norton Rose Fulbright US LLP 1301 McKinney, Suite 5100, Houston, Texas 77010-3095, United States Tel +1 713 651 5589 | Fax +1 713 651 5246 jane.maher@nortonrosefulbright.com

### NORTON ROSE FULBRIGHT

Law around the world nortonrosefulbright.com

**CONFIDENTIALITY NOTICE:** This email, including any attachments, is confidential and may be privileged. If you are not the intended recipient please notify the sender immediately, and please delete it; you should not copy it or use it for any purpose or disclose its contents to any other person. Norton Rose Fulbright entities reserve the right to monitor all email communications through their networks.

Norton Rose Fulbright Australia, Norton Rose Fulbright LLP, Norton Rose Fulbright Canada LLP, Norton Rose Fulbright

South Africa Inc and Norton Rose Fulbright US LLP are separate legal entities and all of them are members of Norton Rose Fulbright Verein, a Swiss verein. Norton Rose Fulbright Verein helps coordinate the activities of the members but does not itself provide legal services to clients. Details of each entity, with certain regulatory information, are available at nortonrosefulbright.com.

# HARRIS COUNTY M.U.D. #132 TAX ASSESSOR/COLLECTOR'S REPORT

2/28/2023

 Reserve for Uncollectables
 ( 33,213.36)

 Adjustments
 897.02
 \$ 23,987.18

 Original 2022 Tax Levy
 \$ 527,124.90

 Adjustments
 43,093.35
 570,218.25

\$

56,303.52

Total Taxes Receivable \$ 594,205.43

Taxes Receivable at: 2/28/2023 \$ 38,979.71

2022 Receivables:

Debt Service

Taxes Receivable: 8/31/2022

Maintenance 18,130.89

### bob leared interests

11111 Katy Freeway, Suite 725 Phone: (713) 932-9011 Houston, Texas 77079-2197 Fax: (713) 932-1150

		Month of 2/2023	Fiscal to Date 6/01/2022 - 2/28/2023
Beginning Cash Balance	\$	302,267.83	80,614.54
Receipts:			
Current & Prior Years Taxes Penalty & Interest Additional Collection Penalty Stale Dated Checks Overpayments NSF Fee Collected Funds Pending Certification Refund - due to adjustments Unpaid Account Notice to Purchaser Rendition Penalty Refund Rendition Penalty	_	23,945.35 674.90 123.12 574.65 30.00 2,843.47	546,210.30 2,226.06 1,572.11 185.15 2,300.25 30.00 2.00 17,471.72 234.81 10.00 112.52
TOTAL RECEIPTS	\$	28,205.89	570,355.31
Disbursements:			
Atty's Fees, Delq. collection CAD Quarterly Assessment Publications, Legal Notice Refund - due to adjustments Refund - due to overpayments Tax A/C Bond Premium Transfer to General Fund Tax Assessor/Collector Fee Unpaid Account Rendition Penalty CAD Portion Postage/Deliveries Supplies Audit Preparation Additional Services - BLI Records Maintenance Copies Notice to Purchaser Mileage Expense Meeting Attendance Envelopes - May Del Stmts Check Cost Delinquent Report Assistance Positive Pay Tax Code 26.16 & 26.17		102.27  1,495.78 20.12  205,000.00 2,370.41  112.86  120.00  53.49 60.00  155.00 25.00	1,552.53 3,054.00 850.90 14,785.49 1,444.69 400.00 480,000.00 21,154.14 234.81 5.35 2,065.87 658.98 250.00 495.00 120.00 975.88 10.00 458.67 300.00 64.50 110.25 465.00 225.00 330.00
TOTAL DISBURSEMENTS	(\$	209,514.93)	( 530,011.06)
CASH BALANCE AT: 2/28/2023	\$_	120,958.79	120,958.79

Disbursements for month of March, 2023

Check@	Payee	Description	Amount
	W/T to General Fund 3/16/23	Transfer to General Fund	\$ 30,000.00
1152	HCAD	CAD Quarterly Assessment	1,004.00
1153	Lowe's Home Centers Inc	Refund - due to adjustments	872.66
1154	Emerick Elmer	Refund - due to adjustments	183.59
1155	Keon Daniel & Sheryl	Refund - due to adjustments	57.77
1156	Girard Angela	Refund - due to adjustments	35.28
1157	Dennard Donny W & Amanda L	Refund - due to adjustments	133.65
1158	Singleton Troye	Refund - due to adjustments	43.21
1159	Target Corporation	Refund - due to adjustments	1,507.16
1160	Humble Family Practice	Refund - due to adjustments	10.15
1161	Composto Rosario & Donna	Refund - due to overpayments	565.80
1162	Hale Robert N	Refund - due to overpayments	5.62
1163	Bob Leared	Tax Assessor/Collector Fee	 2,823.57
FOTAL DIS	BURSEMENTS		\$ 37,242.46
Remaining	Cash Balance		\$ 83,716.33

AllegianceBank

### HISTORICAL COLLECTIONS DATA

Year	Collections Month Of 2/2023	Adjustments To Collections 2/2023	Total Tax Collections at 2/28/2023	Total Taxes Receivable at 2/28/2023	Collection Percentage
2022 2021 2022 2021 2019 2018 2017 2016 2015 2011 2010 20008 20007 20008 20007 20005 20004 20003 20000 20000 20000 20000 20000 1999 1999	26,255.60 454.57 78.65	2,722.54- 84.86- 36.07-	552,087.36 549,645.97 565,855.66 559,858.60 531,398.39 566,485.36 567,751.32 577,150.48 596,220.43 592,701.33 698,937.26 987,519.33 1,454,093.59 1,522,906.66 1,474,164.14 1,439,191.03 1,280,418.91 1,774,756.21 2,007,456.15 1,898,821.26 1,765,848.46 1,702,889.94 1,606,559.30 1,508,261.67 1,418,394.68 1,439,047.38 1,439,047.38 1,439,047.38 1,439,047.38 1,508,261.67 1,418,394.68 1,439,047.38 1,508,261.67 1,18,809.31 1,064,724.10 1,010,235.95 1,084,724.10 1,010,235.95 1,084,794.90 1,157,367.54 1,084,794.90 1,157,367.54 1,158,289.16 970,629.19	18,130.89 4,449.98 1,879.52 2,180.16 1,124.16 793.22 635.05 491.64 337.11 328.81 281.88 566.48 862.60 812.42 794.53 619.95 618.59 688.28 164.64 786.24 170.52 176.40 191.10 199.19 202.86 211.83 219.32 223.73 214.91 212.39 211.68 199.63	96.820 99.197 99.669 99.612 99.789 99.860 99.885 99.943 99.945 99.945 99.9460 99.947 99.9467 99.957 99.957 99.951 99.959 99.9988 99.988
	(Percentage o	of collections same	period last year	96.797	)

### HISTORICAL TAX DATA

Year	Taxable Value	SR/CR	Tax Rate	Adjustments	Reserve for Uncollectibles	Adjusted Levy
2022	750,287,152	06/06	.076000	43,093.35		570,218.25
2021	667,585,425	18 / 18	.083000	74,315.79	10.50	554,095.95
2020	645,165,857	30 / 30	.088000	75,412.17	10.62	567,735.18
2019	624,487,703	41 / 41	.090000	71,249.51	2 04	562,038.76
2018	591,695,143	51 / 51	.090000	36,152.89	3.24	532,522.55
2017 2016	601,697,478	59 / 59	.094300	21,502.73	122.08	567,278.58
2016	591,708,588 564,425,627	63 / 63	.096100 .102400	23,831.22	245.70	568,386.37
2015	523,529,946	73 / 73 84 / 84	.114000	50,423.60 68,355.55	329.61 266.62	577,642.12 596,557.54
2014	474,682,503	63 / 63	.125000	44,328.86	324.17	590,557.54
2013	451,286,318	56 / 56	.155000	40,300.52	274.77	699,219.14
2012	449,659,888	78 / 78	.220000	131,465.45	1,166.21	988,085.81
2011	434,510,941	01/56	.335000	114,475.12	655.83	1,454,956.19
2010	454,980,097	01 / 50	.335000	132,656.05	464.49	1,523,719.08
2008	440,463,925	02 / 67	.335000	165,583.65	595.67	1,474,958.67
2007	411,626,399	01/10	.350000	137,381.75	882.02	1,439,810.98
2006	366,374,335	01/82	.350000	186,042.05	1,273.32	1,281,037.50
2005	386,345,294	01 / 73	.460000	149,733.52	1,744.16	1,775,444.49
2004	358,713,310	01/39	.560000	196,911.56	1,173.77	2,007,620.79
2003	339,570,610	04/35	.560000	257,924.17	1,987.94	1,899,607.50
2002	304,739,010	07/35	.580000	238,424.45	1,467.17	1,766,018.98
2001	284,211,440	16/39	.600000	137,823.36	2,202.30	1,703,066.34
2000	247,644,090	15 / 40	.650000	137,047.67	2,936.99	1,606,750.40
1999	223,008,520	11 / 34	.677500	157,458.98	2,457.95	1,508,460.86
1998	206,110,430	32 / 32	.690000	111,247.62	3,564.55	1,418,597.54
1997	199,883,920	00/00	.720520	68,339.32	944.39	1,439,259.21
1996	188,360,160	00/00	.746000	99,171.01	387.62	1,404,778.92
1995	177,642,980	00/00	.761000	66,551.99	408.58	1,351,455.08
1994	174,220,060	00/00	.731000	18,255.63	634.49	1,272,906.68
1993	165,026,400	00/00	.722400	1,074.65	1,261.79	1,190,839.97
1992	155,553,340	00/00	.720000	197.21	962.10	1,119,020.99
1991	157,621,010	00/00	.679000	199.63	1,608.93	1,064,923.73
1990	155,659,125	00/00	.650000	400 65	1,547.84	1,010,235.99
1989	159,958,894	16 / 16	.650000	498.61-	952.63	1,038,281.57
1988	155,029,730	18 / 18	.700000	620.55-	306.60	1,084,280.96
1987	155,113,920	00/00	.700000	953.33-	49.21	1,084,794.90
1986	165,338,220	00/00	.700000			1,157,367.54
1985	165,469,880	00/00	.700000			1,158,289.16
1984	138,661,313	00/00	.700000			970,629.19

### TAX RATE COMPONENTS

### Notes:

\$2843.47 - REPORTED AS TAXES COLLECTED ON A PRIOR REPORT.
TRANSFERRED TO REFUND OF ADJUSTMENTS DUE TO CAD
C/R #30, 18, 6. MULTIPLE ACCOUNTS.
2020 36.07
2021 84.86
2022 2722.54

\$ 3.23 - REFUND TO BE ISSUED UPON TAXPAYER REQUEST. 0302-004-0370

Tax Exemptions:	2022	2021	2020
Homestead	.20000	.20000	.20000
Over 65	40,000	40,000	40,000
Disabled	100,000	100,000	100,000

### Last Bond Premium Paid:

Payee	Date of Check	Amount
McDonald & Wessendorff	12/12/2022	400.00
1/24/2023 - 1/24/2024		

Adjustment Summary:	2022	
10/2022	/ ROLL 002	34,690.36
11/2022	/ ROLL 003	7,077.76
12/2022	/ ROLL 004	3,305.04
1/2023	/ ROLL 005	727.61
2/2023	/ ROLL 006	2,707.42-
TOTAL		43,093.35

### HARRIS COUNTY M.U.D. #132 Homestead Payment Plans

		Tax	Last Payment	Last Payment	Balance
Account	no.	<u>Year</u>	<u>Amount</u>	<u>Date</u>	<u>Due</u>
*Total	Count 0				
(I) - BLI	Contract	(A) -	- Delinquent	Attorney	Contract

### Standard Payment Plans

		Last	Last	
	Tax	Payment	Payment	Balance
Account no.	<u>Year</u>	<u>Amount</u>	<u>Date</u>	<u>Due</u>

\*Total Count 0



# Myrtle Cruz, Inc.

 $3401\ Louisiana\ St,\ STE\ 400\ . Houston,\ Tx\ 77002-9552\ .\ (713)759-1368\ .\ fax\ 759-1264\ .\ email\ first\_last@mcruz.com$ 

### HARRIS CO. MUD # 132

Cash Report for Meeting of March 16th, 2023

### GENERAL OPERATING FUND (1620P) : CENTRAL BANK 6009166

Previous cash balance, February 16th, 2023	492,957.97
plus: 1150: water & sewer revenue. plus: 2161: customer meter deposits. plus: 4202: inspection fees. plus: 4300: reg wtr auth revenue. plus: 4330: penalties & interest-svc accts. plus: 01/31 interest. plus: 02/14 City of Houston SPA ck 21088096. plus: 02/27 HC151 share ck 1572. plus: 02/27 HC153 oct,nov,dec share ck 10802 plus: 03/16 VOID reissue cks 1107 1191 1275.	89,065.79 3,019.75 1,890.00 58,620.25 4,041.15 302.78
Total Deposits :	373,648.17
less:       02/01 dep ret.         less:       02/01 dep ret.         less:       02/28 serv chrg.	135.50 581.70 40.00
less checks completed at or after last meeting: 1394 West Harris County Regional Water Authority; 1/1-1/31 6328 reg wtr auth assessm 36,865.35 6328 reg wtr auth assessm 54,115.00	90,980.35
6328 reg wtr auth assessm 54,115.00  1396 Hudson Energy; 5 acts 12/21-1/25	11,697.28
1417 WHCRWA; 2/1-2/28 billing	83,412.15
1418 Centerpoint Energy; 5 loc 1/25-2/23	199.68
1419 Hudson Energy; 5 loc holding	0.00 1,580.73
1421 Gregg Mielke; AWBD	1,447.05
1422 Mike Whitaker; reissue cks 1107,1191,1275-3/17,6/16,9/15 6310 director fees 750.00 6514 payroll taxes 57.38-	692.62
Beginning cash balance, March 16th, 2023	675,839.08

### HARRIS CO. MUD # 132

Cash Report for Meeting of March 16th, 2023 Page: 2

less checks to be presented at this meeting:  1423 Tim Stine; 02/16,2/21 director fees	277.05
6310 AJOB mtg 02/21 150.00 6514 payroll taxes 22.95-	
1424 Don House; 02/16 director fees	138.32
1425 Gregg Mielke; 02/16 director fees	138.52
6514 payroll taxes 11.48-  1425 Gregg Mielke; 02/16 director fees	118.52
1427 Norton Rose Fulbright US LLP; 9495425659 thr 2/28	9,575.10 2,941.27
6514 withholding 20.00-  1427 Norton Rose Fulbright US LLP; 9495425659 thr 2/28	20,486.65
6235 r&m-lift station1 26,988.64 6235 r&m-lift stations 3,311.02 6235 r&m - sewer 7,317.13 6135 r&m - water 17,095.33 6135 r&m - water plant 12,059.55 6275 inspections 250.00 6342 chemicals WP 2,922.05 6324 laboratory fees 374.00	·
1431 Atascocita Joint Operations Board; Feb Sch B & C	38,685.21
1431 Atascocita Joint Operations Board; Feb Sch B & C	20,391.39
6335 repair & maint-gener 1,105.00	10,732.33
1434 Ninyo & Moore; inv 271357 Golf hole 2 culvert repl	118.75 12,360.00 15,000.00 106,956.00 8,550.00 870.00
1440 The Texas Network; 81403240 hosting/domain renewal	750.00 44.34 56.00 19.00
1444 Opendoor Lab Inc; 7819 Twelfth Fairway Ln, dep ref 2161 customer meter depos 65.00 1150 less final bill 56.00-	9.00
1445 Darrell Jamison; 19623 Sweet Forest ln, dep ref	20.66

### HARRIS CO. MUD # 132

1446 Remax Associates Northeast: 20035 Eighteenth Fairway, depref   31.60     1447 Steve Rawline; 8030 Twellfth Fairway in, dep ref   31.60     1150 less final bill   33.40     1448 Wiley Brewer; 8002 Hurst Forest dr, dep ref   0.00     1150 less final bill   56.00   9.00     1150 less final bill   56.00   9.00     1449 Gregory Jordan; 20019 Legend Oak dr, dep ref   9.00     1450 Richard/Cathie Halbrook; 20027 Legend Oak dr, dep ref   9.00     1451 Gobar LLC; 8414 Pine Shores dr, dep ref   9.00     1452 Tricon SRR 2020 2 Borrower; 8610 Trimber View dr, dep ref   40.05     1150 less final bill   9.00   9.00     1453 Susan ST Germain; 8807 in e Shores Dr, dep ref   9.00     1454 Sarah Leblanc; 18831 Atasca Oaks Dr, dep ref   9.00     1455 Judy Angel; 7718 Kings River Cir, dep ref   9.00     1456 Stallion Texas Real Estate FD; 8600 FM1960, dep ref   9.00     1261 Customer meter depos   1.000.00   1.00     1261 Customer meter depos   65.00   9.00     1263 West Harris County Regional Water Authority; billing   9.70     1457 Stallion Texas Real Estate FD; 8600 FM1960 Irrig, dep ref   1.000.00     1458 West Harris County Regional Water Authority; billing   9.73   9.70     1459 CenterPoint Energy; act @ 5 locations   1.000.00     1459 CenterPoint Energy; act @ 5 locations   1.000.00     1460 Deposition Texas Real Estate FD; 8600 FM1960 Irrig, dep ref   1.000.00     1459 CenterPoint Energy; act @ 5 locations   1.000.00     1459 CenterPoint Energy; act @ 5 locations   1.000.00     1460 Deposition Texas Real Estate FD; 8600 FM1960 Irrig, dep ref   1.000.00     1460 Deposition Texas Real Estate FD; 8600 FM1960 Irrig, dep ref   1.000.00     1459 CenterPoint Energy; act @ 5 locations   1.000.00     1459 GenterPoint Energy; act @ 5 locations   1.000.00     1460 Deposition Texas Real Estate FD; 8600 FM1960 Irrig, dep ref   1.000.00     1460 Deposition Texas Real Estate FD; 8600 FM1960 Irrig, dep ref   1.000.00     1460 Deposition Texas Real Estate FD; 8600 FM1960 Irrig, deposition   1.000.00     1460 Deposition FM1960 Irrig,	Cash Report for Meeting of March 16th, 2023 Page: 3	
1448 wiley Brewer; 8002 Hurst Forest dr, dep ref.	1447 Steve Rawline: 8030 Twelfth Fairway ln. dep ref	
1449 Gregory Jordan; 20019 Legend Oak dr, dep ref	1448 Wiley Brewer: 8002 Hurst Forest dr. dep ref	9.00
1451 Gobar LLC; 8414 Prine Shores dr, dep ref	1449 Gregory Jordan; 20019 Legend Oak dr, dep ref	
1452 Tricon SFR 2020 2 Borrower; 8610 Timber View dr, dep ref 40.05	1451 Gobar LLC; 8414 Pine Shores dr, dep ref	40.30
1453 Susan ST Germain; 8807 Pine Shores Dr, dep ref	1452 Tricon SFR 2020 2 Borrower: 8610 Timber View dr. dep ref	40.05
1454   Sarah Leblanc; 18831   Atasca Oaks Dr., dep ref	1453 Susan ST Germain; 8807 Pine Shores Dr. dep ref	9.00
1455 Judy Angel; 7718 Kings River Cir, dep ref	1454 Sarah Leblanc; 18831 Atasca Oaks Dr, dep ref	9.00
1456 Stallion Texas Real Estate FD; 8600 FM1960, dep ref.  2161 customer meter depos 1,000.00 304.80-  1457 Stallion Texas Real Estate FD; 8600 FM1960 Irrig, dep ref. 1,000.00 1458 West Harris County Regional Water Authority; billing 1459 CenterPoint Energy; act @ 5 locations 1460 Hudson Energy; 5 acts	1455 Judy Angel; 7718 Kings River Cir, dep ref	5.30
1457 Stallion Texas Real Estate FD; 8600 FM1960 Irrig, dep ref 1,000.00 1458 West Harris County Regional Water Authority; billing	1456 Stallion Texas Real Estate FD; 8600 FM1960, dep ref	695.20
TIME DEPOSIT INVESTMENTS:  Wallis State Bank; 3/8/22 due 3/8/23 @ .12%	1457 Stallion Texas Real Estate FD; 8600 FM1960 Irrig, dep ref 1458 West Harris County Regional Water Authority; billing 1459 CenterPoint Energy; act @ 5 locations	1,000.00
Wallis State Bank; 3/8/22 due 3/8/23 @ .12%	previous cash balance 492,957.97 01/31-02/28 125 receipts 373,648.17	> > 355,085.57
Logic (Texstar); xxxxxx2001	Wallis State Bank; 3/8/22 due 3/8/23 @ .12%	240.000.00
deposits 205,000.00 8,110,871.04  GENERAL OPERATING FUNDS AVAILABLE March 16th, 2023 \$8,465,956.61	Logic (Texstar); xxxxxx2001	6,927,929.89
· · · · · · · · · · · · · · · · · · ·	deposits 205,000.00	
	GENERAL OPERATING FUNDS AVAILABLE March 16th, 2023	

Operating Budget for Fiscal Year Ending 5/31/2023 Comparison as of 03/16/2023 Recap of Revenues and Expenditures

March 16, 2023 report

February 2023

	Fe	bruary 2023				9 months	
	Cur	rent Period		Annual	Fisca	l Year-to-Date	
DEVENUES			Variance	Budget	Actual	Budget	Variance
REVENUES	Actual	Budget	variance	buuget [	Actual	Dauget	Variance
Operating Revenue	572,823.37	582,300	(9,477)	4,957,300	4,110,767.45	3,896,300	214,467
Water Revenue	48,298.18	45,000	3,298	660,000	514,333.50	510,000	4,333
Sewer Revenue	40,847.96	55,000	(14,152)	660,000	481,486.72	495,000	(13,513)
Surface Water Conversion	58,620.25	63,800	(5,180)	1,051,300	976,629.68	845,800	130,830
Shared LS(#1)	61,792.83	6,500	55,293	78,000	127,791.77	58,500	69,292
Penalty & Interest	4,041.15	6,000	(1,959)	72,000	50,589.37	54,000	(3,411)
Maintenance Taxes	205,000.00	190,000	15,000	520,000	480,000.00	470,000	10,000
Strategic Partnership Rev	154,223.00	216,000	(61,777)	1,916,000	1,479,936.41	1,463,000	16,936
Miscellaneous	0.00	0	0	0	0.00	0	0
Non-Operating Revenue	2,192.78	3,000	(807)	156,000	159,791.49	87,000	72,791
Taps & Inspections	1,890.00	2,500	(610)	150,000	22,323.47	82,500	(60,177)
Interest Income	302.78	500	(197)	6,000	137,468.02	4,500	132,968
Miscellaneous	0.00	0	0	0	0.00	0	0
TOTAL REVENUES	575,016.15	585,300	(10,284)	5,113,300	4,270,558.94	3,983,300	287,259
		rent Period		Annual	Einor	al Year-to-Date	
	1		\/i				
EXPENDITURES	Actual	Budget	Variance	Budget	Actual	Budget	Variance
Operating	350,812.35	277,800	(73,012)	3,551,667	2,928,488.63	2,696,647	(231,842)
District Management	4,570.39	1,450	(3,120)	69,147	63,733.36	64,837	1,104
District Consultants	30,192.51	27,000	(3,193)	350,000	357,732.52	269,000	(88,733)
District Operations	316,049.45	249,350	(66,699)	3,132,520	2,507,022.75	2,362,810	(144,213)
Non-Operating	157,135.95	279,000	121,864	3,099,500	1,421,630.65	2,242,500	820,869
TOTAL EXPENDITURES	507,948.30	556,800	48,852	6,651,167	4,350,119.28	4,939,147	589,028
SURPLUS OR (DEFICIT)	67,067.85	28,500	38,568	(1,537,867)	(79,560.34)	(955,847)	876,287
Net Operating Income	222,011.02	304,500	(82,489)	1,405,633	1,182,278.82	1,199,653	(17,374)
Net Non-Operating Income	(154,943.17)	(276,000)	121,057	(2,943,500)	(1,261,839.16)	(2,155,500)	893,661
		0	indicates an unfa	vorable variance			
Beginning Balance	8,398,829.01				8,550,737.56		
Net Surplus or (Deficit)	67,067.85				(79,560.34)		
Deposits Received	3,019.75				28,844.75		
•					(18,831.00)		
Deposits Refunded	(2,960.00)				(40,248.36)		
Prior mo corr to wtr rev	0.00			-		•	
Ending Balance	8,465,956.61	0.00	0.00		8,465,956.61		
Cash Report Balance	8,465,956.61	0.00	0.00			-	
Customer Deposits	211,996.84					0.00	OR.
Operating Reserve	2,000,000.00					8,465,956.61	
, •						8,465,956.61	01
Capital Projects Reserve	4,000,000.00					0,400,800.01	
Debt Service Reserve	0.00						
Net Funds Available	2,253,959.77						

Operating Budget for Fiscal Year Ending 5/31/2023 Comparison as of 03/16/2023 Breakout of Expenditures

						9 months	
	Cı	rrent Period		Annual		Fiscal `	Year-to-Date
	Actual	Budget	Variance	Budget	Actual	Budget	Variance
EXPENDITURES	,,,,,,,,,,,,,,,,,,,,,,,,,,,,,,,,,,,,,,,					<u> </u>	<del></del>
DISTRICT MANAGEMENT	4,570.39	1,450.00	(3,120)	69,147	63,733.36	64,837	1,104
Director Fees	1,650.00	1,050.00	(600)	13,050	10,350.00	10,350	0
Pavroli Tax	-146.25	400.00	546	397	569.05	287	(282)
Election Expense	0.00	0.00	0	0	0.00	0	o
Travel Expenses/Registration	3,066,64	0.00	(3,067)	10,000	7,200.31	8,500	1,300
Membership Dues	0.00	0.00	ó	700	750.00	700	(50)
Insurance & Bonds	0.00	0.00	0	45,000	44,864.00	45,000	136
DISTRICT CONSULTANTS	30,192.51	27,000.00	(3,193)	350,000	357,732.52	269,000	(88,733)
Legal Fees	9,575.10	6,500.00	(3,075)	78,000	142,106.06	58,500	(83,606)
Auditing Fees	0.00	0.00	0	18,000	18,500.00	18,000	(500)
Engineering - General	6,490.19	7,000.00	510	92,000	68,973.13	71,000	2,027
Accounting Fees	2,700.00	2,000.00	(700)	24,000	21,407.50	18,000	(3,408)
Operator	11,427.22	11,500.00	73	138,000	106,745.83	103,500.00	(3,246)
Operator Fees - General	11,427.22	11,500.00	73	138,000	106,745.83	103,500	(3,246)
Operator Fees - Special	0.00	0.00	0	0	0.00	0	0
DISTRICT OPERATIONS	316,049.45	249,350.00	(66,699)	3,132,520	2,507,022.75	2,362,810	(144,213)
Repairs and Maintenance	66,771.67	85,000.00	18,228	1,020,000	677,788.12	765,000	87,212
R&M - Water Plant	12,059.55	15,000.00	2,940	180,000	110,401.18	135,000	24,599
R&M - Water Distribution	17,095.33	40,000.00	22,905	480,000	368,327.39	360,000	(8,327)
R&M - Wastewater Collection	37,616.79	25,000.00	(12,617)	300,000	199,059.55	225,000	25,940
R&M - Storm Water Collection	0.00	5,000.00	5,000	60,000	0.00	45,000	45,000
R&M - General	0.00	0.00	0	0	0.00	0	0
Atascocita Central Plant	38,685.21	38,670.00	(15)	409,040	298,312.88	293,030	(5,283)
Purchased Sewer Service "B"	20,675.91	20,676.00	0	248,111	186,083.19	186,084	1
Purchased Sewer Service "C"	18,009.30	17,994.00	(15)	215,929	163,621.53	161,946	(1,676)
Major Repairs / Adjustments	0.00	0.00	0	-55,000	-51,391.84	(55,000)	(3,608)
R&M - Shared Lift Stations **	0.00	3,100.00	3,100	37,200	12,304.21	27,900	15,596
Laboratory Fees	374.00	600.00	226	7,200	5,813.50	5,400	(414)
Chemicals	2,922.05	3,500.00	578	42,000	50,269.51	31,500	(18,770)
Permits & Assessments	0.00	0.00	0	13,400	13,727.93	13,400	(328)
WHCRWA	174,392.50	97,000.00	(77,393)	1,350,000	1,233,395.40	1,034,000	(199,395)
Utilities	11,896.96	9,700.00	(2,197)	124,400	99,673.11	95,300	(4,373)
Office Expense, Postage	9,504.53	4,500.00	(5,005)	50,500	42,311.56	38,000	(4,312)
District Communications	750.00	780.00	30	780	750.00	780	30
Drainage Channel Maint(Stuckey's) Miscellaneous	10,752.53 0.00	6,500.00 0.00	(4,253) 0	78,000 0	65,526.53 7,150.00	58,500 0	(7,027) (7,150)
NOV OPERATIVO					·	0.040.000	
NON-OPERATING  Cost of Taps and Inspections	<u>157,135.95</u> 250.00	279,000 1,500.00	121,864	<b>3,099,500</b> 58,000	<b>1,421,631</b> 9,731.01	2,242,500 33,500	1,108,253 23,769
Major Projects	142,984.75	250,000.00	107,015	2,661,000	1,096,610.29	1,911,000	1,101,773
Waterline Replacement Ph. 2	0.00	0.00	0	190,000	198,848.44	190,000	(8,848)
Waterline Replacement Ph. 3	121,956.00	250,000.00	128,044	2,050,000	270,649.35	1,300,000	1,029,351
Kings River Drainage Improvements	0.00	0.00	120,044	40,000	62,004.00	40,000	(22,004)
San. Swr. Repair (Pine Green Lane)	0.00	0.00	0	120,000	0.00	120,000	120,000
Point Hole 2 Drainage Channel Repair	118.75	0.00	(119)	85,000	101,725.05	85,000	(16,725)
Lift Station No. 1 Driveway	8,550.00	0.00	(8,550)	45,000	173,401.75	45,000	(128,402,
Lift Station Nos. 2 & 3 Rehab	0.00	0.00	0	0	103,886.87	0	(103,887)
Water Plant Rehabilitation	0.00	0.00	0	0	0.00	Ō	0
FM 1960 Utility Relocation	0.00	0.00	0	0	32,824.83	0	(32,825)
Smart Meters	12,360.00	0.00	(12,360)	131,000	153,270.00	131,000	(22,270)
Point Holes 8 and 9 Drain, Imp.	0.00	0.00	0	0	0	0	0
Engineering on Major Projects	13,901.20	27,500.00	13,599	380,500	315,289.35	298,000	(17,289)
Waterline Replacement Ph. 2	0.00	0.00	0	0	1,500.00	0	(1,500)
Waterline Replacement Ph. 3 🐔	567.89	7,500.00	6,932	77,500	17,598.55	55,000	37,401
Waterline Replacement Ph. 4	0.00	20,000.00	20,000	230,000	166,110.00	170,000	3,890
Kings River Drainage Improvements	0.00	0.00	0	11,000	22,699.59	11,000	(11,700
San, Swr. Repair (Pine Green Lane)	6,063.78	0.00	(6,064)	25,000	28,346.56	25,000	(3,347)
Point Hole 2 Drainage Channel Repair	1,192.17	0.00		17,000	39,502.85	17,000	(22,503
Lift Station No. 1 Driveway	0.00	0.00		20,000	29,917.04	20,000	(9,917
Lift Station Nos. 2 & 3 Rehab	0.00	0.00		0	0.00	0	o
Water Plant Rehabilitation	0.00	0.00		0	0.00	0	0
FM 1960 Utility Relocation	6,077.36	0.00		0	9,614.76	0	(9,615,
Legal-FM 1960 Utility Reloc	0.00	0.00	0	0	0.00	0	0
TOTAL EXPENDITURES	507,948.30	556,800.00	48,852	6,651,167	4,350,119.28	4,939,147	876,411
and the second s							

# HARRIS COUNTY M.U.D. # 132 Total Actuals for year end 5/31/2023 Recap of Revenues and Expenditures

Cash Report Balance Customer Deposits On File Operating Reserve Capital Projects Reserve Debt Service Reserve Net Funds Available	Beginning Balance SURPLUS OR (DEFICIT) Deposits Received Deposits Refunded TxDOT Reimbursement Prior mo corr to wtr rev Ending Cash Report Balance	TOTAL REVENUES TOTAL EXPENDITURES	Non-Operating Revenue Taps & Inspections Interest Income Miscellaneous	Operating Revenue Water Revenue Sewer Revenue Surface Water Conversion Shared Lift Station (#1) Penalty & Interest Maintenance Taxes Strategic Partnership Rev Miscellaneous
8,556,513 213,707 2,000,000 4,000,000 0 2,342,806	8,575,752 <b>20,975</b> 1,310 (1,275) 0 (40,248) 8,556,513	406,793 385,818	13,280 2,641 10,639 0	Actuals June 393,512 38,736 55,530 105,353 0 6,667 0 187,228
8,380,180 213,162 2,000,000 4,000,000 0 2,167,018	8,556,513 (178,821) 2,488 0 0 0 0 8,380,180	527,386 706,207	3,508 2,925 583.18 0	Actuals July 523,877 107,207 59,981 155,129 11,529 6,255 20,000 163,777
8,426,642 214,801 2,000,000 4,000,000 0 2,211,841	8,380,180 <b>43,948</b> 3,475 (961) 0 0 8,426,642	447,056 403,108	12,422 2,407 10,015 0	Actuals August 434,634 69,030 56,502 135,376 612 8,053 0 165,060
8,297,955 214,801 2,000,000 4,000,000 0 2,083,153	8,426,642 (142,405) 13,717 0 0 0 8,297,955	426,743 569,148	14,600 2,380 12,220 0	Actuals September 412,142 51,062 52,674 107,760 10,436 5,119 0 185,092
8,582,820 223,758 2,000,000 4,000,000 0 2,359,062	8,297,955 284,270 1,070 (475) 0 0 8,582,820	467,789 183,518	15,957 2,595 13,362 0	Actuals October 451,832 81,189 60,951 124,842 8,858 3,955 15,000 157,038
8,472,005 211,788 2,000,000 4,000,000 0 2,260,217	8,582,820 -98,855 865 (12,825) 0 0 8,472,005	337,028 435,883	20,236 2,307 17,930 0	Actuals November 316,792 (34,014) 52,588 115,332 32,063 4,040 0 146,782
8,492,181 212,108 2,000,000 4,000,000 0 2,280,073	8,472,005 19,036 1,475 (335) 0 0 8,492,181	624,554 605,518	26,543 2,548 23,995 0	Actuals December 598,011 82,489 51,082 95,651 0 0,8,051 40,000 320,738
8,398,829 213,138 2,000,000 4,000,000 0 2,185,692	8,492,181 (94,777) 1,425 0 0 0 8,398,829	458,195 552,972	51,051 2,630 48,421 0	Actuals January 407,144 70,336 51,330 78,566 2,502 4,400 200,000 0 0
8,465,957 211,997 2,000,000 4,000,000 0 2,253,960	8,398,829 67,068 3,020 (2,960) 0 0 8,465,957	575,016 507,948	2,193 1,890 303 0	Actuals February 572,823 48,298 40,848 58,620 61,793 4,041 205,000 154,223
8,465,957 227,085 2,000,000 4,000,000 0 2,238,872	8,465,957 0 0 0 0 0 0 0 0 0 0 0 0 0	0 0	0000	Actuals March 0 0 0 0 0 0 0 0 0 0 0 0 0 0 0 0 0 0 0
8,465,957 227,085 2,000,000 4,000,000 0 2,238,872	8,465,957 0 0 0 0 0 0 0 8,465,957	0 0	0000	Actuals April 0 0 0 0 0 0 0 0 0 0 0 0 0 0 0 0 0 0 0
8,465,957 227,085 2,000,000 4,000,000 0 2,238,872	8,465,957 0 0 0 0 0 0 0 0 0 0 0 0 0	00	0000	Forecast May 0 0 0 0 0 0 0 0 0 0 0 0 0 0 0 0 0 0 0
8,465,957 227,085 2,000,000 4,000,000 0 2,238,872	8,575,752 ( <b>79,560</b> ) 28,845 (18,831) 0 -40,248 8,465,957	4,270,559 4,350,119	159,791 22,323 137,468 1 0	Total Actuals 4,110,767 514,334 481,487 976,630 127,792 50,589 480,000 1,479,936 0

Miscellaneous*	Drainage Channel Maintenenace	District Communications	Office Expense, Postage	Utilities	WHCRWA	Permits & Assessments	Chemicals	Labolatoly I des	l aboratory Epps	Shared Lift Stations Operations	Major Repairs / Adjustments	Purchased Sewer Service "C"	Purchased Sewer Service "B"	Atascocita Central Plant	R&M - General	R&M - Storm Water Collection	R&M - Wastewater Collection	R&M - Water Distribution	R&M - Water Plant	Repairs and Maintenance	DISTRICT OPERATIONS	-	Operator Fees - Special	Operator Fees - General	Operator	Accounting Fees	Engineering Fees	Auditing Fees	Legal Fees	DISTRICT CONSULTANTS	Insurance & Bonds	Membership Dues	ravel Expenses/Registration	Election Expense	Tipation Turners	Payroll Tay	Director Fees	DISTRICT MANAGEMENT	EXPENDITURES	
0	24,174	0	5,432	10,660	129,182		3,385	5 5	489	0	0	18,287	20,676	38,962	0	0	25,008	58,263	15,176	98,448	310,731		0	13,029	13,029	2,000	7,818	0	33,759	56,607	0	c	o c	o c	د د	483	600	1,083	June	Actuals
0	10,175	0	3,859	10,584	170,267	c	15,054	01.	1 597	8.567	0	19,746	20,676	40,422	0	0	18,943	39,818	6,272	65,033	325,557		0	11,830	11,830	2,070	7,143	14,500	31,707	67,250	0	c	/60	1	) )	(104)	900	1,556	July	Actuals
0	2,300		5,191	23,051	158,601		2,502	7 7 7	779	0	0	17,680	20,676	38,356	0	0	14,856	64,457	16,231	95,543	329,381		0	12,000	12,000	2,038	8,817	0	11,344	34,198	0	c	o c	o c	<b>5</b> (	(92)	750	œ		Actuals
4,675	8,255	0	4,230	10,938	258,556		4,102	200	691	3,737	0	17,732	20,676	38,408	0	0	21,241	54,555	17,958	93,753	427,345		0	11,930	11,930	2,000	7,455	4,000	14,439	39,824	0	c	<b>,</b> c	o c	ا د	229	1,800	2,029	September	Actuals
0	c	. 0	3,880	216	i o		1 99'7	3	<b>5</b>	0	(51,392)	18,062	20,676	(12,654)	0	0	13,817	55,735	6,937	76,489	70,591		0	12,181	12,181	2,700	10,837	0	8,083	33,801	0	c	430	) ) (	) )	(104)	900	1,226	October	Actuals
0	1,615	2	3,681	11,629	149,410	0,500	7 200	7 650	374	0	0	17,894	20,676	38,570	0	0	20,843	14,508	7,608	42,959	263,175		0	11,801	11,801	2,000	7,885	0	8,215	29,901	44,864		000	200	<u>ر</u> د د	(80)	1,050	46,694	November	Actuals
2,475	875	2	4,216	20,4/8	192,988	,	ن 104	n -	1.136	0	0	18,511	20,676	39,187	0	. 0				86,799			0	11,441	11,441	3,300	7,148	0	11,374	33,263	0		o c	o c	<b>5</b>	598	750	1,348	December	Actuals
0	/,440	1	2,319	22.2	2	0,420	5,021 6,430	S :	374	0	0	17,701	20,676	38,377	0		24,566	15,291	12,136	51,992	110,962		0	11,106	11,106	2,600	5,379	0	13,610	32,695	C	/20	750	2	, o,	(215)	1,950	4,568	January	Actuals
0	10,753	75.750	9,505	1,697	1/4,393		776,7	၁ ၁ ၁	374	0	0	18,009	20,676	38,685	0	· c	37,617	17,095	12,060	66,772	316,049		0	11,427	11,427	2,700	6,490	0	9,575	30,193	C		ر مندر د	3 200 4	, o ,	(146)	1,650	4,570	February	Actuals
0	_	o c	o	o c	, c	) c	<b>&gt;</b> 0	<b>&gt;</b>	0	0	0	0	0	0	C	· c	o C	o c	o c	o =		<b>-</b>	0	0	0	0	0	0	0	0	0	s C	> <	<b>5</b> (	0	0	0	0	March	Actuals
0	<b>C</b>	o c	o c	o c	o	, (	<b>&gt;</b> c	<b>5</b>	0	0	0	0	0	0	· c	) C	o C	<b>&gt;</b> C	o c	o c	0	>	0	0	0	0	0	0	0	0	0	, (	> 0	> <	0	0	0	0	April	Actuals
0	c	> 0	s c	s c	s c	<b>.</b>	o 0	5	0	0	0	0	0	. 0		o C	o C	o C	s C	o e	0	5	0	0	0	0	0	0	0	0	c	, c	S 6	>	0	0	0	0	May	Forecast
7,150 0	00,041	65 637	42,312	39,070	00 673	1 222 205	13 728	50 270	5,814	12,304	-51,392	163,622	186,083	298,313			000,661	300,32/	10,401	6/7,788	2,507,023	3 507 033	0	106 <sub>1</sub> 746	1061746	21,408	68,973	18,500	142,106	357,733	44,004	200	750	7 200	0	569	10,350	63,733	Actuals	Total

May 18, 2022

EXPENDITURES TOTAL EXPENDITURES NON-OPERATING Cost of Taps and Inspections Major Projects ngineering on Major Projects
Waterline Replacement Ph. 2 Waterline Replacement Ph. 2
Waterline Replacement Ph. 3 Point Holes 8 and 9 Drain. Imp FM 1960 Utility Relocation Water Plant Rehabilitation Point Hole 2 Drainage Channel R San. Swr. Repair (Pine Green Lar Waterline Replacement Ph. 4 Waterline Replacement Ph. 3 FM 1960 Utility Relocation Water Plant Rehabilitation Kings River Drainage Improvemei Legal-FM 1960 Utility Reloc Kings River Drainage Improveme Smart Meters oint Hole 2 Drainage Channel R San. Swr. Repair (Pine Green Lar .ift Station Nos. 2 & 3 Rehab \_ift Station No. 1 Driveway ift Station Nos. 2 & 3 Rehab \_ift Station No. 1 Driveway Actuals 385,818 June 1,919 Actuals 706,207 297,655 311,844 103,887 193,769 July August Actuals 403,108 37,620 23,750 3,081 3,359 1,500 September Actuals 569,148 46,750 67,453 99,949 5,935 4,634 October Actuals 183,518 28,000 42,024 November Actuals 62,004 435,883 32,849 20,360 2,446 December Actuals 605,518 160,508 55,248 94,01 66,495 1,976 January 552,972 362,897 Actuals 148,693 101,606 41,702 74,415 38,183 13,500 9,162 4,037 February Actuals 142,985 507,948 157,136 121,956 13,901 12,360 March Actuals Actuals April 0000 Forecast 1,421,631 1,096,610 Actuals 4,350,119 Total 17,599 166,110 22,700 28,347 39,503 315,289 198,848 270,649 153,270 173<sub>1</sub>402 101,725 62,004 32,825 29,917 1,500

Breakout of Expenditures

HARRIS COUNTY M.U.D. # 132
Total Actuals for year end 5/31/2023

### HC MUD 132 - City of Houston SPA Revenue

2013-2014	\$1,474,848.66
2014-2015	\$1,371,303.15
2015-2016	\$1,662,643.30
2016-2017	\$1,689,937.27
2017-2018	\$1,789,328.31
2018-2019	\$1,744,214.82

2019-2020				2020-2021			
Report date	Chck date	SPA date	<u>Amount</u>	Report date	Chck date	SPA date	<u>Amount</u>
7/18/2019	6/7/19	Mar 2019	152,017.84	7/16/2020	7/10/20	Mar 2020	147,691.11
8/15/2019	7/15/19	Apr 2019	139,490.52	8/20/2020	7/10/20	Apr 2020	122,005.57
9/19/2019	8/8/19	May 2019	138,741.56	9/17/2020	8/7/20	May 2020	148,029.99
10/17/2019	9/16/19	June 2019	161,104.01	10/15/2020	9/10/20	Jun 2020	169,937.67
11/21/2019	10/10/19	July 2019	136,418.68	11/19/2020	10/14/20	Jul 2020	138,251.12
12/19/2019	11/13/19	Aug 2019	133,792.89	12/17/2020	11/6/20	Aug 2020	138,697.72
1/16/2020	12/6/19	Sep 2019	155,461.86	1/21/2021	12/7/20	Sept 2020	164,238.83
2/20/2020	1/13/20	Oct 2019	137,557.60	2/18/2021	1/8/21	Oct 2020	141,481.17
3/19/2020	2/7/20	Nov 2019	149,539.09	3/18/2021	2/5/21	Nov 2020	147,791.40
4/16/2020	3/7/20	Dec 2019	205,115.59	4/15/2021	3/5/21	Dec 2020	205,706.02
5/21/2020	4/14/20	Jan 2020	125,736.55	5/20/2021	4/8/21	Jan 2021	130,554.68
6/18/2020	5/8/20	Feb 2020	113,811.76	6/16/2021	5/7/21	Feb 2021	128,503.35
	Total		\$1,748,787.95		Total		\$1,782,888.63

2021-2022				2022-2023			
Report date	Chck date	SPA date	<u>Amount</u>	Report date	Chck date	SPA date	<u>Amount</u>
7/15/2021	6/8/21	Mar 2021	211,645.44	7/21/2022	6/21/22	Mar 2022	187,227.61
8/19/2021	7/12/21	Apr 2021	149,631.07	8/18/2022	7/25/22	Apr 2022	163,776.77
9/16/2021	8/9/21	May 2021	165,594.24	9/15/2022	8/16/22	May 2022	165,059.90
10/21/2021	9/9/21	Jun 2021	192,436.73	10/20/2022	9/20/22	Jun 2022	185,091.56
11/18/2021	10/11/21	Jul 2021	158,767.15	11/17/2022	10/17/22	Jul 2022	157,038.12
12/16/2021	11/3/21	Aug 2021	154,121.05	12/15/2022	11/21/22	Aug 2022	146,781.64
1/20/2022	12/9/21	Sept 2021	185,353.35	1/19/2023	12/21/22	Sep 2022	174,062.53
2/17/2022	1/7/22	Oct 2021	146,207.46	1/19/2023	1/13/23	Oct 2022	146,675.28
3/17/2022	2/9/22	Nov 2021	169,434.08	3/16/2023	2/14/23	Nov 2022	154,223.00
3/17/2022	3/8/22	Dec 2021	223,561.46				
4/21/2022	4/7/22	Jan 2022	136,107.46				
6/16/2022	5/27/22	Feb 2022	140,032.35				
	Total		\$2,032,891.84		Total		\$1,479,936.41

Total Collected \$16,776,780.34



Water District Bookkeeping

3/16/2023

Billing FEBRUARY 2023

### HARRIS COUNTY MUNICIPAL UTILITY DISTRICT # 132

### PRORATA SHARE OF COSTS FOR 8411 FM 1960 E LIFT STATION #1

Billing for invoices p	aid through cash reports for:	HC #132	HC #151	HC #153	Total	[
FEBRUARY 2023						
End of Fiscal Year 5	5/31/23	2,058	380	1,292	3,729	Connections
		55.18%	10.18%	34.64%	100.00%	
	<u>UTILITIES</u>					CK#
12/21-1/25/23	Hudson Energy @8411 FM1960E	1,505.72	277.79	945.24	2,728.74	1396
	Hudson Energy @8411 FM1960E	0.00	0.00	0.00	0.00	
1/25-2/23/23	CenterPoint @8411 FM1960E 6989363-4	27.60	5.09	17.33	50.02	1418
	CenterPoint @8411 FM1960E 6989363-4	0.00	0.00	0.00	0.00	
	OPERATIONS					
FEB	Repairs and Maintenance LS1/ST	14,892.33	2,747.44	9,348.86	26,988.64	1430
	Repairs and Maintenance LS1/ST	0.00	0.00	0.00	0.00	
FEB	Mowing LS1 Stuckeys inv	115.88	21.38	72.74	210.00	1433
	LIFT STATION 1 SITE IMPR PROJECT					
	Ninyo & Moore	0.00	0.00	0.00	0.00	
PayEst4	C3 Constructors	4,717.89	870.39	2,961.72	8,550.00	1438
	BGE Inc - Engineering	0.00	0.00	0.00	0.00	
		0.00	0.00	0.00	0.00	
	CURRENT BALANCE DUE	21,259.42	3,922.09	13,345.89	38,527.40	-
	PRIOR BALANCE DUE		0.00	0.00		-
	TOTAL BALANCE DUE		3,922.09	13,345.89		

Please make your check payable to: Harris County MUD #132 c/o Myrtle Cruz, Inc 3401 Louisiana Street Ste 400 Houston, TX 77002-9552

If you have any questions, please don't hesitate to call or email: Karrie Kay, bookkeeper for the district 713-759-1368 x125 karrie kay@mcruz.com

HC MUD 132 TexStar Logic Rate Sheet

LOGIC.ORG							
Report date	Rate	Net.Asset.Value.	<u>Interest</u>	<u>Deposits</u>	<u>Withdrawals</u>	Account Balance	<u>Market Balance</u>
2016 AVG/Total	0.6951	1.000280	\$0.00	\$2,157,027.62	-\$377,981.89	\$1,779,045.73	\$1,779,492.27
2017 AVG/Total	1.1643	1.020593	\$0.00	\$1,544,156.21	\$0.00	\$3,323,201.94	\$3,908,750.12
2018 AVG/Total	2.0575	1.275583	\$0.00	\$2,303,394.52	\$0.00	\$5,626,596.46	\$7,314,575.40
2019 AVG/Total	2.3387	1.150061	\$0.00	\$1,149,687.06	\$1,546,381.64	\$8,322,665.16	\$8,323,214.46
2020 AVG/Total	0.7475	1.000779	\$0.00	\$569,625.62	-\$2,524,678.87	\$6,367,611.91	\$6,369,719.59
2021 AVG/Total	0.0570	1.000075	\$0.00	\$3,883.21	-\$1,260,000.00	\$5,111,495.12	\$5,111,878.48
Current Year							
1/31/2022	0.0875	0.999688	\$341.14	\$460,720.00	\$0.00	\$5,572,556.26	\$5,570,817.62
2/28/2022	0.1080	0.999131	\$406.84	\$190,000.00	-\$225,000.00	\$5,537,963.10	\$5,533,150.61
3/31/2022	0.2493	0.999587	\$469.84	\$25,000.00	\$0.00	\$5,563,432.94	\$5,561,135.24
4/30/2022	0.4195	0.999481	\$1,183.01	\$10,000.00	\$0.00	\$5,574,615.95	\$5,571,722.72
5/31/2022	0.8113	0.999515	\$1,920.16	\$0.00	\$0.00	\$5,576,536.11	\$5,573,831.49
6/30/2022	1.1797	0.999335	\$9,253.35	\$242,653.94	\$0.00	\$5,828,443.40	\$5,824,567.49
7/31/2022	1.6538	0.999566	\$0.00	\$20,000.00	\$0.00	\$5,848,443.40	\$5,845,905.18
8/31/2022	2.1619	0.999736	\$8,094.63	\$250,606.96	\$0.00	\$6,107,144.99	\$6,105,532.70
9/30/2022	2.4756	0.999660	\$10,842.47	\$0.00	\$0.00	\$6,117,987.46	\$6,115,907.34
10/31/2022	3.1167	0.999686	\$12,448.75	\$15,000.00	\$0.00	\$6,145,436.21	\$6,143,506.54
11/20/2022	3.9291	1.000007	\$16,227.56	\$0.00	\$0.00	\$6,161,663.77	\$6,161,706.90
12/31/2022	4.3336	0.999948	\$19,884.89	\$293,363.71	\$0.00	\$6,474,912.37	\$6,474,575.67
1/31/2023	4.5538	1.000115	\$48,017.52	\$200,000.00	\$0.00	\$6,722,929.89	\$6,723,703.03
2/28/2023	4.7387	1.000222	\$0.00	\$205,000.00	\$0.00	\$6,927,929.89	\$6,929,467.89

# INVESTMENT REPORT, AUTHORIZATION AND REVIEW

Signatures.  Investment Officer  Myrile Cruz, Inc. Virvest.xis version 2.4  Mary Jarmon - Recent PFIA Training Date: 10/20/21	Review.  This report and the District's Investment Policy are submitted to the Board for its review and to make any changes thereto as determined by the Board to be necessary and prudent for the management of District funds.	in the District's Investment Policy and the Public Funds Investment Act	Compliance Statement. The investments (reported on above) for the Period are in compliance with the investment strategy expressed	total investments 4.4711% 7,908,871.04	2.9076% 1,185,941.15	OA Independent Bank 4.25% 240,	OA Lone Star Capital Bank 4.55% 240,	OA Wallis State Bank 0.12% 240,	Bank of Brenham 2.50%	OA Veritex Bank 3.10% 240,	fund Value	Certificates of Deposits Purchase		4.7387% 6,722,929.89	OP Logic (TexStar) 4.7387% 6,722,929.89	Investment Pools Rate Book	Report for Harris County MUD #132  AAAm
PFIA Trai	ct's Investn the Board	nt Policy an	d on above	871.04	941.15	240,000.00	240,000.00	240,600.63	225,340.52	240,000.00	ē			929.89	929.89	Beginning k	for the re
ining Date:	nent Policy a	d the Public	) for the Pe	365	365	365	365	365	365	365	Days	Term in			1.00012	k N.A.V. Ma	porting per
(please sign & date)	are submitted to the sary and prudent fo	: Funds Investment	riod are in complian	7,917,310.09	1,193,607.06	240,726.58	241,077.04	240,861.67	227,578.49	243,363.29	for Period	Begin Value		6,723,703.03	6,723,703.03	Period Market	Prepared for the reporting period ("Period") from
x Bl	Board for its review a r the management of I	Act.	ce with the investment	2,650.37	2,650.37	785.05	840.28	22.15	432.16	570.74	this period	Interest accrued		0.00	0.00	Gain (Loss) to Market Value	_
Bookkeeper (Myrtle Cruz, Ific.) Karrie Kay	nd to make any chang District funds.		t strategy expressed	205,000.00	0.00	0.00	0.00	0.00	0.00	0.00	(Withdrawals)	Deposits or		205,000.00	205,000.00	(Withdrawals)	2/1/2023
Stuz, Mc.)	es			8,124,187.32	1,196,257.43	241,511.62	241,917.32	240,883.81	228,010.65	243,934.03	for Period	Ending Value	•	6,927,929.89	6,927,929.89	Book	to
				wam:		1/6/2023	12/27/2022	3/8/2022	9/9/2022	8/20/2022	Purchase	Date of			1.000222	N.A.V.	2/28/2023
		-12	2-	30	198	1/6/2024	12/27/2023	3/8/2023	9/9/2023	8/20/2023	Maturity	Date of		6,929,467.89	6,929,467.89	Market	





Harris County MUD 132
Operations Report for the month of
February
3/16/2023

Allen Jenkins Senior Account Manager

alla Jahis

### **Executive Summary**

### **Previous Meeting Action Item Status**

Item	Location	Description	Status

### **Current Items Requiring Board Approval**

Request	Location	Description	Est. Cost

### **Compliance Summary**

- Water Distribution -- Monthly Bacteriological Samples were taken throughout the district. All came back compliant (no coliform found; no E. coli found).
- Current Annual Avg. CL2 Res. = 2.30 Mg/l
- Wastewater Collection compliant

### **Operations Summary:**

- Potable Water Production
- Total water Billed for the month 19,438,000
- Total water Pumped for the month 19,872,000
- Accountability 102.6%
- Eye on Water users = 351 / 18% 29 users signed up in February and 4 in March.
- Potable Water Distribution
- Replaced the transformer at WP # 2
- Repaired 2 water leaks in the district
- Repaired the starter on the Generator at WP # 1

- Sanitary Sewer Collection
- Investigated 4 sewer stoppages in the district
- Ordered degreaser to put throughout the district
- Repaired a manhole at 6931 FM 1960
- Repaired LP # 2 at LS # 1
- Performed six-month check valve PM at LS # 2
- Builder Services / Inspection
- Customer Care
- Delinquent letters mailed 131 on 2/6
- Delinquent Tags Hung 37 on 2/21
- Disconnects for non-Payment 13 on 2/27
- There are no accounts for Consideration to write offs this month.
- There are 17 accounts for Consideration to send to Collections this month Totaling \$4,595.68

OPERATIONS REPORT H.C.M.U.D. NO. 132 FOR THE MONTH OF February 2023



BASIC OPERATIONS	OPERATIONS EXPENSES:			February 2023	8 MONTHS YTD
POSTAGE, MAILING, COPIES, ETC.   9,264.15   30,631.53     WATER TAPS NO. 0 RESIDENTIAL, 0 COMMERCIAL   0.00   1,575.00     SEWER TAPS NO. 0 RESIDENTIAL, 0 COMMERCIAL   0.00   50.00     WATER PLANT MAINTENANCE   15,081.60   146,063.10     WATER LINE MAINTENANCE   17,469.33   358,088.57     SEWER LINE MAINTENANCE/DRAINAGE DITCH   7,467.13   57,730.32     TEMPORARY METER   0.00   0.00     BUILDER LOT INSPECTION   0.00   0.00     LIFT STATION MAINTENANCE   30,299.67   109,662.46     ADMINISTRATIVE   163.83   2,902.66     CREDIT MEMO   0.00   0.00     TOTAL AMOUNT INVOICED   \$90,968.21   \$798,794.14      MAINTENANCE COSTS FOR LIFT STATION NUMBER 1   \$26,988.64   \$92,050.73      BUILDER DAMAGES   CURRENT   30-60 DAYS   60-90 DAYS   OVER 90 DY     A-1 NDT OILFIELD SERVICES   \$0.00   \$0.00   \$4,139.37     AAMERICAN UTILITY COMPANY   \$0.00   \$0.00   \$3,593.23     JOSLIN CONSTRUCTION   \$0.00   \$0.00   \$1,452.32     OSCAR GUZMAN   \$0.00   \$0.00   \$1,793.02     STORM-TEK   \$0.00   \$0.00   \$1,793.02     TETRA TECH   \$0.00   \$0.00   \$1,793.02     TOTAL MOUNTER TO WATER CONNECTIONS RESIDENTIAL   \$0.00   \$2,000.00     TOTAL MOUNTER TO WATER CONNECTIONS COMMERCIAL   \$0.00   \$2,000.00     TOTAL MOUNTER TO WATER CONNECTIONS COMMERCIAL   \$0.00   \$2,000.00     TOTAL MOUNTER TO WATER CONNECTIONS COMMERCIAL   \$0.00   \$1,670.00     TOTAL MOUNTER TO WATER CONNECT	BASIC OPERATIONS				\$92,090,50
WATER TAPS NO. 0 RESIDENTIAL, 0 COMMERCIAL	POSTAGE, MAILING, COPIES, ETC.				
SEWER TAPS NO. 0 RESIDENTIAL, 0 COMMERCIAL   0.00   50.00   WATER PLANT MAINTENANCE   15,081.60   146,063.10   WATER PLANT MAINTENANCE   17,489.33   358,088.57   SEWER LINE MAINTENANCE/DRAINAGE DITCH   7,467.13   57,730.32   TEMPORARY METER   0.00   0.	· · · · · · · · · · · · · · · · · · ·		COMMERCIAL	•	· · · · · · · · · · · · · · · · · · ·
WATER LINE MAINTENANCE   17,469.33   358,088.57   SEWER LINE MAINTENANCE/DRAINAGE DITCH   7,467.13   57,730.32   TEMPORARY METER   0.00   0.	SEWER TAPS NO.				
SEWER LINE MAINTENANCE/DRAINAGE DITCH   7,467.13   57,730.32   TEMPORARY METER   0.00   0.0	WATER PLANT MAINTENANCE	,		15,081.60	
TEMPORARY METER	WATER LINE MAINTENANCE			17,469.33	358,088.57
BUILDER LOT INSPECTION	SEWER LINE MAINTENANCE/DRAIN	NAGE DITCH		7,467.13	57,730.32
LIFT STATION MAINTENANCE 30,299.67 109,662.46 ADMINISTRATIVE 163.83 2,902.66 (CREDIT MEMO 0.00 0.00 0.00 0.00 0.00 0.00 0.00 0.	TEMPORARY METER			0.00	0.00
ADMINISTRATIVE	BUILDER LOT INSPECTION			0.00	0.00
TOTAL AMOUNT INVOICED   \$90,968.21   \$798,794.14	LIFT STATION MAINTENANCE			30,299.67	109,662.46
MAINTENANCE COSTS FOR LIFT STATION NUMBER 1	ADMINISTRATIVE			163.83	2,902.66
MAINTENANCE COSTS FOR LIFT STATION NUMBER 1	CREDIT MEMO			0.00	0.00
MAINTENANCE COSTS FOR LIFT STATION NUMBER 1					
BUILDER DAMAGES	TOTAL AMOUNT INVOICED			\$90,968.21	\$798,794.14
BUILDER DAMAGES					
A-1 NDT OILFIELD SERVICES \$0.00 \$0.00 \$0.00 \$4,139.37   AMERICAN UTILITY COMPANY \$0.00 \$0.00 \$0.00 \$3,593.23   JOSLIN CONSTRUCTION \$0.00 \$0.00 \$0.00 \$1,452.32   OSCAR GUZMAN \$0.00 \$0.00 \$0.00 \$1,452.32   OSCAR GUZMAN \$0.00 \$0.00 \$0.00 \$1,6677.51   TACHUS \$1,577.41 \$0.00 \$0.00 \$0.00 \$10.00 \$13,28   TETRA TECH \$0.00 \$0.00 \$0.00 \$0.00 \$20,236.06     **TAP ACTIVITES**  WATER TAP FEES 0 RESIDENTIAL, 0 COMMERCIAL \$0.00 \$3,000.00   SEWER TAP FEES 0 RESIDENTIAL, 0 COMMERCIAL \$0.00 \$3,000.00   OTHER FEES/TEMP MTR 0 RESIDENTIAL, 0 COMMERCIAL \$0.00 \$3,000.00   ASSESSMENT FEES/BUILDER DEPOSIT \$0.00 \$1,670.00   ASSESSMENT FEES/BUILDER DEPOSIT \$0.00 \$2,000.00   ENDING NUMBER OF WATER CONNECTIONS RESIDENTIAL \$1744   ENDING NUMBER OF WATER CONNECTIONS COMMERCIAL \$0.00 \$1,607.00   ASSESSMENT RESIDENTIAL \$0.00 \$1,607.00   ASSESSMENT SEES/BUILDER DEPOSIT \$0.00 \$2,000.00   ENDING NUMBER OF WATER CONNECTIONS COMMERCIAL \$0.00 \$1,607.00   ASSESSMENT RESIDENTIAL \$1.00   ENDING NUMBER OF SEWER CONNECTIONS COMMERCIAL \$0.00 \$1,607.00   ASSESSMENT RESIDENTIAL \$1.00   ENDING NUMBER OF SEWER CONNECTIONS COMMERCIAL \$0.00 \$1,607.00   ASSESSMENT RESIDENTIAL \$1.00   ASSESSMENT RESIDENTIAL \$1.0	MAINTENANCE COSTS FOR LIFT S	TATION NUMBER	1	\$26,988.64	\$92,050.73
AMERICAN UTILITY COMPANY \$0.00 \$0.00 \$0.00 \$3,593.23 JOSLIN CONSTRUCTION \$0.00 \$0.00 \$0.00 \$1,452.32 OSCAR GUZMAN \$0.00 \$0.00 \$0.00 \$1,793.02 STORM-TEK \$0.00 \$0.00 \$0.00 \$16,677.51 TACHUS \$1,577.41 \$0.00 \$0.00 \$103.28 TETRA TECH \$0.00 \$0.00 \$0.00 \$20,236.06 \$103.28 TETRA TECH \$0.00 \$0.00 \$0.00 \$0.00 \$0.00 \$103.28 TETRA TECH \$0.00 \$0.00 \$0.00 \$0.00 \$0.00 \$0.00 \$0.00 \$0.00 \$0.00 \$103.28 TETRA TECH \$0.00 \$0.	BUILDER DAMAGES	CURRENT	30-60 DAYS	60-90 DAYS	OVER 90 DY
AMERICAN UTILITY COMPANY \$0.00 \$0.00 \$0.00 \$3,593.23 JOSLIN CONSTRUCTION \$0.00 \$0.00 \$0.00 \$1,452.32 OSCAR GUZMAN \$0.00 \$0.00 \$0.00 \$1,793.02 STORM-TEK \$0.00 \$0.00 \$0.00 \$16,677.51 TACHUS \$1,577.41 \$0.00 \$0.00 \$103.28 TETRA TECH \$0.00 \$0.00 \$0.00 \$20,236.06 \$103.28 TETRA TECH \$0.00 \$0.00 \$0.00 \$0.00 \$0.00 \$103.28 TETRA TECH \$0.00 \$0.00 \$0.00 \$0.00 \$0.00 \$0.00 \$0.00 \$0.00 \$0.00 \$103.28 TETRA TECH \$0.00 \$0.					
JOSLIN CONSTRUCTION				•	
OSCAR GUZMAN \$0.00 \$0.00 \$0.00 \$1,793.02 STORM-TEK \$0.00 \$0.00 \$0.00 \$16,677.51 TACHUS \$1,577.41 \$0.00 \$0.00 \$103.28 TETRA TECH \$0.00 \$0.00 \$0.00 \$103.28 TETRA TECH \$0.00 \$0.00 \$0.00 \$20,236.06 \$103.28 TETRA TECH \$0.00 \$0.00 \$0.00 \$20,236.06 \$103.28 TETRA TECH \$0.00 \$0.00 \$0.00 \$0.00 \$20,236.06 \$103.28 TETRA TECH \$0.00 \$0.00 \$0.00 \$103.28 TETRA TECH \$103.28 TETRA TETRA TETRA TECH \$103.28 TETRA TET		•		•	
STORM-TEK		7	•	\$0.00	
TACHUS \$1,577.41 \$0.00 \$0.00 \$103.28 TETRA TECH \$0.00 \$0.00 \$103.28 TETRA TECH \$0.00 \$0.00 \$103.00 \$20,236.06 \$103.28 \$103.28 \$103.28 \$103.28 \$103.28 \$103.28 \$103.28 \$103.29		•		· ·	
TETRA TECH         \$0.00         \$0.00         \$0.00         \$20,236.06           TAP ACTIVITES           WATER TAP FEES         0 RESIDENTIAL, 0 COMMERCIAL         \$0.00         \$3,000.00           SEWER TAP FEES         0 RESIDENTIAL, 0 COMMERCIAL         0.00         \$300.00           OTHER FEES/TEMP MTR         0 RESIDENTIAL, 0 COMMERCIAL         0.00         \$1,670.00           ASSESSMENT FEES/BUILDER DEPOSIT         0.00         \$2,000.00           ENDING NUMBER OF WATER CONNECTIONS RESIDENTIAL         1744           ENDING NUMBER OF WATER CONNECTIONS COMMERCIAL         208           ENDING NUMBER OF SEWER CONNECTIONS         1860           WATER BILL RECEIVABLES           30 DAY         \$56,198.94           60 DAY         \$56,198.94           2,577.93		•		*	
TAP ACTIVITES           WATER TAP FEES         0 RESIDENTIAL, 0 COMMERCIAL         \$0.00         \$3,000.00           SEWER TAP FEES         0 RESIDENTIAL, 0 COMMERCIAL         0.00         \$300.00           OTHER FEES/TEMP MTR         0 RESIDENTIAL, 0 COMMERCIAL         0.00         \$1,670.00           ASSESSMENT FEES/BUILDER DEPOSIT         0.00         \$2,000.00           ENDING NUMBER OF WATER CONNECTIONS RESIDENTIAL         1744           ENDING NUMBER OF WATER CONNECTIONS COMMERCIAL         208           ENDING NUMBER OF SEWER CONNECTIONS         1860           WATER BILL RECEIVABLES           30 DAY         \$56,198.94           60 DAY         \$56,779.93				•	· · · · · · · · · · · · · · · · · · ·
WATER TAP FEES         0 RESIDENTIAL, 0 COMMERCIAL         \$0.00         \$3,000.00           SEWER TAP FEES         0 RESIDENTIAL, 0 COMMERCIAL         0.00         \$300.00           OTHER FEES/TEMP MTR         0 RESIDENTIAL, 0 COMMERCIAL         0.00         \$1,670.00           ASSESSMENT FEES/BUILDER DEPOSIT         0.00         \$2,000.00           ENDING NUMBER OF WATER CONNECTIONS RESIDENTIAL         1744           ENDING NUMBER OF WATER CONNECTIONS COMMERCIAL         208           ENDING NUMBER OF SEWER CONNECTIONS         1860           WATER BILL RECEIVABLES           30 DAY         \$56,198.94           60 DAY         \$56,779.93	TETRA TECH	\$0.00	\$0.00	\$0.00	\$20,236.06
WATER TAP FEES         0 RESIDENTIAL, 0 COMMERCIAL         \$0.00         \$3,000.00           SEWER TAP FEES         0 RESIDENTIAL, 0 COMMERCIAL         0.00         \$300.00           OTHER FEES/TEMP MTR         0 RESIDENTIAL, 0 COMMERCIAL         0.00         \$1,670.00           ASSESSMENT FEES/BUILDER DEPOSIT         0.00         \$2,000.00           ENDING NUMBER OF WATER CONNECTIONS RESIDENTIAL         1744           ENDING NUMBER OF WATER CONNECTIONS COMMERCIAL         208           ENDING NUMBER OF SEWER CONNECTIONS         1860           WATER BILL RECEIVABLES           30 DAY         \$56,198.94           60 DAY         \$56,779.93					
WATER TAP FEES         0 RESIDENTIAL, 0 COMMERCIAL         \$0.00         \$3,000.00           SEWER TAP FEES         0 RESIDENTIAL, 0 COMMERCIAL         0.00         \$300.00           OTHER FEES/TEMP MTR         0 RESIDENTIAL, 0 COMMERCIAL         0.00         \$1,670.00           ASSESSMENT FEES/BUILDER DEPOSIT         0.00         \$2,000.00           ENDING NUMBER OF WATER CONNECTIONS RESIDENTIAL         1744           ENDING NUMBER OF WATER CONNECTIONS COMMERCIAL         208           ENDING NUMBER OF SEWER CONNECTIONS         1860           WATER BILL RECEIVABLES           30 DAY         \$56,198.94           60 DAY         \$56,779.93	TAP ACTIVITES				
SEWER TAP FEES       0 RESIDENTIAL, 0 COMMERCIAL       0.00       \$300.00         OTHER FEES/TEMP MTR       0 RESIDENTIAL, 0 COMMERCIAL       0.00       \$1,670.00         ASSESSMENT FEES/BUILDER DEPOSIT       0.00       \$2,000.00         ENDING NUMBER OF WATER CONNECTIONS RESIDENTIAL       1744         ENDING NUMBER OF WATER CONNECTIONS COMMERCIAL       208         ENDING NUMBER OF SEWER CONNECTIONS       1860    WATER BILL RECEIVABLES         30 DAY       \$56,198.94         60 DAY       \$56,198.94		0 RESIDENTIAL 0	COMMERCIAL	\$0.00	\$3,000,00
OTHER FEES/TEMP MTR 0 RESIDENTIAL, 0 COMMERCIAL 0.00 \$1,670.00 ASSESSMENT FEES/BUILDER DEPOSIT 0.00 \$2,000.00 ENDING NUMBER OF WATER CONNECTIONS RESIDENTIAL 1744 ENDING NUMBER OF WATER CONNECTIONS COMMERCIAL 208 ENDING NUMBER OF SEWER CONNECTIONS 1860  WATER BILL RECEIVABLES  30 DAY 60 DAY 556,198.94 2,577.93					
ASSESSMENT FEES/BUILDER DEPOSIT 0.00 \$2,000.00 ENDING NUMBER OF WATER CONNECTIONS RESIDENTIAL 1744 ENDING NUMBER OF WATER CONNECTIONS COMMERCIAL 208 ENDING NUMBER OF SEWER CONNECTIONS 1860  WATER BILL RECEIVABLES  30 DAY \$56,198.94 60 DAY \$2,577.93		·			•
ENDING NUMBER OF WATER CONNECTIONS RESIDENTIAL ENDING NUMBER OF WATER CONNECTIONS COMMERCIAL ENDING NUMBER OF SEWER CONNECTIONS  WATER BILL RECEIVABLES  30 DAY 60 DAY 2,577.93			OOMMEN CONTE		
ENDING NUMBER OF WATER CONNECTIONS COMMERCIAL ENDING NUMBER OF SEWER CONNECTIONS  WATER BILL RECEIVABLES  30 DAY 60 DAY 2,577.93			ENTIAL	0.00	· · ·
WATER BILL RECEIVABLES  30 DAY 60 DAY 556,198.94 2,577.93					
30 DAY \$56,198.94 60 DAY 2,577.93					
30 DAY \$56,198.94 60 DAY 2,577.93	WATER BILL RECEIVABLES				
60 DAY 2,577.93					\$56,198.94
90 DAY 10,367.32					•
	90 DAY				10,367.32

### **WATER PLANT OPERATIONS:**

	BEGINNING	ENDING	GALLONS	GALLONS
TOTAL WATER PUMPED	1/28/2023	2/24/2023	19,872,000	268,560,000
AMOUNT FLUSHED & WATER BREA	KS & 151 Interconr	nect	960,500	11,325,750
AMOUNT BILLED			19,438,000	243,312,000
ESTIMATED INTERCONNECTION US	SAGE THIS PERIO	D FROM 152	0	0
PERCENT BILLED VS. PUMPED (INC	CLUDES INTERCO	NN)	102.65%	94.82%
GALLONS COMMERCIAL, APARTME	NTS, IRRIGATION		10,882,000	88,561,000
GALLONS RESIDENTAIL			8,556,000	159,987,000

### HARRIS COUNTY MUNICIPAL UTILITY DISTRICT NO. 132 MAJOR MAINTENANCE SUMMARY February 2023



### **LIFT STATION MAINTENANCE**

1. Repaired lift pump 2 at Lift Station 1 on February 21, 2023.

Cost: \$23,884.30

2. Performed six-month check valve preventative maintenance at Lift Station 2 on February 16, 2023.

Cost: \$1,542.70



### **SEWER LINE MAINTENANCE**

1. Ordered degreaser for the sewer mains on February 17, 2023.

Cost: \$1,397.55

2. Jet the sanitary sewer main at 19619 Pinehurst Trail on December 28, 2022 to remove blockage.

Cost: \$2,044.91

3. Jet the sanitary sewer main at 7948 FM 1960 East on January 16, 2023 to remove blockage.

Cost: \$1,750.67

4. Repaired the manhole, cleaned and reset the manhole ring at 6931 FM 1960 East on February 2, 2023.

Cost: \$1,541.12

5. Jet the sanitary sewer main at 20350 Allegro Shores on January 27, 2023 to remove blockage.

Cost: \$2,302.85

6. Jet the sanitary sewer main at 8019 FM 1960 on January 19, 2023 to remove blockage.

Cost: \$2,062.50

### WATER LINE MAINTENANCE

1. Exposed, removed and replaced the leaking service line at 7810 Seventeenth Green on February 8, 2023. Backfilled and leaned the area.

Cost: \$2,824.72

2. Repaired the fire hydrant at 21010 Kings River Point on February 15, 2023 and placed back in service.

Cost: \$2,524.63



### WATER PLANT MAINTENANCE

1. Purchased and replaced the transformer at Water Plant 2 and restored power to the booster pump room on January 4, 2023.

Cost: \$4,244.09

2. Repaired the starter on the generator at Water Plant 1 on February 17, 2023, tested and placed back in service.

Cost: \$1,563.40



### **ADMINISTRATIVE MAINTENANCE**

1. There are no major maintenance items to report this month.



**TX DOT Repairs** 

### HARRIS COUNTY MUNICIPAL UTILITY DISTRICT NO. 132 HISTORICAL MAJOR MAINTENANCE SUMMARY Feb-23

	WATER PLANT #1	
REPAIR DATE	DESCRIPTION	COST
Jan-15 INSTALLE	D SECURITY SYSTEM	\$1,680.12
Feb-15 REPAIR L	EAK ON PO4 PUMP D BP3 OVERLOAD RELAY	\$685.36 \$740.74
	D MERCOID SWITCH	\$975.87
Jul-15 REPLACE	D AIR LINE	\$600.49
Jun-15 INSTALLE	D WELL LOANER MOTOR	\$1,320.23
Nov-15 REPAIRE	D WELL 1 AND CLEANED HPT	\$53,468.64 \$1,007.26
Feb-16 INSTALLE	D WIRELESS PHONE SERVICE	\$741.03
Feb-16 WIRED IN	BOOSTER PUMP 1	\$549.83
Jun-16 INSTALLE	D ALTITUDE GAUGE D 12" CHECK VALVE	\$591.72 \$3.424.14
Aug-16 INSTALL	AUTO DIALER LOANER	\$3,424.14
Sep-16 CLEAN G	ST 1	\$15,892.56
Sep-16 REPAIRE	D ATS	\$4,949.32
Nov-16 ANNUAL Jan-17 REPAIRE	WELL TEST D ALITO DIALER	\$550.00 \$1,615.3
Jan-17 REPLACE	D SOIL AND SEED	\$1,354.62
Feb-17 REMOVE	D MANWAY	\$546.88
Mar-17 CLEANED	THE GST AND HPT D BLEACH TANK DISPLAY	\$2,254.55
Apr-17 REPAIRE	D BLEACH TANK DISPLAY TED AIR COMPRESSOR TO HPT	\$727.59 \$1.504.71
Sep-17 REMOVE	D MANWAY	\$559.50
Oct-17 REPAIRE	D BLEACH LINE	\$667.10
Aug-17 CLEANED	THE GST	\$4,770.49
Oct-17 REINSTA Sep-17 CLEANED	LED MANWAY	\$769.9° \$6,234.49
	D BP CONTACTS & WP2	\$6,923.54
Nov-17 REMOVE	D MANWAY	\$671.69
Oct-17 CLEANED	THE GST	\$1,782.73
Sep-17 REPLACE Dec-17 REMOVE		\$42,445.70 \$559.80
Dec-17 CLEANED	GST 1, HPT 1 AND 3	\$3,054.39
Feb-18 CLEANED	WELL CONTACT	\$908.26
Apr-18 REPAIRE	D HOA BP3	\$624.88
Apr-18 REINSTA	LED MANWAY D GASKET, REINSTALLED MANWAY	\$873.74 \$1,357.94
Apr-18 REPLACE		\$1,357.94
May-18 REINSTA	LED MANWAY	\$891.83
May-18 REPLACE	D MANWAY GASKET	\$858.36
	D MANWAY GST 2	\$836.65
Jun-18 CLEANED Jun-18 REINSTA		\$5,101.70 \$582.67
Aug-18 REPLACE	D AIR CONDITIONER	\$1,117.29
Aug-18 REPLACE	D AIR COMPRESSOR BELT	\$2,257.20
Aug-18 REPLACE	D BP2 PACKING D LEAKING AIR RELEASE VALVE	\$647.68 \$613.61
Dec-18 REPLACE		\$613.6° \$10.621.00
	D AIR RELEASE VALVE	\$579.31
Jan-19 REPAIRE		\$29,801.20
May-19 REPLACE		\$877.35
	D BLEACH PUMP D AC PRESSURE SWITCH	\$2,400.00 \$1,031.91
	D BACKUP BLEACH PUMP	\$2,400.00
Aug-19 REPLACE	D SOIL FROM BLEACH LEAK	\$2,453.95
Oct-19 ADJUST	VC BELT	\$732.37
Oct-19 CALIBRA' Oct-19 REPLACE		\$2,878.74 \$1,274.35
Oct-19 WELL TE	STING	\$1,210.00
Mar-20 REPLACE	D GENERATOR BATTERIES	\$1,147.0
May-20 REPLACE	D BP4MOTOR	\$17,385.50
May-20 REPAIRE	D GENERATOR EXHAUST SED BLEACH PUMP ROLLER	\$3,755.30 \$1,949.24
May-20 SEALED	VELL BASE	\$617.1
Jun-20 REPAIRE	D BULK HEAD	\$508.83
Oct-20 BYPASSED	CONTROLS AND ADJUSTED SOFT START	\$1,923.82
	ANSCAPE/SPRINKLER D HPT 3 PROBE ENCLOSURE	\$2,725.80 \$1,263.71
Sen-21 REPLACE	D A/C PRESSURE SWITCH	\$1,014.2
Oct-21 REPLACE	D WELL TIMER	\$1,652.09
Oct-21 REPLACE	D HPT1 AIR LINE	\$1,344.57
Fig. 00 BIOTALL	D JACKET HEATER TEMP AIR LINE TO HPT2	\$1,918.11 \$1,004.11
May-22 WELL TE	TEMP AIR LINE TO HP12 STING RE WASH AND CLEAN ID PHASE MONITOR	\$1,430.00
May-22 PRESSUI	RE WASH AND CLEAN	\$3,244.13 \$1,218.28
Aug-22 REPLACE	D RI FACH TANK METER	\$1,218.20
Sep-22 REPAIRE	D BLEACH TANK METER D THE GATE D THE A/C SOLENOID VALVE	\$3,003.00
Sep-22 REPLACE Oct-22 WELL TE	D THE A/C SOLENOID VALVE	\$1,693.16
Aug-22 REPLACE	D AIR LINES	\$660.00 \$3.410.00
Dec-22 REPAIRE	D EJECTION PUMP LEAK	\$1,198.02
Feb-23 REPLACE	D GENERATOR STARTER	\$1,563,40
TOTAL		\$295,369.60

March   Marc		WATER PLANT #2	
Jah-15 RIFFLED SEURIFESISTEM	REPAIR		
Jun-15 REPLACED HIP PRESSURE SWITCH  ### SEPLACED HIP PRESSURE SWITCH  ### SEPLACED HIP PRESSURE SWITCH  ### SEPLACED HIP SWITCH  ### SEPLACED HIP SWITCH  ### SEPLACED HIP SWITCH  ### SEPLACED WILL MOTOR  ### SEPLACED BOSTER FUND SERGARER  ### SEPLACED WILL MOTOR  ### SEPLACED WILL WOTOR  ### SE	DATE	DESCRIPTION	COST
Jun-15 REPLACED HIP PRESSURE SWITCH  ### SEPLACED HIP PRESSURE SWITCH  ### SEPLACED HIP PRESSURE SWITCH  ### SEPLACED HIP SWITCH  ### SEPLACED HIP SWITCH  ### SEPLACED HIP SWITCH  ### SEPLACED WILL MOTOR  ### SEPLACED BOSTER FUND SERGARER  ### SEPLACED WILL MOTOR  ### SEPLACED WILL WOTOR  ### SE	Jan-15 INSTA	ULED SECURITY SYSTEM	\$1,321.6
April 5 RIGHTEND WILL PHASE CONNECTIONS  506.  April 5 RESET OF TAMT  April 5 REPARCED WILL MOTION 2 REPARCE  April 5 REPARCED WILL MOTION  52.02  April 5 REPARCED WILL MOTION  52.02  April 5 REPARCED WILL MOTION  53.03  53.04  53.04  53.05  53.0	Jan-15 REPL	ACED HPT PRESSURE SWITCH	\$716.8
Ju-15 RESETS DOT START  3) 287  JU-15 REPLACED BOOSTER PLAMP 2 BREAKER  30.77  30.70  SUP-15 REPLACED BOOSTER PLAMP 2 BREAKER  30.77  SUP-15 REPLACED BOOSTER PLAMP 3 BREAKER  30.77  SUP-15 REPLACED BOWLIN WITH  30.70  SUP-16 REPLACED BOWLIN WITH  30.70  SUP-16 REPLACED BOWLIN WITH  30.70  SUP-16 REPLACED BY MOTOR 3  SUP-17 REPLACED BY MOTOR 3  SUP-18 REPLACED BOWLIN WITH PLAMP 3  SUP-18 REPLACED BY MOTOR 3  SUP-18 REPLACED SUP-18 REPLACED SITE GLASS NAD SUPPORTS  SUP-18 REPLACED BY MOTOR 3  SUP-18 REPLACED SITE GLASS NAD SUPPORTS  SUP-18 REPLACED SITE GLASS NAD SUPPO	Feb-15 REPL	ACE VENT SCREEN ON GST 2	\$523.33
Jun-15 REPLACED BOOSTER PUMP 2 BREAKER  58.27.02  On-15 REPLACED WILL MOTTOR  58.22.02  On-15 REPLACED WILL MOTTOR  58.22.02  On-15 REPLACED WILL MOTTOR  58.22.02  On-15 REPLACED BOOSTER PUMP MOTOR 1  58.25.02  58.25			
Ag-15 REPLACED WILL MOTOR  \$22,000  \$25			
\$3-9-15 REMOVED MANNAY \$5.33 \$6-15 REMOVED MANNAY \$5.35 Feb-16 REPARED 800 PUEL INFERE \$5.35 Feb-36 REPARED 800 PUEL INFER			\$32,302.6
0-415 CLEANED HPT 60-41 REPARKED CONTROL TRANSFER SHIPM MOTOR 1 50-50 REPARKED CONTROL TRANSFER SHIPM MOTOR 1 50-50 REPARKED CONTROL TRANSFER SHIPM MOTOR 3 50-50 REPARKED CONTROL TRANSFER SHIPM MOTOR 3 50-50 REPARKED BY MOTOR	Sep-15 REMO	OVED MANWAY	\$538.6
Feb-18 REPARCE DROSTER PLUMP MOTOR 1  \$1,199  NOV-18 REPARCED GORREADOR TRANSFER RWITON 1  \$1,000  NOV-18 RANALE GORREADOR TRANSFER RWITON 1  \$1,000  NOV-18 RANALE GORSTER PLUMP MOTOR 3  \$1,000  NOV-18 RANALE GORSTER PLUMP MOTOR 3  \$1,000  SOUTH TRANSFER RANALE STATE ST	Oct-15 REPA	IRED WELL METER	\$4,364.8
No-15 REPLACED GENERATOR TRANSFER SWITCH APPHIR REPLACED OWTEROUR DUDGES 51.0000 51.0000 51.0000 51.0000 51.0000 51.0000 51.0000 51.0000 51.0000 51.0			
April 6 REPLACED OVERLOND BLOCK  31,309  April 6 REPLACED OVERLOND BLOCK  31,000  April 6 REPLACED BY MOTOR 3  52,000  Berl 6 REPLACED BY MOTOR 3  53,600  Berl 7 REPLACED BY MOTOR 1  53,600  Berl 7 REPLACED BY MOTOR 1  53,600  Berl 7 REPLACED BY MOTOR 1  53,000  Berl 7 REPLACED BY MOTOR 1  53,000  Berl 7 REPLACED BY MOTOR 1  53,000  Berl 7 REPLACED BY MOTOR 1  54,000  Berl 7 REPLACED BY MOTOR 1  54,000  Berl 7 REPLACED BOOTS 1  54,000  Berl 8 REPLACED BOOTS 1  55,000  Berl 8 REPLACED BOOTS 1  55,000  Berl 8 REPLACED BY MOTOR 1  56,000  Berl 9 REPLACED BY MOTOR 1  56,000  Berl 9 REPLACED BERL 9 REPLACED BY MOTOR 1  56,000  Berl 9 REPLACED BERL 9 REPLACED BY MOTOR 1  56,000  Berl 9 REPLACED BERL 9 REPLACED BY MOTOR 1  56,000  Berl 9 REPLACED BERL 9 REPLACED BY MOTOR 1  56,000  Berl 9 REPLACED BERL 9 REPLACED BY MOTOR 1  56,000  Berl 9 REPLACED BERL 9 REPLACED BY MOTOR 1  56,000  Berl 9 REPLACED BERL 9 REPLACED BY MOTOR 1  56,000  Berl 9 REPLACED BERL 9 REPLACED BY MOTOR 1  56,000  Berl 9 REPLACED BERL 9 REPLACED BY MOTOR 1  56,000  Berl 9 REPLACED BERL 9 REPLACED BY MOTOR 1  56,000  Berl 9 REPLACED BERL 9 REPLACED BY MOTOR 1  56,000  Berl 9 REPLACED BERL 9 REPLACED BY MOTOR 1  56,000  Berl 9 REPLACED BERL 9 REPLACED BY MOTOR 1  56,000  Berl 9 REPLACED BERL 9 REPLACED BY MOTOR 1  56,000  Berl 9 REPLACED BERL 9 REPLAC			
No-16 NANIAL WELL-TEST			\$1,039.5
Dec-16 DEWRED AND WIRED BY MOTOR 3  15.496  15	Nov-16 ANNL	IAL WELL TEST	\$550.0
Dec-16 REPARCED BY MOTOR 3			\$517.2
De-18 REPLACED HIPT PROBES  3867  3819  38			
Jan-17 PULLED BRY MOTOR   \$1,196   Sel-17 REINSTALLED BR MOTOR   \$1,000     Sel-17 REINSTALLED BR MOTOR   \$3,001     May-17 WINSTEGATED GENERATOR TRANSFER   \$3,001     May-17 WINSTEGATED GENERATOR TRANSFER   \$3,001     Sel-17 WINSTEGATED GENERATOR TRANSFER   \$3,001     Sel-17 WINSTEGATED MORNAY   \$4,000     Sel-18 WINSTALLED LONAR BREAKER   \$1,100     Sel-18 WINSTALLED LONAR BREAKER   \$1,000     Sel-18 WINSTALLED BOSCHER PUMP 3 STATER   \$4,200     Aug-18 REPLACED LEVEL TRANSDUCER   \$3,000     Sel-18 WINSTALLED LEVEL TRANSDUCER   \$3,000     Aug-18 REPLACED LEVEL TRANSDUCER   \$3,100     Aug-18	Dec-16 REPA	ACED HPT DPORES	\$5,696.2 \$967.5
Figh-17 RENSTALLED B MOTOR 1  SSS131  Sep-17 RENSTALLED MOTOR 1  Sep-17 RENSTALLED MOTOR 1  Sep-17 RENSTALLED MOTOR 1  SSS-17 WORTH MOTOR 1  SEP-17 RENSTALLED MOTOR 1  SSS-17 WORTH MOTOR 1  SSS-17 W			
May-17 ONESTIGATED GENERATOR TRANSFER   S559	Feb-17 REINS	STALLED BP MOTOR 1	\$3,631.5
Sep-17 RENSTALLED MANWAY  Sep-	May-17 INVES	STIGATED GENERATOR TRANSFER	\$559.1
No-17 CLEANED MO RENSTALL IMMUNYO ST 2   \$1,00	Aug-17 CHEC	KED IN WATER PLANT 1 AND 2	\$509.7
Sep-17 VACTORED AND CLEARED SST			
Feb-18 REFLACE CHIMICAL ROUN ET EMP WIRNING 577.  Feb-18 REFLACE CHIMICAL ROUN RECAVER 5716  April 18 REFLACE CHIMICAL ROUN RECAVER 5716  April 18 REFLACED CONTROL TRANSFORMER 512.  April 18 REFLACED CONTROL TRANSFORMER 51.  April 18 REFLACED STIC GATE VALVE 51.  SEP-18 REFLACED VELL MOTOR CONTROLS 51.  SEP-18 REFLACED VELL MOTOR CONTROLS 51.  SEP-18 REFLACED VELL MOTOR CONTROLS 51.  APRIL SEP-18 SET STIC CONTROLS 51.  SEP-18 REFLACED VELL MOTOR CONTROLS 51.  SEP-18 SET STIC STIC SEP-18 VALVE 51.  SEP-18 SET STIC SEP-18 VALVE 51.  SEP-18 SET STIC SEP-18 VALVE 51.  SEP-18 SET STIC SEP-18 VALVE 51.  SEP-18 REFLACED VELL MOTOR CONTROLS 51.  SEP-18 SEP-18 CELL DENGE SEP-18 VALVE 51.  SEP-18 SEP-18 SET SEP-18 VALVE 51.  SEP-18 SEP-18 SET SEP-18 VALVE 51.  SEP-18 SEP-1	Nov-17 CLEA	OBED AND CLEANED COT	\$1,103.2
Feb-18 REPLACE CHEMOLI ROOM BREAKER 5716  April 8 RIFFALED LOANER BREAKER 5716  April 8 RIFFALED LOANER BREAKER 572  April 8 RIFFALED LOANER BREAKER 572  April 8 RIFFALED BOSTER PURPL 572  April 8 RIFFALED BOSTER PURPL 573  573  574  April 8 REPLACED BOSTER PURPL 573  575  575  576  577  577  577  577			\$5,995.0
April 8 REFACED LONER REFACE  3.744  April 8 REFACED BUT ON SEQUENT UPORT FOLE  \$256  May-18 REFACED BUT ON SEQUENT UPORT FOLE  \$266  May-18 REFACED SITE CLASS AND SUPPORTS  \$276  \$280-18 REFACED SITE CLASS AND SUPPORTS  \$276			\$716.3
May-18 PENACED BOSTER PURP 3 STARTER   \$4.722	Apr-18 INSTA	LLED LOANER BREAKER	\$1,742.5
May-18 REPLACED BIOSTER PLUMP 3 STANTER   \$1.22			\$846.7
Aug-18 REPLACED SITE CLASS AND SUPPORTS   5736   \$5.022   \$5.022   \$5.022   \$6.022			\$4,790.7
Sep-18 REPLACED BY MOTOR I S5292  Sep-18 REPLACED BY MOTOR I S5292  De-18 REPLACED LEVEL TRANSDUCES 33,746  De-18 REPLACED LEVEL TRANSDUCES 31,746  De-18 REPLACED LEVEL TRANSDUCES 31,746  De-18 REPLACED LEVEL TRANSDUCES 31,746  JULY SEP-18 REPLACED LEVEL TRANSDUCES 31,746  JULY SEP-18 REPLACED WILL MOTOR CONTACTS 31,726  De-18 REPLACED WILL MOTOR CONTACTS 31,727  S529  Ma-19 REPLACED WILL MOTOR CONTACTS 31,727  S529  Ma-19 REPLACED MR RELEASE VALVE 32,707  Ma-19 REPLACED REPLACED PRIME 31,101  JULY SEP-18 REPLACED BEACH PRIME 32,100  JULY SEP-18 REPLACED BEACH PRIME THE SEP-18 REPLACED S	May-18 REPL	ACED BOOSTER PUMP 3 STARTER	
Sop-18 REPARE BY	Aug-18 REPL	ACED BD MOTOR 1	
No-H REPLACED 12" GATE VALVE 33.746  JOHN BREFLACED LEVEL TRANSDUCER 31.146  JOHN BRESTLACE INVELTOR 31.146  JOHN BREACED BEEACH FUND 31.146  JOHN BREACED BEEACH FUND 32.146  JOHN BREACED BEEACH FUND 32.146  JOHN BREACED BEEACH FUND 32.146  JOHN BREACED BEACH FUND 33.146  JOHN BREACED BEACH FUND 34.146  JOHN BREACED			
Jam-19 RENSTALLED MANIVAY   \$1,005	Nov-18 REPL	ACED 12" GATE VALVE	\$3,749.1
Feb-19 SEPLACED WILL MOTOR CONTACTS  \$162 Feb-19 REPLACED WILL MOTOR CONTACTS \$1,637 Feb-19 REPLACED WILL MOTOR CONTACTS \$1,637 Feb-19 REPLACED WILL MOTOR	Dec-18 INSTA	LLED LEVEL TRANSDUCER	\$1,146.4
Feb-19 REPLACED WELL MOTOR CONTACTS  \$1,327 Feb-19 RIPLACHOS ON RELEASE VALVE \$2,400 Main-19 CLEANED CAR RELEASE VALVE \$2,400 Main-19 CLEANED CART \$2,400 Main-19 CLEANED CART \$3,510 May-19 REPLACED TIMER \$3,100 May-19 REPLACED TIMER \$3,100 May-19 REPLACED TIMER \$3,100 May-19 REPLACED LEANED BLEACH PIE \$4,100 May-19 REPLACED LEATED SECURITY \$4,100 May-19 REPLACED CAN TOWN THE CALLED \$4,100 May-19 REPLACED CAN THE CALLED \$4,100 May-19 REPLACED CAN THE MAY THE MAY \$4,100 May-19 REPLACED LEATED SECURITY \$4,100 May-19 REPLACED LEATED SECURITY \$4,100 May-19 REPLACED CAN THE MAY THE MAY THE M			\$1,063.4
Fab-19 PURCHASED AR RELEASE VALVE   \$2,90			
Mar-19 REPARCED IST 2 MANUAY			\$1,637.4
Ma-19 GLEANED GST 2  4,500 May-19 GLEANED GST 2  4,500 May-19 GLEANED GREATER WAVE  5051 May-19 GLEANED GLEANED GLEANED GLEANED  507 May-19 GLEANED GL	Mor 10 PENIS	HASED AIR RELEASE VALVE	\$2,490.4 \$859.6
April 9 CLEANED MR RELASE VALVE			\$4,950.0
July 19 REPLACED BLEACH PUMP   \$2,00			\$951.3
Jun-19 REPLACED LEARING BLEACH PIPE	May-19 REPL	ACED TIMER	\$1,015.8
Jul-19 NRTALLED BACKUP BERCHY PUMP	Jun-19 REPL	ACED BLEACH PUMP	\$2,400.0
Jul-19 NRTALLED BACKUP DEBCHY PUMP	Jun-19 REPL	ACED LEAKING BLEACH PIPE	\$617.1
Jun-19 ADJUSTED MILTRONICS   51,122   Jun-19 REPARE DIGHTS/SECURITY   \$540   Jun-20 REPARED LIGHTS/SECURITY   \$540   Jun-20 REPARED LIGHTS/SECURITY   \$540   Jun-20 REPARED LIGHTS/SECURITY   \$540   Jun-20 REPARED LIGHTS/SECURITY   \$540   Jun-20 REPARED LIGHTS   \$1,560   Jun-20 REPARED GENERATOR BATTERES   \$1,576   Jun-20 REPARED GENERATOR BATTERES   \$560   Jun-20 REPARED GENERATOR BATTERES   \$1,576   Jun-20 REPARED GENERATOR BATTERES   JUN-20 REPARED GENERATOR BA	Jul-19 INSTA	LLED BACKUP BLEACH PUMP	\$2,400.0
No-19 REPARC ID REPARC AND RELEASE VALVE   S44.			
Jan-30 REPARCE LIGHTS/SECURITY \$40 Jan-30 REPARCE LIGHTS/SECURITY \$40 Jan-30 REPARCE DI REACH PUMP TUBE \$73 Jan-30 REPARCE DI REPARCE DI REPARCE DI REPARCE SI SEGUI GAUGE \$3,56 Jan-30 REPARCE DE GENERATOR BATTERES \$60 Jan-30 REPARCE DE GENERATOR BATTERES \$60 Jan-20 REPARCE DE GENERATOR BATTERES \$60 Jan-21 REPARCE DE GENERATOR BATTERES \$60 Jan-21 REPARCE DE GENERATOR BATTERES \$60 Jan-22 REPARCE DE GENERATOR BATTERES \$60 Jan-22 REPARCE DE GATE VALVE BOLTS BE2 \$2,566 Jan-22 REPARCE DE GATE VALVE BOLTS BE2 \$3,459 Jan-22 REPARCE DE GOSTER FAIRE 2 \$3,490 Jan-22 REPARCE DE GOSTER FAIRE 2 \$4,500 Jan-22 REPARCE DE GENERATOR \$5,500 Jan-23 REPARCE DE POR JAN-32 REPARCE DE POR JAN-34 REPARCE DE POR JAN-	Nov-19 REPA	IR AIR RELEASE VALVE	\$543.1
Marco REPLACED BLEACH PUNP TUBE   \$973	Jan-20 REPA	IRED LIGHTS/SECURITY	\$840.0
Mar-20 INSTALL SURGE PROTECTION   \$2.98			\$3,462.1
Mar-20 REPARCIÓN   51.70   Mar-20 REPARCIÓN	Mar-20 REPL	ACED BLEACH PUMP TUBE	
Mar-20 REPLACED GST LEVEL CALUEE   \$3,056	Mar-20 INST/	ILL SURGE PROTECTION	
Apr-20 REPLACED GENERATOR BATTERIES   \$989			
Apr-20 REPLACED LED LIGHTS 51,426  Apr-21 RISTALL DOUBLING PLOCKING 51,126  Apr-21 RISTALL DOUBLING REPLACED PLOCKING 51,126  Apr-21 RISTALL DOUBLING REPLACED APPLICATION 51,126  Apr-21 REPLACED GATE VALVE BOLTS BP2  \$2,006  Apr-21 REPLACED ARE CALORITORNER 51,006  Apr-21 REPLACED ARE CALORITORNER 51,006  Apr-22 REPLACED DOUBLING PLAND 2  \$3,141  Apr-22 REPLACED DOUBLING PLAND 2  \$4,007  \$4,007  \$4,007  \$4,007  \$4,007  \$5,007			\$698.3
Feb-21 INSTALL SOLATION VALVE HPT 51,182 Apr-21 INSTALL DARNAI LINEREPARK PROKING 51,383 May-21 PRESSLIRE WASHED HPT 2 51,365 May-21 PRESSLIRE WASHED HPT 2 51,365 Sep-21 PULLED BP2 51,465 Sep-21 PULLED BP2 51,465 May-22 REPLACED BOOSTER PLMP 2 51,419 May-23 REPLACED BOOSTER PLMP 3 51,519 SEP-24 RE	Apr-20 REPL	ACED LED LIGHTS	\$1,452.9
May-21 PRESSURE WASHED HPT 2   \$1,565	Feb-21 INST/	ALL ISOLATION VALVE HPT	\$1,182.5
Sep-21 REPLACED GATE VALVE BOLTS BP2			
Aug-21 REPLACED AIR CONDITIONER         \$1,656           Sep-21 PULLED BDR22         \$1,444           Apr-22 REPLACED BORDER         \$34,199           May-22 REPLACED AIR RELEASE VALVE         \$6,523           Aug-22 REPLACED AIR RELEASE VALVE         \$6,523           Col-22 REPLACED BOOSTER PUMP 2 MOTOR         \$1,568           Oct-22 WELL TESTING         \$600           Dan-23 REPLACED POO 4 PUMP         \$1,818	May-21 PRES	SURE WASHED HPT 2	
Sep-21 PULLED BP2	Sep-21 REPL	ACED GATE VALVE BOLTS BP2	
Apr-22 REPLACED BOOSTER PLMP 2 \$34.199 Msy-22 REPLACED AIR RELIASE VALVE \$6.552 Aug-22 REPLACED AIR RELIASE VALVE CHECK ST.			
May-22 REPLACED AIR RELEASE VALVE         \$6,532           Aug-22 REPLARED GENERATOR         \$2,701           Oct-22 REPLACED BOOSTER PUMP 2 MOTOR         \$1,588           Oct-22 WELL TESTING         \$860           Jan-23 REPLACED PO4 PUMP         \$1,819			\$34,199.0
Aug-22 REPAIRED GENERATOR         \$2,701           Oct-22 REPLACED BOOSTER PUMP 2 MOTOR         \$1,588           Oct-22 WELL TESTING         \$860           Jan-23 REPLACED PO4 PUMP         \$1,819	May-22 REPL	ACED AIR RELEASE VALVE	\$6,532.0
Oct-22 WELL TESTING \$660.  Jan-23 REPLACED PO4 PUMP \$1,819.	Aug-22 REPA	IRED GENERATOR	\$2,701.6
Jan-23 REPLACED PO4 PUMP \$1,819.			\$1,568.9
			\$4,244.0
TOTAL \$221,422			\$221,422.9

REPAIR	LIFT STATION #1	
DATE	DESCRIPTION	COST
Jan-15	INSTALLED SECURITY SYSTEM	\$1,288.0
Jan-15	REPLACED GENERATOR BATTERIES	\$667.0 \$610.5
Jan-15 Mar-15	RESET GENERATOR ANNUCIATOR RESET LIFT PUMP 3	\$610.5 \$1,482.4
Jan-16	MONITORED LIFT STATION	\$3.005.9
Feb-16	FABRICATED PANEL	\$830.6
	INSTALLED BATTERY CHARGER	\$555.1
Apr-16	DERAGGED LIFT PUMPS REPLACED NATURAL GAS LINE	\$2,080.8 \$1,130.4
Jun-16	MODIFIED CHECK VALVE	\$756.5
Jun-16	REINSTALLED LP3	\$1,629.1
Jul-16	CLEANED LIFT STATION CLEANED LP 1	\$28,429.5 \$1,402.6
Aug-16	CLEANED BOTH LPS	\$2,012.4
Jun-16	PURCHASE LIFT PUMPS	\$85,987.5
Aug-16	PULL AND CLEAN LIFT PUMPS	\$1,903.7 \$1,280.7
Aug-16 Sep-16	INSTALL LP 3 REPLACED BREAKERS AND OVERLOADS	\$1,280.7 \$6,292.4
Sep-16	PULL AND CLEAN LP 1 AND 2	\$0,292.4
Aug-17	CLEANED LIFT STATION AFTER HURRICANE	\$9,682.8
Aug-17	REPLACED RELAYS	\$601.4
Sep-17	REPLACED VENT REPLACED GENERATOR BATTERIES	\$2,133.5 \$1.091.7
	PULLED AND CLEANED LIFT PUMPS	\$1,112.3
Jun-18	PULLED AND CLEANED LIFT PUMPS	\$847.7
Jul-18	PULLED AND CLEANED LIFT PUMPS	\$955.0
Sen-18	REAPRIED GUIDE RAILS PULL LP2	\$1,067.0 \$1,102.0
Oct-18	REPLACE DAMPENER	\$916.2
Oct-18	CLEANED LIFT STATION	\$5,459.6
	REPLACED SURGE PROTECTION INSTALLED CONTROL PANEL EXHAUST FAN	\$1,088.4 \$2,303.9
Nov-18	REPAIRED RAILS	\$2,661.1
Nov-18	INSTALLED SOFT START	\$2,792.4 \$17,500.5
	REPAIRED LIFT PUMP 2	\$17,500.5
	WIRED IN AND TESTED LP2 PULLED LP 1	\$566.8 \$989.5
	PULLED LP 1 PURCHASED GUIDE RAIL BRACKET	\$989.5 \$825.0
Apr-19	REPAIRED LP 1	\$18,168.4
Apr-18	REPAIRED MIXER PUMPS	\$1,531.6
	PULL LP 3 CLEANED LIFT STATION DUE TO GREASE	\$516.4 \$25.808.1
lun-19	REPLACED GENERATOR BATTERIES	\$643.6
Aug-19	REPLACED LP3 CONTACTS	\$1,722.8
Oct-19	PULL LP 2	\$1,053.7
Oct-19	WIRE IN AND TEST LP2 PICK UP/DELIVER MIXERS	\$1,071.0 \$536.0
	REPAIRED LP2 CHECK VALVE	\$536.U \$2,761.3
Dec-19	ADDITIONAL LS CLEANING	\$6,068.0
Feb-20	REPAIRED GUIDE RAIL	\$5,824.5
Mar-20	REPLACE AUTO DIALER KEYPAD PURCHASED/INSTALLED MIXERS	\$1,622.7 \$22,241.9
Apr-20	CLEANED LIFT PLIMPS	\$22,241.9
Apr-20	REPAIRED 2" AIR RELEASE VALVE	\$509.1
May-20	DEWIRED LP 1	\$1,186.2
May-20	PULL AND CLEAN LP 1 AND 2 INSTALL SPARE LP	\$1,182.9 \$1,075.1
Jun-20	CLEANED CHECK VALVE 1	\$1,279.0
Aug-20	REPAIRED LP 1	\$24,109.3
Aug-20	INSTALLED RENTAL GENERATOR	\$10,441.8
Sep-20	REPLACED FLOATS REPLACED MISSING GENERATOR CABLES	\$1,184.2 \$1,703.3
Nov-20	PULLED AND DELIVERED MIXERS TO SHOP	\$1 587 5
Dec-20	PULLED AND DELIVERED MIXERS TO SHOP CLEANED LS	\$8,764.3
	GENERATOR RENTAL	\$9,026.5
Jan-21	CLEANED LS SET UP/TAKE DOWN GENERATOR	\$10,369.0 \$1,386.5
Apr-21	GENERATOR RENTAL	\$15,552.9
Mar-21	CLEANED LS	\$17,577.9
May-21	CLEANED LS ANNUAL ELECTRICAL PM	\$9,294.9 \$1,059.4
	ANNUAL ELECTRICAL PM GENERATOR RENTAL	\$1,059.4 \$8.023.4
Jun-21	GENERATOR RENTAL	\$4,011.7
Mar-21	GENERATOR RENTAL	\$8,023,4
Jul-21	INSTALLED NEW VFD LP 3	\$5,473.6
Jul-21	DEWIRE AND PULL LP3 CLEANED LS	\$1,014.0 \$9,270.7
Aug-21	GENERATOR RENTAL	\$8,023,4
Aug-21	CLEANED AND REPAIRED GUIDE RAILS	\$2,750.0
Sep-21	GENERATOR RENTAL	\$4,217.9
Sep-21	CLEANED LP1 CHECK VALVE REPLACED LIGHT BULBS	\$1,457.5 \$1,770.1
Sep-21	CLEANED LS	\$6,050.8
Oct-21	REPLACED CHECK VALVE 1	\$5,678.5
Nov-21	CLEANED LS	\$1,632.9
Oct-21	GENERATOR RENTAL CHECK ATS AND WIRE UP GENERATOR	\$4,217.9 \$1.619.5
Nov-21	CHECK ATS AND WIRE UP GENERATOR GENERATOR RENTAL	\$1,619.5 \$2,367.1
Nov-21	CLEANED CHECK VALVE 1	\$1,055.4
Nov-21	REBUILT GENERATOR	\$33,643,7
Oct-21	GENERATOR RENTAL	\$4,011.70 \$1,264.40
Mar-22 Mar-22	REPAIRED AUTO DIALER PURCHASED TRACK MATS	\$1,264.4 \$6,628.6
Apr-22	CLEANED LIFT STATION	\$17,282.9
Jul-22	PULL AND CLEANED LP2	\$2,899.3
Jun-22	CLEANED LIFT STATION	\$8,849.3
Nov-22	PULLED AND CLEAN LIFT PUMP 2 PULL AND CLEAN TRANSDUCER	\$3,802.4 \$1,403.1
Dec-22	REPLACE GENERATOR BATTERIES	\$1,099.1
	REPAIRED LP2	\$23,884.3
Feb-23		

	LIFT STATION #2	
REPAIR		
DATE	DESCRIPTION	COST
Apr-16 DERA	GGED PUMPS	\$1,392.9
Mar-17 INST/	LLED NEW CABLE HOLDERS	\$1,073.9
May-17 CLEA	NED LIFT STATION	\$859.6
Jul-17 NO PI	OWER/TRANSFER SWITCH GLITCH	\$1,463.0
Oct-17 CLEA	NED ATS AFTER HURRICANE	\$582.8
Apr-18 PULL	ED LP3	\$715.18
Jun-18 REPL	ACED LP3	\$12,164.00
Jun-18 CLEA	NED LIFT STATION	\$2,246.2
Sep-18 REPL	ACED GENERATOR	\$37,950.0
	ACED LP2 IMPELLER	\$3,968.13
	ACED LP1 IMPELLER	\$3,982.48
Jan-19 REPL	ACED LP 1 HANDLE	\$715.74
May-19 CLEA	NED LIFT STATION	\$2,020.8
Dec-19 PULL	AND CLEAN LP1	\$563.9
Dec-19 UPDA	TE DIALER	\$537.7
Oct-20 CLEA	NED LIFT STATION	\$1,573.3
Feb-22 REPL	ACED FLOAT	\$1,375.2
Mar-22 INVES	TIGATE CONTROLLER	\$1,666.3
Mar-22 REPL	ACED FLOATS	\$2,129.4
May-22 CLEA	NED LIFT STATION	\$1,377.42
Mar-22 REPL	ACED HYDRO RANGER	\$3,583.7
TOTA	L	\$81,942.3

REPAIR	LIFT STATION #3	
DATE	DESCRIPTION	COST
	INSTALLED SECURITY SYSTEM	\$1,311.01
	REPLACED CONTACTS ATS REPAIRED LP1	\$649.23 \$5,357.68
Mar-16	REPAIRED GATE	\$534.60
Oct-16	CLEANED LS CLEANED LIFT STATION	\$875.36 \$803.15
	PULLED AND INSPECT LP3	\$550.6
	PULLED AND CLEANED LP3	\$680.3
	REPLACED POWER SUPPLY REPLACED MERCOID SWITCH	\$1,224.5i \$569.3
Sep-17	BYPASSED PUMP SET POINTS	\$709.5
	REPLACED AUTO DIALER REPLACED ATS	\$2,277.9 \$5,081.6
Apr-18	DEWIRED LP2 SET UP BYPASS	\$656.5
May-18	RETURNED RENTAL BYPASS PUMP VACTORED LIFT STATION	\$811.00 \$1.932.74
	REPLACED GENERATOR	\$37,950.0
Jan-19	REPLACED FLOODED EQUIPMENT	\$8,500.00
	REPLACED AIR CELL CLEANED LIFT STATION	\$733.86 \$1,428.43
	REPLACED AIR CELL	\$1,659.37
	CLEANED LIFT STATION CLEANED LIFT STATION	\$1,220.64 \$1,205.54
1401 21	OLD WED EN 1 O TATION	ψ1, <b>2</b> 00.0
	TOTAL	\$76,723.08

WATER LINE REPAIRS REPAIR		Jan-19 20323 ALLEGRO SHORES - C Jan-19 8954 SHIREVIEW - C	\$1,426.55 \$3,133,26
DATE ADDRESS  Jan-15 8627 PINES PLACE - C	COST \$4,328.75	Jan-19 20526 PERRYOAK - C Jan-19 20014 EITHGEENTH FAIRWAY - C Jan-19 20515 RIVERSIDE PINES - C	\$4,308.30 \$4,679.65 \$2,197.77
Jan-15 8627 PINES PLACE - C Jan-15 ATASCOCITA TRACE/ATASCOCITA RD Feb-15 W LAKE HOUSTON-FM 1960 Feb-15 20350 ALLEGRO SHORES - I	\$1,863.59 \$1,736.47 \$1,148.67	Feb-19 8523 ATSCOCITA LAKE - I Feb-19 6909 ATASCOCITA RD - I Mar-10 8510 DINES DI ACE - C	\$2,681.76 \$4,981.66 \$2,932.66
PRED-19 ZUSSO MELEGRIC SPICKES - I Mar-15 8338 ATASCOCITA LAKE WAY - C Mar-15 8406 ATASCOCITA LAKE WAY - C Jun-15 21222 ATASCOCITA PLACE - I Jun-15 PINE ECHO, PINE SHORES - C	\$2,408.44 \$2,491.30 \$2,135.64	Mar-19 19511 SHOREVIEW - I Mar-19 18915 ATASCA OAKS - C Mar-19 7806 BEAVER LAKE - C	\$2,347.55 \$767.27 \$3,399.42
Jun-15 KINGS RIVER;ATASCOCITA SHORES - I	\$4,643.85 \$2,467.00 \$57,350.34	Mar-19 8247 MAGNOLIA GLEN - I Apr-19 8343 ATASCOCITA LAKE WAY - I Apr-19 KINGS PARKWAY;FM 1960	\$1,271.55 \$5,779.41 \$4,448.37
Jun-15 /803 LAKE MIS I - C Jun-15 2022 PERRYOAK - C Jun-15 8203 MAGNOLIA GLEN - I Jun-15 2015 ARROW COVE - C Jun-15 PINE ECHO-PINE SHORES - I Jul-15 2033 ATASCOCITA SHORES - C Jul-15 CLEANED AND OPERATED VALVES Jul-15 CLEANED AND OPERATED VALVES	\$3,480.62 \$2,861.71 \$3,915.68 \$3,967.68	May-19 8303 ACAPULCO COVE - I May-19 8346 ATASCOCITA LAKE WAY - C May-19 DISTRICT AREA - METER TESTING Jun-19 7711 PINE CUP - C	\$2,789.52 \$4,363.14 \$12,111.00 \$3,314.00
Jul-15 20339 ATASCOCTA SHORES - C Jul-15 20339 ATASCOCTA SHORES - C Jul-15 CLEANED AND OPERATED VALVES	\$6,434.08 \$10,293.06	Jun-19 8019 SEVENTEENTH GREEN - C	\$8,023.69 \$2,741.94
Jul-15 19611 PINE CLUSTER - C Sep-15 7903 DEATON - C Aug-15 8003 HURST FOREST - C Aug-15 19711 HURSTWOOD - C	\$1,263.90 \$2,727.43 \$993.98 \$993.98	Jun-19 7211 ATASCOCITA ROAD - I Jun-19 6803 ATASCOCITA ROAD - I Jun-19 6803 ATASCOCITA ROAD - I Jun-19 8307 LAJREL LEAF - I Jul-19 7525 FM 1960 - I	\$676.47 \$1,401.13 \$2,899.79 \$2,832.29
Oct-15 20510 SUNNY SHORES - C Oct-15 20206 ATASCOCITA LAKE	\$3,199.05 \$1,366.75	Jul-19 8419 PINE SHORES - C	\$5,084.61 \$2,641.50
Oct-15 8334 BUNKER BEND - C Oct-15 7802 HURST FOREST - C Aug-15 8315 SHORE GROVE - C Oct-15 0543 ATASCOCITA SHORES - C	\$7,911.10 \$1,788.86 \$514.21 \$3,394.63	Aug-19 8502 FM 1960 - C Aug-19 8300 FM 1960 - C Aug-19 8742 TIMBER VIEW - C Aug-19 8514 PINES PI ACE - C	\$3,212.52 \$1,322.76 \$10,641.36 \$4,298.80 \$1,941.12
Aug-16 8315 SHORE GROVE - C Oct-15 20543 ATASCOCITA SHORES - C Oct-15 8723 PINES PLACE - C Oct-15 20506 ATASCOCITA SHORES - C Sep-15 20310 SPOONWOOD - C	\$3,747.85 \$3,661.83 \$11.368.97	Aug-19 8742 TIMBER VIEW - C Aug-19 8742 TIMBER VIEW - C Aug-19 8614 PINES PLACE - C Aug-19 2011 EIGHTEENTH FAIRWAY - I Aug-19 8300 FINES PLACE - C	\$3,996.45 \$5,173.78
Sep-15 7065 FM 1960 - I Oct-15 7710 HURST FOREST - C	\$1,182.14 \$4,325.73 \$1,691.54	Sep-19 6003 PINES PLACE - C Oct-19 19703 SWEETGUM FOREST - I Oct-19 20403 WOODSONG - I Oct-19 8026 TWEFLTH FAIRWAY - C Oct-19 20700 ATASCOCITA SHORES - I	\$1,468.25 \$1,072.41 \$4,164.82
Oct-15 8906 SHOREVIEW - I Oct-15 19607 AUTUMN CREEK - C Oct-15 8331 LAUREL LEAF - C Oct-15 19523 AUTUMN CREEK - C	\$2,661.06 \$3,068.52 \$5,227.53	Oci-19 20700 ATASCOCITA SHORES - I Oci-19 3UNNY SHORES - C Oci-19 20230 ATASCOCITA LAKE - C Oci-19 19161 PINE CLUSTER - C Oci-19 PINE ECHO - C	\$1,115.54 \$2,476.59 \$1,947.71
Oct-15 19923 AUTOWN CREER - C Oct-15 200 FM 1980 Oct-15 20019 ATASCOCITA SHORES Oct-15 19806 HURSTWOOD - C Oct-15 7807 BEAVER LAKE - C	\$5,442.06 \$9,045.70 \$2,863.62 \$6,303.04	Oct-19 19619 PINE CLUSTER - C Oct-19 PINE ECHO - C Oct-19 PINES PLACE - C	\$3,702.60 \$2,893.00 \$27,052.51 \$8,828.37
Oct-15 7807 BEAVER LAKE - C Oct-15 8930 SHOREVIEW - C Oct-15 8218 AMBER COVE - C	\$1,034.92 \$1,171.50	Oct-19 PINES PLACE - C Oct-19 PINES PLACE - C Nov-19 7011 FM 1980 - C Dec-19 20266 IV POINT - C Dec-19 20123 SUNN Y SHORES - C	\$3,246.32 \$4,088.15
Oct-15 /890 / BEAVER LAKE - C Oct-15 8293 SHOREVIEW - C Oct-15 8218 AMBER COVE - C Oct-15 8227 WELFTH FAIRWAY - C Oct-15 19703 SWEET FOREST - C Nov-15 2007 SUNNY SHORES - C Nov-15 19515 GAMBLE OAK - C	\$12,269.95 \$1,919.39 \$2,556.33	Dec-19 20153 SUNN T STONES - C Dec-19 20914 SANDY SHORE - C Dec-19 20914 ATASCOCITA POINT - C Jan-20 8423 ATSCOCITA LAKE WAY - C Jan-20 20415 WOODSONG - I	\$3,340.57 \$4,932.70 \$3,494.87 \$2,375.39
Nov-15 19515 GAMBLE OAK - C Nov-15 20008 LEGEND OAK - C Nov-15 20339 ALLEGRO SHORES - C Dec-15 20411 PERRYOAK - I Nov-15 20115 MAGNOLIA BEND - C	\$1,568.42 \$4,049.35 \$4,935.76	Jan-20 8318 BUNKER BEND - C Jan-20 8727 PINES PLACE - C	\$3,834.88 \$5,074.19
Dec-15 20411 PERRYDAK - I Nov-15 20115 MAGNOLIA BEND - C Jan-16 8218 AMBER COVE - I Nov-15 20014 EIGHTEENTH FAIRWAY - I	\$1,902.17 \$1,644.72 \$1,903.00	Jan-20 7503 KINGS RIVER - C Jan-20 7702 PINEHURST SHADOW - C Mar-20 8247 MAGNOLIA GLEN - i Feb-20 20514 PERRYOAK - I	\$3,475.19 \$5,211.67 \$1,407.81 \$1,228.68
Dec-15 20115 ATASCOCITA SHORES - I Jan-16 8007 SEVENTEENTH GREEN - C	\$6,256.40 \$4,903.00 \$2,936.31 \$2,225.98	Feb-20 8015 SEVENTEENTH GREEN - C Feb-20 19503 ATASCOCITA SHORES - I	\$8,899.16 \$3,740.17
Jan-16 19511 SWEETGUM FOREST - C Nov-15 8602 PINE SHORES - I Aug-15 20015 PINEHURST BEND - I Feb-16 8230 MAGNOLIA GLEN - C	\$2,102.09 \$556.01 \$1,959.73	Mar-20 19907 PINEHURST TRAIL - I Mar-20 20220 ATASCOCITA SHORES - C Mar-20 8503 PINES PLACE - c Feb-20 20226 ATASCOCITS SHORES - C	\$4,387.88 \$2,887.00 \$3,289.96 \$1,131.41
Feb-16 20510 RIVERSIDE PINES - C	\$6,046.17 \$4,834.19 \$3,280.48	Apr-20 20507 FOREST STREAM - I Apr-20 19623 HURSTWOOD - I	\$1,533.44 \$1,207.69
Nov-15 2000 FIUNS I FUNES : C Nov-15 20010 EIGHTEENTH FAIRWAY - I Jan-16 8014 PINE CUP - I Mar-16 20315A SUNNY SHORES - C Dec-15 8300 FM 1980 EAST - C Mar-16 19619 GAMBLE OAK - C	\$2,097.78 \$3,048.30 \$2,444.82	Apr-20 8114 PINE GREEN - c Apr-20 8502 PINES PLACE - I May-20 7811 TAMARRON COURT - C May-20 19510 SWEETGUM FOREST - C	\$3,466.05 \$1,961.91 \$8,874.93 \$3,317.36
Mar-16 19619 GAMBLE OAK - C Apr-16 8202 SHOREGROVE - C Apr-16 19726 SWEET FOREST - I	\$3,442.58 \$1,601.23 \$940.57	May-20 1951 TAMARTON COURT - C May-20 19510 SWEETGUM FOREST - C May-20 20110 PERFYOAK - I May-20 9707 PINES PLACE - I May-20 2019 ATASCOCITÁ SHORES - I	\$1,679.26 \$2,152.24 \$3,768.72
May-16 8322 SHOREGROVE - I May-16 ATASCA OAKS FV - C May-16 20323 ATASCOCITA SHORES - C	\$716.40 \$2,986.82 \$3,146.90	May-18 1 NOBLE RUN - I	\$513.87 \$1,706.43 \$3,083.68
Mar-16 19919 GAMBLE OMA: C: Apr-16 8222 SHAPEGROVE: C: Apr-16 19728 SWEET FOREST: 1 May-16 8322 SHAPEGROVE: C: May-16 8322 SHAPEGROVE: C: May-16 2022 AT ASCOCTA APPGES - C: Mar-16 2022 AT ASCOCTA APPGES - C: Jul-16 8202 ARROY COVE: C: Jul-16 8015 SEVENTEENTH GREEN - C: Jul-16 8015 SEVENTEENTH GREEN - C:	\$8,421.19 \$1,603.25 \$5,925.15	May-20 B407 PINE SHORES - C Jun-20 7821 FM 1980 E - C Jun-20 1870 SWEET FOREST - I Jul-20 20409 DAWN MST - I Jul-20 20409 DAWN MST - I Jun-20 20409 DAWN MST - I Jun-20 20409 TWEET FM FARWAY - C Jun-20 20510 RIVERSIDE PINES - C Jun-20 20510 RIVERSIDE PI	\$1,207.69 \$3,052.98 \$3,219.16
Jul-16 8015 SEVENTEENTH GREEN - C Jul-16 19623 AUTUMN CREEK - C Jul-16 8722 SUMMIT PINES - I	\$2,039.37 \$7,138.91 \$664.23 \$1,042.55	Jul-20 20406 DAWN MIST - I Aug-20 21102 ATASCOCITA PINES - C Aug-20 20510 RIVERSIDE PINES - C	\$1,600.83 \$3,048.76 \$2,261.27 \$3,812.63
Jul-16 19511 NEHOC - I Jul-16 7807 CHERRY PLACE CT - I May-16 7815 LAKE MIST COURT - I	\$2,037.52 \$6.193.83	Aug-20 8007 TWELFTH FAIRWAY - C Aug-20 19298 W LAKE HOUSTON - I Aug-20 20510 PERRYOAK - C Sep-20 2038 ATASCOCITA SHORES - C Sep-20 FM 1980	\$3,330.52 \$6,813.24
Jul-16 19023 AUTUMN CREEK - C Jul-16 8722 SUMMT PINES - I Jul-16 7807 CHERRY PIACE CT - I May-16 7815 LAKE MIST COURT - I Jul-16 19507 AUTUMN CREEK - C Aug-16 20347 ACAPULCO COVE - C Aug-16 7707 PINE CUP - I Sep-16 8805 SONGEVIEW - I	\$2,703.02 \$3,782.50 \$1,962.85	Sep-20 20338 ATASCOCITA SHORES - C Sep-20 FM 1960 Sep-20 20518 FOREST STREAM - C Sep-20 8338 BUNKER BEND - I	\$9,314.38 \$5,203.91 \$9,852.50 \$2,255.06
Sen-16 8523 PINES PLACE - C	\$2,270.74 \$1,115.74 \$3,078.73	Sep-20 8338 BUNKER BEND - I Oct-20 19818 SWEETGUM FOREST - C Oct-20 8003 SEVENTEENTH GREEN - C Oct-20 8002 TWELFTH FAIRWAY - I Oct-20 8300 FM 1980 - C	\$4,106.41 \$4.457.91
Oct-16 19619 AUTUMN CREEK - I Oct-16 8115 PINE GREEN - C Oct-16 20103 MAGNOLIA BEND - C	\$1,015.41 \$1,997.90 \$3,567.03 \$2,416.66	Oct-20 8002 I WELF IN FAIRWAY - I Oct-20 8300 FM 1980 - C Oct-20 FM 1980 Nov-20 8311 ATASCOCITA LAKE - I Dec-20 20319 SPOONDWOOD - I	\$2,493.66 \$2,290.03 \$18,984.35 \$3,494.13
Nov-16 8122 TWELFTH FAIRWAY - C Nov-16 20018 PINEHURST PLACE - C Oct-16 6725 ATASCOCITA POAD - C	\$2,382.16 \$969.47 \$3.655.78	Dec-20 20319 SPOONDWOOD I Jan-21 20110 ATASCOCITA LAKE - I Esh-21 18018 TOWN CENTER - C	\$2,915.18 \$2,994.38 \$1,893.55
Och-16 915 PME GREEN - C Och-16 30153 MAGNULIA BEND - C Och-16 30153 MAGNULIA BEND - C Och-16 30153 MAGNULIA BEND - C Och-16 30155 MAGNULIA BEND - C Och-16 2015 FMENHUST PLACE - C Och-16 0225 ATASCOCITA ROAD - C Nov-16 20015 FMENHUST PLACE - C Nov-16 20015 MAGNULIA BEND - 1 NOV-	\$3,400.30 \$2,748.21 \$1,653.26	Dec: 20 2019 S POUNDWOUD : 1 Jan-21 2010 A TASCOCTTA LAKE - 1 Feb-21 18918 TOWN CENTER - C Feb-21 8019 SEVENTEENTH GREEN - C Feb-21 8019 SEVENTEENTH GREEN - C Feb-21 7808 MAGNOLIA COVE - 1	\$4,492.50 \$5,775.22 \$1,442.50
Nov-16 6626 FM 1960 EAST - C Nov-16 8111 PINE GREEN - C Dec-16 7910 SEVENTEENTH GREEN - C	\$3,515.75 \$2,094.02 \$4,720.61	Feb-27 80019 SEVEN ILEAN IN HIGHERN C Feb-21 7806 MAGNOLIA COUVE - I Mar-21 7625 FM 1990 E - C Mar-21 811 FM 1990 - C Mar-21 7710 LAGO VISTA - I Mar-21 8254 AMEER COVE - C Mar-21 19240 W LAKE HOUSTON	\$14,305.99 \$1,155.64 \$3,425.63
Dec-16 /910 SEVEN I LENT IM GREEN - C Dec-16 2031 ACAPULCO COVE - C Dec-16 2031 ACAPULCO COVE - C Dec-16 2031 PRICH TRAIL - C Jan-17 7514 PRICH LOST TRAIL - C Jan-17 8406 ATASCOCITA LAKE WAY - C Dec-16 7501 FM 1980 EAST - C Feb-17 20006 LUCIA - I	\$4,653.77 \$4,723.76 \$2,468.99 \$2,094.11	Mar-21 8215 AMBER COVE - C Mar-21 19240 W LAKE HOUSTON Apr-21 7214 FM 1960 Apr-21 FM 1960	\$4,616.04 \$2,836.16 \$6,558.36 \$15,726.20
Jan-17 8406 ATASCOCITA LAKE WAY - C Dec-16 7501 FM 1960 EAST - C Feb-17 20006 LUCIA - I	\$23,597.73 \$2,046.02	May-21 19211 W LAKE HOUSTON May-21 7501 FM 1960	\$10,233.38 \$4,346.71
Jan-17 20268 IVY POINT - C Feb-17 8102 TWELFTH FAIRWAY - C Mar-17 8319 LAUREL LEAF - C Mar-17 20010 FAWN HOLLOW - C	\$2,705.39 \$735.54 \$4,390.59 \$2,341.45	May-21 7417 FM 1960 May-21 7811 LAKE MIST - C May-21 7417 FM 1960 Jun-21 FM 1960	\$1,704.52 \$24,526.57 \$1,112.55 \$1,237.82
Mar-17 8739 PINES PLACE - C	\$2,341.45 \$6,007.08 \$2,120.55 \$2,603.08	Jul-21 20307 SUNNY SHORES - I Jul-21 7126 FM 1960	\$2,598.11 \$2,840.99
Apr-17 19510 SUNCOVE - C May-17 8619 PINES PLACE - C May-17 20335 ACAPULCO COVE - I May-17 3823 LAUREL LEAF - C	\$2,803.08 \$2,353.85 \$2,286.13 \$3,258.79	Jun-21 FM 1960 - 2585563 Jul-21 8602 FM 1960 Jul-21 7711 LAGO VISTA - C Jul-21 6300 KINGS PARKWAY	\$1,266.71 \$1,193.96 \$3,852.26 \$1,430.00
May-17 7815 MAGNOLIA COVE CT Jun-17 8750 FM 1960 E Jun-17 8811 PINE SHORES DR	\$2,803.37 \$913.13 \$768.65	Jun-21 FM 1960 - BURGER KING Jun-21 FM 1960 - PANDA EXPRESS Jun-21 FM 1960 - MCDONALDS	\$4,963.47 \$2,648.97 \$3,291.97
Jun-17 20411 SPOONWOOD DR Jun-17 8735 PINES PLACE DR - C Jun-17 7411 FM 1960 F	\$2,153.64 \$3,545.23 \$1,692.04	Jul-21 FM 1960 - 2594541 Aug-21 20214 ATASCOCITA LAKE - I Aug-21 6924 FM 1960 C	\$21,794.23 \$3,337.85 \$5,161.89
Jul-17 20323 SUNNY SHORES - I Jul-17 REPAIRED 7 COMMERCIAL METERS Jul-17 REPAIRED 5 COMMERCIAL METERS	\$1,118.25 \$2,794.00 \$577.50	Aug-21 6721 FM 1960 - C Jul-21 6300 FM 1960 - C Aug-21 8727 FM 1960 - C	\$3,075.58 \$1,148.58 \$1,867.67
May-17 MATERIALS FOR 16 VALVES Jul-17 INSTALLED INTERCONNECT VALVE Jul-17 7915 DEATON - I Aug-17 8018 PINE CUP DR	\$17,811.55 \$11,438.22 \$999.10 \$955.98	Sep-21 7130 FM 1960 - C Oct-21 19300 W LAKE HOUSTON - C Sep-21 19911 SWEETGUM FORET - C Sep-21 8123 17TH GREEN - I	\$1,019.78 \$5,678.55 \$4,143.90 \$1,870.59
Aug-17 20310 Arrow Cove Dr Sep-17 8323 PERAWOOD - C	\$1,036.75 \$10.216.71	Oct-21 7927 FM 1960 EAST - C Nov-21 7811 FM 1960 EAST - C	\$4,477.16 \$5,720.81
Sep-17 8026 SEVENTEENTH GREEN - I Sep-17 7807 CHERRY PLACE CT - C Oct-17 8930 SHORE VIEW - C	\$2,266.92 \$9,872.10 \$1,493.69	Nov-21 8114 REBAWOOD - I Nov-21 8110 REBAWOOD - C Ori-21 7041 FM 1980 F - C	\$1,692.97 \$1,055.27 \$1,963.92 \$17,056.33
Oct-17 8723 PINES PLACE - C Oct-17 8030 TWELFTH FAIRWAY - C Oct-17 20422 WOODSONG - C Oct-17 19811 PINE FCHO - C	\$2,539.85 \$3,143.95 \$1,668.37 \$7,316.28	Nov-21 KROGER - INSTALL VALVE Jan-22 8306 BUNKER BEND - I Jan-22 20015 SWEFTGLIM FOREST - C.	\$17,056.33 \$2,877.33 \$4,541.02 \$20,955.95
Oct-17 19611 PINE ECHO - C Oct-17 20510 PERRYOAK - C Jul-17 8300 FM 1960 METER Oct-17 8610 TIMBER VIEW - C	\$7,316.28 \$1,507.52 \$9,362.10 \$2,079.00	Jan-22 20246 ATASCOCITA LAKE - I Feb-22 8323 LAUREL LEAF - I Feb-22 20246 ATASCOCITA LAKE - I Feb-22 7927 FM 1960 EAST - C	\$20,955.95 \$4,076.94 \$6,328.69 \$1,655.06
Oct-17 8610 TIMBER VIEW - C Oct-17 8410 BUNKER BEND - C Nov-17 20430 PERRYOAK-C Dec-17 KINGS PARKWAY - HYDRANT -	\$2,578.62 \$8,210.09 \$2,139.33	Feb-22 7927 FM 1900 EAST - C Feb-22 20515 RIVERSIDE PINES - I Mar-22 8538 ATASCOCITA LAKE - C Feb-22 8514 FM 1960 EAST - C	\$1,250.47 \$7,622.45 \$9,852.67
COLT TO BIRDER FRENCE C.  DOI: 17 SUBJECTIVE C.  DEC: 17 MINES PARKWAY: HYDRANT:  DEC: 17 AND CANSISTER PRIVATE C.  DEC: 18 DE	\$748.31 \$3,731.55 \$4,573.32 \$2,359.29	Feb-22 20515 RIVERSIDE PINES - I Mar-22 8054 RIVASCOCTA LAVE- C Feb-22 8514 FM 1980 EAST - C Mar-22 8000 PPR-CATSCO AVAILAS - C Mar-22 2007 RIV POINT CIRCLE - I Mar-22 2007 RIV FORT CIRCLE - I MAR-22 2007 RIV F	\$5,805.67 \$1,751.43 \$3,559.63
Jan-18 ATASCA OAKS HYDRANT Jan-18 ATASCA OAKS HYDRANT Jan-18 20015 LEGFND OAKS - C	\$3,666.96 \$605.33 \$3.448.57	M8f-22 /92/ FM 1960 EAST - C Maf-22 20278 IVY POINT CIRCLE - I M8f-22 20010 EIGHTEENTH FAIRWAY - I Apr-22 7435 FM 1960 FAST	\$1,655.06 \$1,052.55 \$2,332.24 \$3,796.83
Jan-18 8726 TIMBER VIEW - C Feb-18 8118 PINE GREEN - C Feb-18 8603 SUMMIT PINES - C	\$2,375.25 \$3,106.23 \$2,019.63	Mair-22 20403 WOODSONG - I Apr-22 8001 FM 1960 Apr-22 20927 ATASCOCITA POINT - I	\$6,496.32 \$3,636.70 \$2,580.40 \$9,293.63
Mar-18 8338 ATASCOCITA LAKE WAY - C Mar-18 8731 PINES PLACE - C Apr-18 8214 SHOREGROVE - C Apr-18 20503 ATASCOCITA SHORES C	\$4,431.94 \$3,431.57	Mar-22 20003 WOOLDSONS - 1 Apr-22 20017 M1969 Apr-22 20027 ATASCOCITA POINT - 1 Apr-22 19511 SANDY SHORE - C Apr-22 20319 ATASCOCITA SHORE - C Apr-22 20319 ATASCOCITA SHORE - C May-22 16 KNRS RIVER COLET - 1 May-22 7604 KNRS RIVER COLET - 1	\$9,293.63 \$8,825.99 \$5,303.41 \$1,149.17 \$3,145.59
Apr-18 8019 REBAWOOD - C Apr-18 8331 LAUREL LEAF - C Apr-18 19918 EIGHTEENTH FAIRWAY - C	\$6,436.23 \$2,935.94 \$1,522.39 \$1,130.34	Jun-22 20004 PINEHURST BEND - I	\$9,969.80 \$3,075.90
Apr-18 20419 SPOONWOOD - C Apr-18 7814 TWELFTH FAIRWAY - C May-18 8014 PINE CUP - C	\$3,145.69 \$4,227.35 \$3.541.21	Jun-22 8411 FM 1960 - C Jun-22 34 KINGS RIVER COURT - I	\$10,187.16 \$1,213.94 \$10,013.35
May-18 8014 PINE CUP - C May-18 2020 PINEHURST TRAIL - C May-18 ATASCA OAKS FM 1960-C May-18 20502 RIVERSIDE PINES - I Jun-18 2007 PINEHURST BEND - I	\$6,334.31 \$3,150.28 \$1,923.14	JJI-22 8406 ATASCOCITA LAKE WAY - C Aug-22 8602 FM 1960 - I Aug-22 7914 TWELFTH FAIRWAY - I Aug-22 8006 FM 1960 - C	\$6,765.95 \$1,437.32 \$2,174.74
Jun-18 8211 LAKE SHORE VILLA - I Jun-18 8710 FM 1980	\$2,164.48 \$1,868.61 \$4,686.21	Sep-22 8411 FM 1960 - C Sep-22 21010 KINGS RIVER PT - I	\$8,048.30 \$4,258.01 \$4,455.34
Jun-18 20263 ATASCOCITA SHORES - I Jun-18 8735 PINES PLACE - I Jun-18 8736 PINES PLACE - C Jun-18 8750 FM 1980 E	\$1,517.70 \$1,389.46 \$2,538.19	Sep-22 8009 FM 1960 - i Sep-22 19615 HURSTWOOD - C Jun-22 6920 FM 1960 - C Jun-22 8751 FM 1960 - C	\$4,202.40 \$3,526.51 \$8,048.30 \$21,423.63
Jun-18 8750 FM 1960 E Aug-18 20019 SWEETGUM FOREST - I Jul-18 8739 PINES PLACE - C Aug-18 8731 PINES PLACE - C	\$778.31 \$3,458.34 \$7,779.47 \$2,620.43	Jun-22 8751 FM 1960 - C Oct-22 19515 SANDY SHORE - I Oct-22 20218 ATASCOCITA SHORE - I Oct-22 6603 ATASCOCITA ROAD - C	\$21,423.63 \$1,343.22 \$4,351.92 \$4,633.36
Aug-18 8731 PINES PLACE - C Aug-18 20228 SUNNY SHORES - C Aug-18 20607 ATASCOCITA SHORES - C Aug-18 7806 PINE GREEN - C	\$2,620.43 \$4,672.74 \$1,502.12 \$2,125.90	Oct-22 20014 ATASCA VILLAS - C Nov22 19738 SWEETGLIM FOREST - I	\$4,633.36 \$2,462.50 \$1,628.92 \$2,145.94
Aug-18 ATASCOCITA SHORES Aug-18 8306 BUNKER BEND - C	\$2,125.90 \$12,704.48 \$2,266.60 \$2,579.92	Nov-22 20915 ATASCOCITA POINT - I Nov-22 20919 ATASCOCITA SHORES - I Dec-22 8010 TWELFTH FAIRWAY - I Dec-22 8747 FM 1980 EAST - C	\$2,145.94 \$1,017.10 \$2,428.66 \$4,441.25
Sep-18 20327 ACAPULCO COVE - C Sep-18 8222 AMBER COVE - C	\$4,867.77 \$4,297.22	Dec-22 7807 BEAVER LAKE CT - I	\$2,716.81
Sep-18 8815 SUMMIT PINES - C Oct-18 8519 REBAWOOD - C Oct-18 20330 ATASCOCITA SHORES - I Oct-18 20320 ATSCOCITA SHORES - C	\$756.73 \$4,589.81 \$5,149.74 \$5,654.12	Jan-23 19726 SWEET FOREST - I Jan-23 20022 ATASCA VILLAS - C Feb-23 7810 SEVENTEENTH GREEN - I	\$1,562.41 \$1,155.88 \$2,824.72
Sep-18 8203 AMBER COVE - C Dec-18 18918 TOWN CENTER - C	\$3,281.84 \$8,337.57	GRAND TOTAL	\$639,720.24

### HARRIS COUNTY MUNICIPAL UTILITY DISTRICT NO. 132 HISTORICAL MAJOR MAINTENANCE SUMMARY Expenses \$2000 and Over Jan-23

	WATER PLANT #1	
REPAIR	WATER PLANT#1	
DATE	DECORIDATION	COST
DATE	DESCRIPTION	COST
lun-15	REPLACED MERCOID SWITCH	\$975.87
	REPLACED AIR LINE	\$600.49
	INSTALLED WELL LOANER MOTOR	\$1,320,23
	REPAIRED WELL 1	\$53,468,64
Jun-16	REPLACED 12" CHECK VALVE	\$3,424,14
Sep-16	CLEAN GST 1	\$15,892,56
Sep-16	REPAIRED ATS	\$4,949.32
Aug-17	CLEANED THE GST	\$4,770.49
Sep-17	CLEANED GST AND HPT	\$6,234.49
Aug-17	REPLACED BP CONTACTS & WP2	\$6,923.54
Sep-17	REPLACED WELL MOTOR	\$42,445.70
Dec-17	CLEANED GST 1, HPT 1 AND 3	\$3,054.39
Jun-18	CLEANED GST 2	\$5,101.70
Aug-18	REPLACED AIR COMPRESSOR BELT	\$2,257.20
Dec-18	REPLACED SOFT START	\$10,621.02
Jan-19	REPAIRED WELL MOTOR	\$29,801.20
Jan-19	REPAIRED WELL MOTOR	\$29,801.20
Jun-19	REPLACED BLEACH PUMP	\$2,400.00
Jul-19	INSTALLED BACKUP BLEACH PUMP	\$2,400.00
Aug-19	REPLACED SOIL FROM BLEACH LEAK	\$2,453.95
Oct-19	CALIBRATE PLC	\$2,878.74
May-20	REPAIR BP 4	\$17,385.50
	REPAIR GENERATOR EXHAUST	\$3,755.30
	GENERATOR RENTAL	\$9,026.56
	PRESSURE WASH AND CLEAN	\$3,244.13
	REPAIRED THE GATE	\$3,003.00
	REPLACED AIR LINES	\$3,410.00
	TOTAL	\$271,599.36

WATER PLANT #2	
REPAIR	
DATE DESCRIPTION	COST
Jun-15 REPLACED BOOSTER PUMP 2 BREAKER	\$5,977.91
Aug-15 REPLACED WELL MOTOR	\$32,302.60
Oct-15 REPAIRED WELL METER	\$4,364.80
Feb-16 REPAIRED BOOSTER PUMP MOTOR 1	\$4,199.53
Nov-15 REPLACED GENERATOR TRANSFER SWITCH	
Dec-16 REPAIRED BP MOTOR 3	\$5,696.21
Feb-17 REINSTALLED BP MOTOR 1	\$3,631.57
Sep-17 VACTORED AND CLEANED GST	\$3,995.07
May-18 PUCHASED CONTROL TRANSFORMER	\$4,790.72
May-18 REPLACED BOOSTER PUMP 3 STARTER	\$4,232.10
Sep-18 REPLACED BP MOTOR 1	\$5,992.59
Sep-18 REPAIR BP2	\$5,041.69
Nov-18 REPLACED 12" GATE VALVE	\$3,749.19
Feb-19 PURCHASED AIR RELEASE VALVE	\$2,490.40
Mar-19 GLEANED GST 2	\$4,950.00
Jun-19 REPLACED BLEACH PUMP	\$2,400.00
Jul-19 INSTALLED BACKUP BLEACH PUMP	\$2,400.00
Feb-20 REPAIR AIR RELEASE VALVE	\$3,462.13
Mar-20 INSTALL SURGE PROTECTION	\$2,964.07
Mar-20 REPLACED GST LEVEL GAUGE	\$3,365.61
Sep-21 REPLACED GATE VALVE BOLTS BP2	\$2,066.60
Apr-22 REPLACED BOOSTER PUMP 2	\$34,199.04
May-22 REPLACED AIR RELEASE VALVE	\$6,532.09
Aug-22 REPAIRED GENERATOR	\$2,701.60
Jan-23 REPLACED BP ROOM TRANSFORMER	\$4,244.09
TOTAL	\$173,812.88

LIFT STATION #1			
REPAIR			
DATE	DESCRIPTION	COST	
Apr-16	DERAGGED LIFT PUMPS	\$2,080.85	
	CLEANED LIFT STATION	\$28,429.56	
Jun-16	PURCHASE LIFT PUMPS	\$85,987.55	
Sep-16	REPLACED BREAKERS AND OVERLOADS	\$6,292.44	
Aug-17	CLEANED LIFT STATION AFTER HURRICANE	\$9,682.83	
Sep-17	REPLACED VENT	\$2,133.56	
Oct-18	CLEANED LIFT STATION	\$5,459.65	
Oct-18	INSTALLED CONTROL PANEL EXHAUST FAN	\$2,303.94	
Nov-18	REPAIRED RAILS	\$2,661.12	
Nov-18	INSTALLED SOFT START	\$2,792,44	
	REPAIRED LIFT PUMP 2	\$17,500.57	
	REPAIRED LP 1	\$18,168,47	
	CLEANED GREASE FROM LIFT STATION	\$25,808.13	
	REMOVE RAGS FROM LP3	\$1,278.65	
	CLEANED GREASE FROM LIFT STATION	\$13,191.49	
	REPLACED LP3 CONTACTS	\$1,722.82	
Dec-19	REPAIRED LP2 CHECK VALVE	\$2,761.35	
Dec-19	ADDITIONAL LS CLEANING	\$6,068.09	
Apr-20	PURCHASED/INSTALLED MIXERS	\$22,241.95	
	REPAIRED LP 1	\$24,109.38	
	INSTALLED RENTAL GENERATOR	\$10,441.80	
	CLEANED LS	\$8,764.38	
	GENERATOR RENTAL	\$15,552.90	
	GENERATOR RENTAL	\$8,023.40	
	GENERATOR RENTAL	\$3,285.34	
	GENERATOR RENTAL	\$8,023.40	
	INSTALLED NEW VFD LP 3 CLEANED LS	\$5,473.63 \$9,270.77	
	GENERATOR RENTAL	\$9,270.77 \$8.023.40	
	CLEANED AND REPAIRED GUIDE RAILS	\$2,750.00	
	GENERATOR RENTAL	\$4.217.95	
	CLEANED LS	\$6.050.84	
	REPLACED CHECK VALVE 1	\$5.678.55	
	GENERATOR RENTAL	\$4,217.96	
	GENERATOR RENTAL	\$2,367,19	
	REBUILT GENERATOR	\$33,643,72	
	GENERATOR RENTAL	\$4,011.70	
Mar-22	PURCHASED TRACK MATS	\$6,628.60	
Jul-22	PULL AND CLEANED LP2	\$2,899.34	
Jun-22	CLEANED LIFT STATION	\$8,849.39	
	PULLED AND CLEAN LIFT PUMP 2	\$3,802.49	
Feb-23	REPAIRED LP2 CHECK VALVE	\$23,884.30	
	TOTAL	\$466,535.89	

LIFT STATION #2				
DATE	DESCRIPTION	COST		
Apr-18 REPL	ACED ATS	\$5,081.63		
Jun-18 REPL	ACED LP3	\$12,164.02		
Jun-18 CLEA	NED LIFT STATION	\$2,246.24		
Sep-18 REPL	ACED GENERATOR	\$37,950.00		
May-19 CLEANED LIFT STATION \$2,020.		\$2,020.88		
Mar-22 REPL	ACED HYDRO RANGER	\$3,583.75		
TOTA	L	\$57,441.89		

LIFT STATION #3			
REPAIR			
DATE DESCRIPTION	COST		
Nov-15 REPAIRED LP1	\$5,357.65		
Apr-18 REPLACED ATS	\$5,081.63		
Sep-18 REPLACED GENERATOR	\$37,950.00		
Jan-19 REPLACED FLOODED EQUIPMENT	\$8,500.00		
TOTAL	\$56,889.28		
	,		

	WATER LINE REPAIRS		Mar-19 19511 SHOREVIEW - I	\$2,347.55
REPAIR DATE	ADDRESS	COST	Mar-19 7806 BEAVER LAKE - C Jan-19 20515 RIVERSIDE PINES - C	\$3,399.42 \$2,197.77
	8627 PINES PLACE - C 21222 ATASCOCITA PLACE - I	\$4,328.75 \$2,135.64	Mar-19 8510 PINES PLACE - C Apr-19 8343 ATASCOCITA LAKE WAY - I Apr-19 KINGS PARKWAY;FM 1960	\$2,932.66 \$5,779.41 \$4,448.37
Jun-15	PINE ECHO; PINE SHORES - C	\$4,643.85	May-19 8303 ACAPULCO COVE - I	\$2,789.52
	KINGS RIVER; ATASCOCITA SHORES - I	\$2,467.00	May-19 8346 ATASCOCITA LAKE WAY - C	\$4,363.14
Jun-15	7803 LAKE MIST - C	\$57,350.34	May-19 DISTRICT AREA - METER TESTING	\$12,111.00
	20422 PERRYOAK - C	\$3,480.62	Jun-19 7711 PINE CUP -C	\$3,314.00
Jun-15	8203 MAGNOLIA GLEN - I	\$2,861.71	Jun-19 8019 SEVENTEENTH GREEN - C	\$8,023.69
	20315 ARROW COVE - C	\$3,915.68	Jun-19 20007 EIGHTEENTH FAIRWAY - I	\$2,741.94
Jul-15	PINE ECHO;PINE SHORES - I	\$3,967.68	Jun-19 8307 LAUREL LEAF - I	\$2,899.79
	20339 ATASCOCITA SHORES - C	\$6,434.08	Jul-19 7525 FM 1960 - I	\$2,832.29
	CLEANED AND OPERATED VALVES	\$10,293.06	Jul-19 8419 PINE SHORES - C	\$5,084.61
Mar-15	8406 ATASCOCITA LAKE WAY - C	\$2,491.30	Jul-19 KINGS PARKWAY FV - C	\$2,641.50
	7903 DEATON - C	\$2,727.43	Aug-19 8742 TIMBER VIEW - C	\$10,641.36
Oct-15	7710 HURST FOREST - C	\$4,325.73	Sep-19 8603 PINES PLACE - C	\$5,173.78
	20510 SUNNY SHORES - C	\$3,199.05	Aug-19 8514 PINES PLACE - C	\$4,298.80
Oct-15	20206 ATASCOCITA LAKE	\$1,366.75	Oct-19 8026 TWEFLTH FAIRWAY - C	\$4,164.82
	8334 BUNKER BEND - C	\$7,911.10	Oct-19 SUNNY SHORES - C	\$2,476.59
	20543 ATASCOCITA SHORES - C	\$3,394.63	Oct-19 PINE ECHO - C	\$2,893.00
Oct-15	8723 PINES PLACE - C	\$3,747.85	Oct-19 PINES PLACE - C	\$27,052.51
	20506 ATASCOCITA SHORES - C	\$3,661.83	Nov-19 7011 FM 1960 - C	\$8,828.37
Sep-15	20310 SPOONWOOD - C	\$11,368.97	Dec-19 19514 SANDY SHORE - C	\$3,340.57
Oct-15	8331 LAUREL LEAF - C	\$3,068.52	Dec-19 20914 ATASCOCITA POINT - C	\$4,932.70
Oct-15	6300 FM 1960 EAST	\$5,442.06	Dec-19 20123 SUNN Y SHORES - C	\$4,088.15
	20319 ATASCOCITA SHORES	\$9,045.70	Jan-20 8423 ATSCOCITA LAKE WAY - C	\$3,494.87
Nov-15	8022 TWELFTH FAIRWAY - C	\$12,269.95	Jan-20 20415 WOODSONG - I	\$2,375.39
	20407 SUNNY SHORES - C	\$2,556.33	Jan-20 8727 PINES PLACE - I	\$4,031.01
	19523 AUTUMN CREEK - C	\$5,227.53	Jan-20 7503 KINGS RIVER - C	\$3,475.19
Oct-15	19607 AUTUMN CREEK - C	\$2,661.06	Jan-20 7702 PINEHURST SHADOW - C	\$5,211.67
	20006 LEGEND OAK - C	\$4,049.35	Feb-20 8015 SEVENTEENTH GREEN - C	\$8,899.16
Nov-15	20339 ALLEGRO SHORES - C	\$4,935.76	Feb-20 19503 ATASCOCITA SHORES - I	\$3,740.17
	20014 EIGHTEENTH FAIRWAY - I	\$6,256.40	Jan-20 8318 BUNKER BEND - C	\$3,834.88
Jan-16	20115 ATASCOCITA SHORES - I	\$4,903.00	Dec-19 20266 IVY POINT - C	\$3,246.32
	8007 SEVENTEENTH GREEN - I	\$2,083.81	Jan-20 8727 PINES PLACE - C	\$5,074.19
	8602 PINE SHORES - I	\$2,102.09	Mar-20 20220 ATASCOCITA SHORES - C	\$2,887.00
Feb-16	20510 RIVERSIDE PINES - C	\$6,046.17	Mar-20 8503 PINES PLACE - c	\$3,289.96
	8003 HURST FOREST - C	\$4,834.19	Apr-20 8114 PINE GREEN - c	\$3,466.05
Nov-15	20010 EIGHTEENTH FAIRWAY - I	\$3,280.48	May-20 7811 TAMARRON COURT - C	\$8,874.93
	19511 SWEETGUM FOREST - C	\$2,225.98	May-20 19510 SWEETGUM FOREST - C	\$3,317.36
Dec-15	8014 PINE CUP - I	\$2,097.78	May-20 8707 PINES PLACE - I	\$2,152.24
	8300 FM 1960 EAST - C	\$2,444.82	May-20 20119 ATASCOCITA SHORES - I	\$3,768.72
Mar-16	8007 SEVENTEENTH GREEN - C	\$2,936.31	May-20 20080 SUNNY SHORES - C	\$3,083.68
	19619 GAMBLE OAK - C	\$3,442.58	Jul-20 20246 ATASCOCITA LAKE - C	\$3,052.98
	20315A SUNNY SHORES - C	\$3,048.30	Aug-20 19710 SWEET FOREST - I	\$3,219.16
May-16	ATASCA OAKS FV - C	\$2,986.82	Aug-20 21102 ATASCOCITA PINES - C	\$3,048.76
	20323 ATASCOCITA SHORES - C	\$3,146.90	Aug-20 20510 RIVERSIDE PINES - C	\$2,261.27
Jun-16	20003 PINEHURST PLACE - C	\$8,421.19	Aug-20 8007 TWELFTH FAIRWAY - C	\$3,812.63
	8202 ARROW COVE - C	\$5,925.15	Aug-20 19298 W LAKE HOUSTON - I	\$3,330.52
May-16	7807 CHERRY PLACE CT - I	\$2,037.52	Aug-20 20510 PERRYOAK - C	\$6,813.24
	7815 LAKE MIST COURT - I	\$6,193.83	Sep-20 20338 ATASCOCITA SHORES - C	\$9,314.38
Jul-16	8015 SEVENTEENTH GREEN - C	\$2,039.37	Sep-20 FM 1960	\$5,203.91
	19623 AUTUMN CREEK - C	\$7,138.91	Sep-20 20518 FOREST STREAM - C	\$9,852.50
	19507 AUTUMN CREEK - C	\$2,703.02	Sep-20 8338 BUNKER BEND - I	\$2,255.06
Oct-16	20347 ACAPULCO COVE - C	\$3,782.50	Oct-20 19818 SWEETGUM FOREST - C	\$4,106.41
	8523 PINES PLACE - C	\$3,078.73	Oct-20 8003 SEVENTEENTH GREEN - C	\$4,457.91
Oct-16	20103 MAGNOLIA BEND - C	\$3,567.03	Oct-20 8002 TWELFTH FAIRWAY - I	\$2,493.66
	6725 ATASCOCITA ROAD - C	\$3,655.78	Oct-20 8300 FM 1960 - C	\$2,290.03
Nov-16	8010 TWELFTH FAIRWAY - C	\$3,400.30	Oct-20 FM 1960	\$18,984.35
	8111 PINE GREEN - C	\$2,094.02	Nov-20 8311 ATASCOCITA LAKE - I	\$3,494.13
	19918 SWEETGUM FOREST - C	\$2,748.21	Dec-20 20319 SPOONWOOD - I	\$2,915.18
Nov-16	6626 FM 1960 EAST - C	\$3,515.75	Jan-21 20110 ATASCOCITA LAKE - I	\$2,994.38
	7910 SEVENTEENTH GREEN - C	\$4,720.61	Feb-21 8722 TIMBER VIEW - C	\$4,492.50
Dec-16	20331 ACAPULCO COVE - C	\$4,653.77	Mar-21 7625 FM 1960 E - I	\$3,101.73
	20342 ALLEGRO SHORES - C	\$4,723.76	Mar-21 7710 LAGO VISTA - I	\$3,425.63
Feb-17	7501 FM 1960 EAST - C	\$23,597.73	Mar-21 8215 AMBER COVE - C	\$4,616.04
	20006 LUCIA - I	\$2,046.02	Mar-21 19240 W LAKE HOUSTON	\$2,836.16
Jan-17	8319 LAUREL LEAF - C	\$4,390.59	Apr-21 7214 FM 1960	\$6,558.36
	20266 IVY POINT - C	\$2,705.39	Apr-21 FM 1960	\$15,726.20
	20010 FAWN HOLLOW - C	\$2,341.45	Feb-21 8019 SEVENTEENTH GREEN - C	\$5,775.22
Mar-17	8739 PINES PLACE - C	\$6,007.08	May-21 19211 W LAKE HOUSTON	\$10,233.38
	19510 SUNCOVE -C	\$2,603.08	May-21 7501 FM 1960	\$4,346.71
May-17	20335 ACAPULCO COVE - I	\$2,286.13	Júl-21 7711 LAGO VISTA - C	\$3,852.26
	8323 LAUREL LEAF - C	\$3,258.79	Aug-21 20214 ATASCOCITA LAKE - I	\$3,337.85
Jun-17	7815 Magnolia Cove Ct	\$2,803.37	Aug-21 6924 FM 1960 C	\$5,161.89
	8735 PINES PLACE DR - C	\$3,545.23	Aug-21 6721 FM 1960 - C	\$3,075.58
	20411 Spoonwood Dr	\$2,153.64	May-21 7811 LAKE MIST - C	\$24,526.57
Jul-17	REPAIRED 7 COMMERCIAL METERS	\$2,794.00	Oct-21 19300 W LAKE HOUSTON - C	\$5,678.55
	MATERIALS FOR 16 VALVES	\$17,811.55	Sep-21 19911 SWEETGUM FORET - C	\$4,143.90
Jul-17	INSTALLED INTERCONNECT VALVE	\$11,438.22	Oct-21 7927 FM 1960 EAST - C	\$4,477.16
	19611 PINE ECHO DR	\$3,661.53	Nov-21 7811 FM 1960 EAST - C	\$5,720.81
May-17	INSTALLED 16-INCH VALVE 7351 FM 1960	\$8,627.16	Nov-21 KROGER - INSTALL VALVE	\$17,056.33
	INSTALLED 16-INCH INSTA-VALVE 72151 FM 1960	\$37,291.88	Jan-22 8306 BUNKER BEND - I	\$2,877.33
Sep-17	INSTALLED 2' IRR SHORT TAP AND METER	\$3,000.00	Jan-22 20015 SWEETGUM FOREST - C	\$4,541.02
	8323 REBAWOOD - C	\$10,216.71	Jan-22 20246 ATASCOCITA LAKE - I	\$20,955.95
	8026 SEVENTEENTH GREEN - I	\$2,266.92	Feb-22 8323 LAUREL LEAF - I	\$4,076.94
Sep-17	7807 CHERRY PLACE CT - C	\$9,872.10	Feb-22 20246 ATASCOCITA LAKE - I	\$6,328.69
	8619 PINES PLACE - C	\$2,353.85	Feb-22 7927 FM 1960 EAST - C	\$1,655.06
Oct-17	19611 PINE ECHO - C	\$7,316.28	Feb-22 20515 RIVERSIDE PINES - I	\$1,250.47
Jul-17	8300 FM 1960 METER	\$9,362.10	Mar-22 8538 ATASCOCITA LAKE - C	\$7,622.45
Oct-17	8610 TIMBER VIEW - C	\$2,079.00	Feb-22 8514 FM 1960 EAST - C	\$9,852.67
	8410 BUNKER BEND - C	\$2,578.62	Mar-22 20007 ATASCA VILLAS - C	\$5,805.67
	8030 TWELFTH FAIRWAY - C	\$3,143.95	Mar-22 6811 ATASCOCITA ROAD - I	\$3,559.63
Nov-17	20430 PERRYOAK-C	\$8,210.09	Mar-22 20010 EIGHTEENTH FAIRWAY - I	\$2,332.24
	8423 REBAWOOD - C	\$4,573.32	Apr-22 7435 FM 1960 EAST	\$3,796.83
Oct-17	8723 PINES PLACE - C	\$2,539.85	Mar-22 20403 WOODSONG COURT - I	\$6,496.32
Dec-17	20419 ATASCOCITA SHORES	\$2,359.29	Apr-22 8001 FM 1960	\$3,636.70
Jan-18	8010 REBAWOOD - C 20015 LEGEND OAKS - C 8118 PINE GREEN - C	\$3,666.96 \$1,313.40 \$3,106.23	Apr-22 20927 ATASCOCITA POINT - I Apr-22 19511 SANDY SHORE - C	\$2,580.40 \$9,293.63
Feb-18	8603 SUMMIT PINES - C 8726 TIMBER VIEW - C	\$2,019.63 \$2,375.25	Apr-22 20319 ATASCOCITA SHORE - C Apr-22 8107 REBAWOOD - C May-22 7603 KINGS RIVER CIRLE - I	\$8,825.99 \$5,303.41 \$3,145.59
Mar-18	8338 ATASCOCITA LAKE WAY - C	\$4,431.94	May-22 8134 TWELFTH FAIRWAY - C	\$9,969.80
	8214 SHOREGROVE - C	\$8,804.99	Jun-22 20004 PINEHURST BEND - I	\$3,075.90
Apr-18	8019 REBAWOOD - C	\$2,935.94	Jun-22 8411 FM 1960 - C	\$10,187.16
	20419 SPOONWOOD - C	\$3,145.69	Jun-22 8751 FM 1960 - C	\$10,013.35
May-18	7814 TWELFTH FAIRWAY - C 8014 PINE CUP - C 19520 PINEHURST TRAIL - C	\$4,227.35 \$3,541.21 \$6,334.31	Jul-22 8406 ATASCOCITA LAKE WAY - C Aug-22 7914 TWELFTH FAIRWAY - I	\$6,765.95 \$2,174.74 \$8,048.30
May-18	ATASCA OAKS;FM 1960-C 8731 PINES PLACE - C	\$3,150.28 \$3,431.57	Aug-22 8006 FM 1960 - C Sep-22 21010 KINGS RIVER PT - I Sep-22 19615 HURSTWOOD - C	\$4,455.34 \$3,526.51
Jun-18	20007 PINEHURST BEND - I	\$2,164.48	Sep-22 8009 FM 1960 - i	\$4,202.40
Jun-18	8710 FM 1960	\$4,686.21	Jun-22 6920 FM 1960 - C	\$8,048.30
Aug-18	20503 ATASCOCITA SHORES - C	\$6,436.23	Jun-22 8751 FM 1960 - C	\$21,423.63
	20019 SWEETGUM FOREST - I	\$3,458.34	Oct-22 20218 ATASCOCITA SHORE - I	\$4,351.92
Aug-18	8739 PINES PLACE - C	\$7,779.47	Oct-22 6603 ATASCOCITA ROAD - C	\$4,633.36
	20228 SUNNY SHORES - C	\$4,672.74	Oct-22 20014 ATASCA VILLAS - C	\$2,462.50
	7806 PINE GREEN - C	\$2,125.90	Nov-22 20915 ATASCOCITA POINT - I	\$2,145.94
Aug-18	ATASCOCITA SHORES	\$12,704.48	Dec-22 8010 TWELFTH FAIRWAY - I	\$2,428.66
	8306 BUNKER BEND - C	\$2,266.60	Dec-22 8747 FM 1960 EAST - C	\$4,441.25
Aug-18	20015 LEGEN OAKS - C	\$2,579.92	Dec-22 7807 BEAVER LAKE CT - I	\$2,716.81
Sep-18	8222 AMBER COVE - C	\$4,297.22	Feb-23 7810 SEVENTEENTH GREEN - I	\$2,824.72
Sep-18	20327 ACAPULCO COVE - C 8203 AMBER COVE - C	\$4,867.77 \$3,181.84		
Oct-18	8519 REBAWOOD - C 20330 ATASCOCITA SHORES - I 20320 ATSCOCITA SHORES - C	\$4,589.81 \$5,149.74 \$5,654.12		
	TOTAL	\$659,898.93	TOTAL	\$1,343,795.85

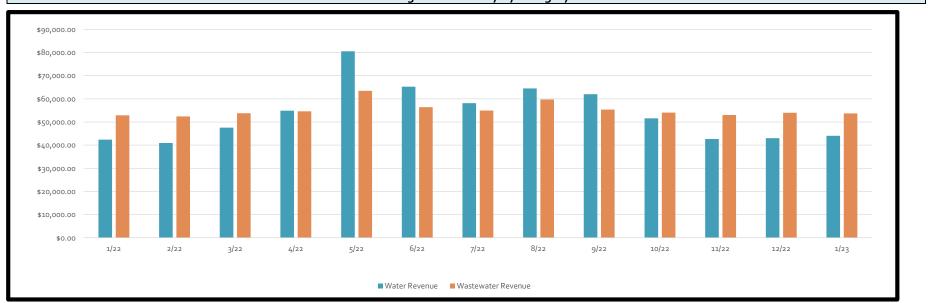
	SEWER LINE REPAIRS	
REPAIR DATE	ADDRESS	COST
Apr-15 19703 FAIF	RWAY ISLAND - C	\$2,860.0
Jun-15 20019 SWI	EETGUM FOREST - C	\$4,083.2
Jun-15 7803 LAKE	MIST - C	\$3,085.0
Oct-15 GOLF COL	IRSE STORM LINE	\$9,459,6
Nov-15 20314 ALL	EGRO SHORES - C	\$5,720.3
Nov-15 20511 PER	RYOAK - C	\$3,025.0
Oct-15 8307 REBA	AWOOD - C	\$8,307.7
Nov-15 8218 AMB	ER COVE - I	\$2,731.4
Dec-15 20014 EIG	HTEENTH FAIRWAY - C	\$37,580.5
Nov-15 20014 EIGI	HTEENTH FAIRWAY - C	\$3,200.8
Jun-16 LIFT STAT	ION 1	\$2,453.9
Jun-16 PURCHAS	ED 18" CHECK VALVE	\$14,522.3
Jun-16 8307 REBA	AWOOD - I	\$3,090.5
Jul-16 7907 PINE	GREEN - I	\$2,223.1
Jul-16 GIS Survey		\$5,780.0
Aug-16 GIS Survey		\$7,760.0
Sep-16 GIS Survey		\$2,760.0
Jan-17 8314 BUNH		\$3,502.4
Jan-17 20303 SPC		\$2,626.8
Feb-17 19706 FAIF		\$4,876.6
Mar-17 20303 SPC		\$2,531.2
Feb-17 8314 BUNF		\$2,750.0
	SCOCITA SHORES - C	\$2,750.0
May-17 20303 SPC		\$2,026.2
Aug-17 21219 KIN		\$6,100.0
Aug-17 21219 KIN		\$4,535.5
Dec-17 8318 BUNK		\$38,222.1
May-18 8731 PINE		\$9,578.1
Aug-18 8743 PINE		\$5,679.0
Jan-19 SUNNY SH		\$7,579.1
May-19 21219 KIN		\$8,863.2
	IORES;COUNTRY CLUB	\$59,876.3
Jun-19 COUNTRY	CLUB	\$6,291.9
Aug-18 TWELFTH	FAIRWAY;FAIRWAY ISLAND	\$4,988.5
	AREA - TV STORM LINES	\$3,834.3
	S PLACE - SEWER MAIN	\$68,934.4
Nov-19 7927 FM 1		\$4,380.7
Oct-20 8338 BUNF		\$2,735.1
Dec-20 8006 FM 1		\$3,698.9
Jan-21 8415 PINE		\$4,245.4
Jan-21 20402 PER		\$4,371.3
Mar-21 8730 TIMB		\$3,310.6
Mar-21 7625 FM 19		\$14,305.9
Feb-22 7903 PINE Dec-22 19903 SWI	EETGUM FOREST - I	\$7,069.2 \$2,458.7
TOTAL		\$410,766.1



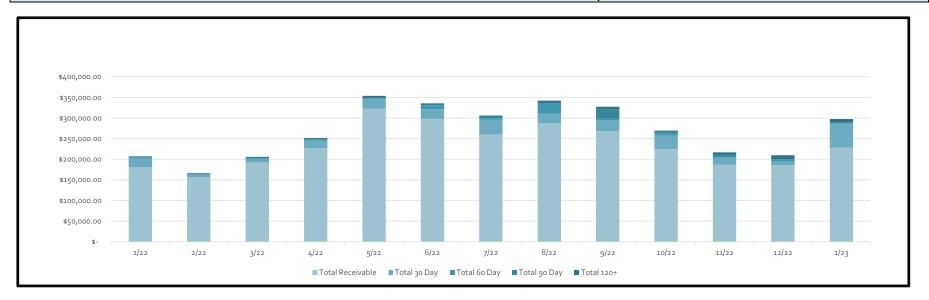
### **Billing Summary**

Description	Feb-22	Feb-23
Number of Accounts Billed	1934	1930
Avg Water Use for Accounts Billed in gallon	10,312	10,871
Total Billed	\$ 172,629	\$ 179 <b>,</b> 960
Total Aged Receivables	\$ 7,793	\$ 48 <b>,</b> 606
Total Receivables	\$ 180,422	\$ 228,566

### 12 Billing Month History by Category



### 12 Month Accounts Receivable and Collections Report



Date	Total Receivable	Total 30 Day	Total 6o Day	Total 90 Day	Total 120+
1/22	\$ 180,421.54	\$ 21,596.49	\$ 2,986.42	\$ 740.14	\$ 1,246.80
2/22	\$ 156,160.62	\$ 6,017.91	\$ 1,750.41	\$ 1,084.32	\$ 1,536.14
3/22	\$ 192,473.63	\$ 7,205.33	\$ 3,305.18	\$ 1,000.62	\$ 2,072.28
4/22	\$ 226,969.93	\$ 17,952.56	\$ 2,588.04	\$ 2,089.32	\$ 2,296.91
5/22	\$ 323,344.07	\$ 22,216.59	\$ 2,849.37	\$ 1,600.40	\$ 3,740.43
6/22	\$ 298,018.91	\$ 23,393.81	\$ 9,693.69	\$ 1,869.64	\$ 2,623.96
7/22	\$ 260,407.34	\$ 36,144.76	\$ 3,347.07	\$ 3,858.11	\$ 2,373.06
8/22	\$ 287,224.72	\$ 24,032.20	\$ 23,078.89	\$ 2,203.78	\$ 5,816.61
9/22	\$ 268,345.93	\$ 26,421.06	\$ 4,508.82	\$ 22,174.29	\$ 5,874.63
10/22	\$ 225,099.36	\$ 31,981.64	\$ 6,400.34	\$ 3,300.67	\$ 2,873.28
11/22	\$ 187,223.92	\$ 16,911.93	\$ 2,773.61	\$ 4,376.50	\$ 5,614.98
12/22	\$ 185,781.42	\$ 8,748.44	\$ 3,902.71	\$ 2,066.32	\$ 9,241.00
1/23	\$ 228,566.13	\$ 56,198.94	\$ 2,577.93	\$ 2,466.82	\$ 7,900.50

Board Consideration to Write Off	\$0.00	
Board Consideration Collections	\$4,595.68	2/15/2023
Delinquent Letters Mailed	131	2/6/2023
Delinquent Tags Hung	37	2/21/2023
Disconnects for Non Payment	13	2/27/2023



### Water Production and Quality

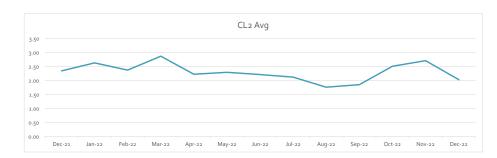
### Water Quality Report -Disinfection Monitoring

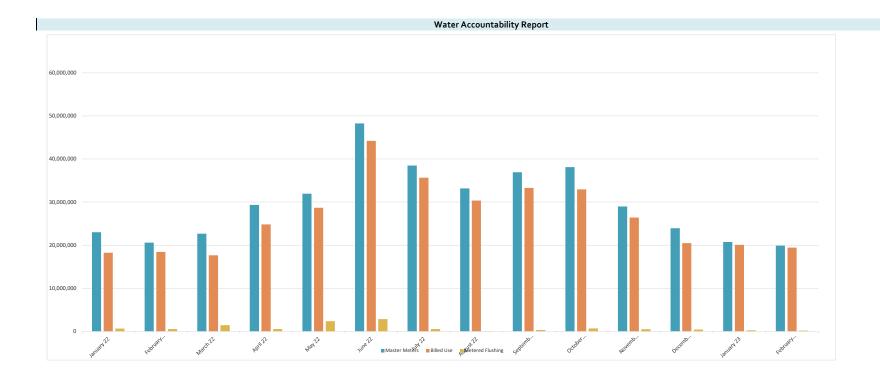
Current Annual Avg

2.30

Date	CL <sub>2</sub> Avq
Dec-21	2.34
Jan-22	2.63
Feb-22	2.37
Mar-22	2.87
Apr-22	2.22
May-22	2.29
Jun-22	2.21
Jul-22	2.12
Aug-22	1.76
Sep-22	1.85
Oct-22	2.51
Nov-22	2.71

Dec-22





### Water Accountability Report Historical

	Water Accountability Report Historical										
Month	Read Date	Number of Connections	Calendar Month Pumped	Master Meters	Billed Use	Master Meters - Billed Use,	Master Meters - Billed Use / Billed Use, %	Metered Flushing	Gal.s Loss (-)	Accounted For %	Non Metered Water
Jan-22	1/26/22	1946	23,944,000	22,984,000	18,237,000	4,747,000	20.65%	656,000	3,531,250	85%	559,750
Feb-22	2/24/22	1948	20,956,000	20,571,000	18,438,000	2,133,000	10.37%	546,500	592,000	97%	994,500
Mar-22	3/25/22	1949	26,148,000	22,649,000	17,654,000	4,995,000	22.05%	1,406,750	1,733,200	92%	1,855,050
Apr-22	4/26/22	1950	29,282,000	29,342,000	24,799,000	4,543,000	15.48%	540,000	3,349,500	89%	653,500
May-22	5/26/22	1950	35,163,000	31,947,000	28,667,000	3,280,000	10.27%	2,349,000	829,000	97%	102,000 *.
Jun-22	6/28/22	1950	46,051,000	48,228,000	44,177,000	4,051,000	8.40%	2,817,000	1,216,000	97%	18,000
Jul-22	7/27/22	1950	43,068,000	38,476,000	35,668,000	2,808,000	7.30%	549,000	(129,500)	100%	2,388,500 *
Aug-22	8/24/22	1951	35,237,000	33,154,000	30,345,000	2,809,000	8.47%	46,500	2,529,500	92%	233,000
Sep-22	9/27/22	1953	36,320,000	36,928,000	33,285,000	3,643,000	9.87%	324,000	3,316,750	91%	2,250
Oct-22	10/27/22	1952	38,346,000	38,117,000	32,933,000	5,184,000	13.60%	670,500	2,113,500	94%	2,400,000
Nov-22	11/30/22	1952	25,683,000	28,984,000	26,405,000	2,579,000	8.90%	493,000	2,086,000	93%	0
Dec-22	12/29/22	1951	26,223,000	23,941,000	20,454,000	3,487,000	14.56%	436,500	2,426,500	90%	624,000
Jan-23	1/27/23	1951	23,085,000	20,732,000	20,045,000	687,000	3.31%	249,500	363,500	98%	74000
Feb-23	2/24/23	1952	21,263,000	19,872,000	19,438,000	434,000	2.18%	152,500	(526,500)	103%	808,000

\*Added 479,000 to billed for 132-01993-00

\*Sold 60,000 gals to HC151 on 07/17/2022

### HC 132 Pymts for 1/1/22 - 1/31/22

				HC 1	32 Pymts for 1/1	122 - 1/31/22			
Web - CC	CC ACH	CC Instapay	IVR - CC	Web - Eck	Instapay - Eck	Bank ACH	IVR - Eck	Uscan	Ureceivables
245	157	45	36	80	5	476	53	344	354
				HC 13	2 Pymts for 2/1	/22 - 2/28/22	Total Pay	yments	1795
Web - CC		CC Instapay	IVR - CC		Instapay - Eck	Bank ACH	IVR - Eck	Uscan	Ureceivables
236	164	28	34	79 HC 13	10 32 Pymts for 3/1	482 /22 - 3/31/22	51 Total Pay	372 yments	350 1806
Web - CC	CC ACH	CC Instapay	IVR - CC		Instapay - Eck	Bank ACH	IVR - Eck	Uscan	Ureceivables
239	157	39	41	89	11	483	49	393	352
				HC 13	2 Pymts for 4/1	/22 - 4/30/22	Total Pay	yments	1853
Web - CC	CC ACH	CC Instapay	IVR - CC		Instapay - Eck	Bank ACH	IVR - Eck	Uscan	Ureceivables
225	161	31	31	88	6	484	48	349	343
				HC 13	2 Pymts for 5/1	/22 - 5/31/22	Total Pay	yments	1766
Web - CC	CC ACH	CC Instapay	IVR - CC		Instapay - Eck	Bank ACH	IVR - Eck	Uscan	Ureceivables
231	164	39	26	85	9	490	49	361	342
					2 Pymts for 6/1		Total Pay	yments	1796
Web - CC	CC ACH	CC Instapay	IVR - CC		Instapay - Eck		IVR - Eck	Uscan	Ureceivables
252	161	44	48	107	6	492	50	333	359
				HC 1	32 Pymts for 7/1	/22 - 7/31/22	Total Pay	yments	1852
Web - CC	CC ACH	CC Instapay	IVR - CC	Web - Eck	Instapay - Eck	Bank ACH	IVR - Eck	Uscan	Ureceivables
280	169	40	35	90	10	494	49	336	353
				HC 13	2 Pymts for 8/1	/22 - 8/31/22	Total Pay	yments	1856
Web - CC	CC ACH	CC Instapay	IVR - CC	Web - Eck	2 Pymts for 8/1	Bank ACH	IVR - Eck	Uscan	Ureceivables
Web - CC 211	CC ACH 163	CC Instapay 41	IVR - CC 33						
211	163	41	33	<b>Web - Eck</b> 88 HC 13	Instapay - Eck 7 2 Pymts for 9/1	Bank ACH 498 /22 - 9/30/22	IVR - Eck 53 Total Pay	Uscan 360 yments	Ureceivables 358 1812
211 Web - CC	163	41 CC Instapay	33 IVR - CC	Web - Eck 88 HC 13 Web - Eck	Instapay - Eck 7 2 Pymts for 9/1 Instapay - Eck	Bank ACH 498 /22 - 9/30/22 Bank ACH	IVR - Eck 53 Total Pay	Uscan 360 yments Uscan	Ureceivables 358 1812 Ureceivables
211	163	41	33	Web - Eck 88 HC 13 Web - Eck 89	Instapay - Eck 7 2 Pymts for 9/1	Bank ACH 498 /22 - 9/30/22 Bank ACH 501	IVR - Eck 53 Total Pay	Uscan 360 yments Uscan 326	Ureceivables 358 1812
211 Web - CC 237 Web - CC	163  CC ACH 172  CC ACH	CC Instapay 42 CC Instapay	IVR - CC	Web - Eck   88	Instapay - Eck  2 Pymts for 9/1  Instapay - Eck  10  Pymts for 10/1  Instapay - Eck	Bank ACH 498  /22 - 9/30/22  Bank ACH 501  /22 - 10/31/22  Bank ACH	IVR - Eck 53 Total Pay IVR - Eck 52 Total Pay	Uscan 360 yments Uscan 326 yments	Ureceivables 358 1812 Ureceivables 342 1802 Ureceivables
211 Web - CC 237	163 CC ACH	41 CC Instapay 42	33 IVR - CC 31	Web - Eck   89   HC 132	Instapay - Eck 7 2 Pymts for 9/1 Instapay - Eck 10 Pymts for 10/1	Bank ACH 498  /22 - 9/30/22  Bank ACH 501  /22 - 10/31/22	IVR - Eck 53 Total Pay IVR - Eck 52 Total Pay	Uscan 360 yments Uscan 326 yments	Ureceivables  1812  Ureceivables  342  1802
211 Web - CC 237 Web - CC	163  CC ACH 172  CC ACH	CC Instapay 42 CC Instapay	33 IVR - CC 31 IVR - CC 36	Web - Eck	Instapay - Eck  2 Pymts for 9/1 Instapay - Eck  10 Pymts for 10/1 Instapay - Eck 6	Bank ACH 498  /22 - 9/30/22  Bank ACH 501  /22 - 10/31/22  Bank ACH 501	IVR - Eck 53 Total Pay IVR - Eck 52 Total Pay IVR - Eck 50 Total Pay	Uscan 360 yments  Uscan 326 yments  Uscan 326	Ureceivables 358 1812 Ureceivables 342 1802 Ureceivables
211  Web - CC  237  Web - CC  237	163  CC ACH 172  CC ACH 167	CC Instapay 42 CC Instapay 42 CC Instapay	33  IVR - CC  31  IVR - CC  36	Web - Eck   88	Instapay - Eck 7 2 Pymts for 9/1 Instapay - Eck 10 Pymts for 10/1 Instapay - Eck 6	Bank ACH 498  /22 - 9/30/22  Bank ACH 501  /22 - 10/31/22  Bank ACH 501  /22 - 11/30/22  Bank ACH Bank ACH	IVR - Eck 53 Total Pay IVR - Eck 52 Total Pay IVR - Eck 50 Total Pay	Uscan 360  yments  Uscan 326  yments  Uscan 340  yments  Uscan	Ureceivables  358  1812  Ureceivables  342  1802  Ureceivables  338  1811  Ureceivables
211  Web - CC  237  Web - CC  237	163  CC ACH 172  CC ACH 167	CC Instapay 42 CC Instapay 42	33 IVR - CC 31 IVR - CC 36	Web - Eck	Instapay - Eck  2 Pymts for 9/1 Instapay - Eck  10 Pymts for 10/1 Instapay - Eck 6	Bank ACH 498  /22 - 9/30/22  Bank ACH 501  /22 - 10/31/22  Bank ACH 501  /22 - 11/30/22	IVR - Eck 53 Total Pay IVR - Eck 52 Total Pay IVR - Eck 50 Total Pay	Uscan 360 yments  Uscan 326 yments  Uscan 340 yments	Ureceivables 358 1812 Ureceivables 342 1802 Ureceivables 338 1811
211  Web - CC  237  Web - CC  237	163  CC ACH 172  CC ACH 167	CC Instapay 42 CC Instapay 42 CC Instapay	33  IVR - CC  31  IVR - CC  36	Web - Eck   89	Instapay - Eck  2 Pymts for 9/1 Instapay - Eck  10 Pymts for 10/1 Instapay - Eck 6	Bank ACH 498  /22 - 9/30/22  Bank ACH 501  /22 - 10/31/22  Bank ACH 501  /22 - 11/30/22  Bank ACH 505	IVR - Eck 53 Total Pay IVR - Eck 52 Total Pay IVR - Eck 50 Total Pay	Uscan 360 yments  Uscan 326 yments  Uscan 340 yments  Uscan 340 yments	Ureceivables  358  1812  Ureceivables  342  1802  Ureceivables  338  1811  Ureceivables
Web - CC 237  Web - CC 237  Web - CC 211	163  CC ACH 172  CC ACH 167  CC ACH 166	CC Instapay 42 CC Instapay 42 CC Instapay 33	33  IVR - CC  31  IVR - CC  36  IVR - CC	Web - Eck   89	Instapay - Eck  2 Pymts for 9/1  Instapay - Eck  10  Pymts for 10/1  Instapay - Eck  6  Pymts for 11/1  Instapay - Eck  7	Bank ACH  498  /22 - 9/30/22  Bank ACH  501  /22 - 10/31/22  Bank ACH  501  /22 - 11/30/22  Bank ACH  505  /22 - 11/30/22  Bank ACH  508	IVR - Eck 53 Total Pay  IVR - Eck 52 Total Pay  IVR - Eck 50 Total Pay  IVR - Eck 30 Total Pay	Uscan 360 yments  Uscan 326 yments  Uscan 340 yments  Uscan 245 yments	Ureceivables  1812  Ureceivables  342  1802  Ureceivables  338  1811  Ureceivables  310  1621  Ureceivables
211  Web - CC 237  Web - CC 237	CC ACH 172  CC ACH 167  CC ACH 166	CC Instapay 42 CC Instapay 42 CC Instapay 33	33  IVR - CC 31  IVR - CC 36	Web - Eck   89	Instapay - Eck 7 2 Pymts for 9/1 Instapay - Eck 10 Pymts for 10/1 Instapay - Eck 6 Pymts for 11/1 Instapay - Eck 7	Bank ACH 498  /22 - 9/30/22  Bank ACH 501  /22 - 10/31/22  Bank ACH 501  /22 - 11/30/22  Bank ACH 505	IVR - Eck 53 Total Pay IVR - Eck 52 Total Pay IVR - Eck 50 Total Pay IVR - Eck 30 Total Pay	Uscan 360 yments  Uscan 326 yments  Uscan 340 yments  Uscan 245 yments	Ureceivables   358
Web - CC 237  Web - CC 237  Web - CC 211  Web - CC 270	CC ACH 172  CC ACH 167  CC ACH 166	CC Instapay 42 CC Instapay 42 CC Instapay 33 CC Instapay 57	33  IVR - CC  31  IVR - CC  36  IVR - CC  35	Web - Eck   88	Instapay - Eck  2 Pymts for 9/1 Instapay - Eck  10 Pymts for 10/1 Instapay - Eck  6 Pymts for 11/1 Instapay - Eck  7 Pymts for 11/1 Instapay - Eck  2 Pymts for 11/1	Bank ACH 498   22 - 9/30/22   23 - 9/30/22   24 - 10/31/22   25 - 10/31/22   26 - 11/30/22   27 - 11/30/22   28 - 11/30/22   28 - 11/30/22   29 - 11/30/22   20 - 11/30/22   20 - 11/30/22   20 - 11/30/22   20 - 11/30/22   20 - 11/30/22   20 - 11/30/22	IVR - Eck 52 Total Pay IVR - Eck 52 Total Pay IVR - Eck 50 Total Pay IVR - Eck 30 Total Pay IVR - Eck 30 Total Pay	Uscan 360  yments  Uscan 326  yments  Uscan 340  yments  Uscan 245  yments  Uscan 402  yments	Ureceivables   358
Web - CC   237   Web - CC   237   Web - CC   211   Web - CC   270   Web - CC   Web - CC   270   Web - CC   Web - CC   270   Web - CC   270	CC ACH 172  CC ACH 167  CC ACH 166  CC ACH 166	CC Instapay 42 CC Instapay 42 CC Instapay 33 CC Instapay 57	33  IVR - CC  31  IVR - CC  36  IVR - CC  35	Web - Eck   88	Instapay - Eck  2 Pymts for 9/1 Instapay - Eck  10 Pymts for 10/1 Instapay - Eck  7 Pymts for 11/1 Instapay - Eck  10 Pymts for 11/1 Instapay - Eck  2 Pymts for 11/1 Instapay - Eck  10 Pymts for 11/1 Instapay - Eck  10 Pymts for 11/1	Bank ACH  498  /22 - 9/30/22  Bank ACH  501  /22 - 10/31/22  Bank ACH  501  /22 - 11/30/22  Bank ACH  505  /22 - 11/30/22  Bank ACH  505  /23 - 01/31/23  Bank ACH	IVR - Eck 53 Total Pay IVR - Eck 52 Total Pay IVR - Eck 50 Total Pay IVR - Eck 30 Total Pay IVR - Eck 39 Total Pay	Uscan 360  yments  Uscan 326  yments  Uscan 340  yments  Uscan 245  yments  Uscan 402  yments	Ureceivables   358
Web - CC 237  Web - CC 237  Web - CC 211  Web - CC 270	CC ACH 172  CC ACH 167  CC ACH 166	CC Instapay 42 CC Instapay 42 CC Instapay 33 CC Instapay 57	33  IVR - CC  31  IVR - CC  36  IVR - CC  35	Web - Eck   88	Instapay - Eck  2 Pymts for 9/1 Instapay - Eck  10 Pymts for 10/1 Instapay - Eck  6 Pymts for 11/1 Instapay - Eck  7 Pymts for 11/1 Instapay - Eck  2 Pymts for 11/1	Bank ACH 498   22 - 9/30/22   23 - 9/30/22   24 - 10/31/22   25 - 10/31/22   26 - 11/30/22   27 - 11/30/22   28 - 11/30/22   28 - 11/30/22   29 - 11/30/22   20 - 11/30/22   20 - 11/30/22   20 - 11/30/22   20 - 11/30/22   20 - 11/30/22   20 - 11/30/22	IVR - Eck 52 Total Pay IVR - Eck 52 Total Pay IVR - Eck 50 Total Pay IVR - Eck 30 Total Pay IVR - Eck 30 Total Pay	Uscan 360  yments  Uscan 326  yments  Uscan 340  yments  Uscan 245  yments  Uscan 402  yments	Ureceivables   358

Total Payments

1734

 Web - CC
 CC ACH
 CC Instapa
 IVR - CC
 Web - Eck Instapay - Eck
 Bank ACH
 IVR - Eck
 Uscan
 Ureceivables

 354
 179
 42
 35
 100
 10
 498
 42
 102
 372

 Bank ACH =
 Customers set up for recurring draft with their bank account

 IVR - Eck =
 Customer made a payment by check by phone

 Uscan =
 Customer mailed in payment to PO Box on remit stub

**Ureceivables**: Customer has set up payment through their bank and it is a wire transfer

Walk-in = Customer came in to one of our payment offices and made payment with check, cashiers check or money order

Go Green! Think before you print.

				1					re you print.
Sched#	District	Asset ID	Asset Description	Asset Address	<b>Activity Code</b>	Activity Description	Interval	Last Comp	
10332	HC132	HC132- GRSTRPTINROO FBBQ1	GREASE TRAP TINROOFBBQ: TINROOFBBQ	18918 Town Center Blvd	INGREASCO M	Monthly Grease Trap Inspections - Commercial	3-M	1/25/2023	4/1/2023
3101	HC132	HC132-LS1	Harris County MUD # 132 - Lift Station # 1	8411 Fm 1960 Rd E	PM1YESCN	Annual Electrical System & MCC PM (Electrical)	12-M	4/11/2022	4/1/2023
4673	HC132	HC132-LS1	Harris County MUD # 132 - Lift Station # 1	8411 Fm 1960 Rd E	MTXCCCOM	Cellular Communications Monthly Service Fee	1-M	3/14/2023	4/1/2023
<u>6285</u>	HC132	HC132-LS1	Harris County MUD # 132 - Lift Station # 1	8411 Fm 1960 Rd E	PM6MMCKLV	Six Month Check Valve PM (Mechanical) must verify work type	2-M	2/8/2023	4/1/2023
7308	HC132	HC132-LS1	Harris County MUD # 132 - Lift Station # 1	8411 Fm 1960 Rd E	PM1MGENLD		1-M	2/8/2023	4/1/2023
<u>7057</u>	HC132	HC132-LS1	Harris County MUD # 132 - Lift Station # 1	8411 Fm 1960 Rd	PMLSCLEAN	Lift Station Cleanup	1-M	12/20/2022	4/1/2023
3102	HC132	HC132-LS2	Harris County MUD # 132 - Lift Station # 2	7603 Kings River	PM1YESCN	Annual Electrical System & MCC PM (Electrical)	12-M	4/1/2022	4/1/2023
7309	HC132	HC132-LS2	Harris County MUD # 132 - Lift Station # 2	7603 Kings River Pt	PM1MGENLD	One Month Generator Load Test PM (Mechanical) must verify	1-M	2/13/2023	4/1/2023
7058	HC132	HC132-LS2	Harris County MUD # 132 - Lift Station # 2	7603 Kings River	PMLSCLEAN	Lift Station Cleanup	6-M	10/6/2022	4/1/2023
3103	HC132	HC132-LS3	Harris County MUD # 132 - Lift Station # 3	21310 Atascocita Point Dr	PM1YESCN	Annual Electrical System & MCC PM (Electrical)	12-M	4/1/2022	4/1/2023
<u>7310</u>	HC132	HC132-LS3		21310 Atascocita Point Dr	PM1MGENLD	One Month Generator Load Test PM (Mechanical) must verify	1-M	2/13/2023	4/1/2023
<u>7059</u>	HC132	HC132-LS3	Harris County MUD # 132 - Lift Station # 3	21310 Atascocita Point Dr	PMLSCLEAN	Lift Station Cleanup	6-M	10/6/2022	4/1/2023
<u>7311</u>	HC132	HC132-WP1	Harris County MUD # 132 - Water Plant # 1	8502 Rebawood Dr	PM1MGENLD	One Month Generator Load Test PM (Mechanical) must verify work type	1-M	2/15/2023	4/1/2023
3104	HC132	HC132-WP1	Harris County MUD # 132 - Water Plant # 1	8502 Rebawood Dr	PM1YESCN	Annual Electrical System & MCC PM (Electrical)	12-M	4/13/2022	4/1/2023
3291	HC132	HC132-WP1	Harris County MUD # 132 - Water Plant # 1	8502 Rebawood Dr	PM1YBLESY S	Annual Bleach System PM (Chlorination) must verify work type	12-M	4/8/2022	4/1/2023
<u>4676</u>	HC132	HC132-WP1	Harris County MUD # 132 - Water Plant # 1	8502 Rebawood Dr	MTXCCCOM	Cellular Communications Monthly Service Fee	1-M	3/14/2023	4/1/2023
3292	HC132	HC132-WP2	Harris County MUD # 132 - Water Plant # 2	19441 W Lake Houston Pkwy	PM1YBLESY S	Annual Bleach System PM (Chlorination) must verify work type	12-M	4/8/2022	4/1/2023
<u>3105</u>	HC132	HC132-WP2	Harris County MUD # 132 - Water Plant # 2	19441 W Lake Houston Pkwy	PM1YESCN	Annual Electrical System & MCC PM (Electrical)	12-M	4/15/2022	4/1/2023
7312	HC132	HC132-WP2	Harris County MUD # 132 - Water Plant # 2	19441 W Lake Houston Pkwy	PM1MGENLD	One Month Generator Load Test PM (Mechanical) must verify work type	1-M	2/9/2023	4/1/2023
<u>1394</u>	HC132	HC132-LS1	Harris County MUD # 132 - Lift Station # 1	8411 Fm 1960 Rd E	PM3MADLR	Three Month Communication & Alarm System PM (Electrical)	3-M	2/8/2023	5/1/2023
<u>1395</u>	HC132	HC132-LS2	Harris County MUD # 132 - Lift Station # 2	7603 Kings River Pt	PM3MADLR	Three Month Communication & Alarm System PM (Electrical)	3-M	2/13/2023	5/1/2023
1396	HC132	HC132-LS3	Harris County MUD # 132 - Lift Station # 3	21310 Atascocita Point Dr	PM3MADLR	Three Month Communication & Alarm System PM (Electrical)	3-M	2/13/2023	5/1/2023
1397	HC132	HC132-WP1	Harris County MUD # 132 - Water Plant # 1	8502 Rebawood Dr	PM3MADLR	Three Month Communication & Alarm System PM (Electrical)	3-M	2/15/2023	5/1/2023
<u>1398</u>	HC132	HC132-WP2	Harris County MUD # 132 - Water Plant # 2	19441 W Lake Houston Pkwy	PM3MADLR	Three Month Communication & Alarm System PM (Electrical)	3-M	2/9/2023	5/1/2023

Harris County Municipal Utility District No. 132						
DISPOSITION	NUMBER OF CALLS	PERCENTAGE				
Account Updates	23	20.72%				
Adjustment Requests	1	0.90%				
Billing Inquiries/Disputes	37	33.33%				
Board Related Questions	1	0.90%				
Call Back no Answer	3	2.70%				
Cancel Service	6	5.41%				
Delinquency	16	14.41%				
Other Dept	1	0.90%				
Payment	8	7.21%				
Payment Plan	0	0.00%				
Portal Assistance	0	0.00%				
Service Problem	1	0.90%				
Smart Meter Inquiries	0	0.00%				
Start Service	13	11.71%				
TAP	0	0.00%				
Trash Inquiry	1	0.90%				
Vacant lock0off/Vacant with Usage	0	0.00%				
Water Quality Concern	0	0.00%				
Work Order	0	0.00%				
TOTAL	111	100.00%				

Sample	PWSID	PWS Name	Sample Site	County	Collection	Collection	Collector	Analysis	System	Sample	Source	Chlorine	Total	E. coli
ID	PWSID	PWS Name	Sample Site	County	Date	Time	Collector	Time	Type	Туре	Source	mg/L	Coliform	E. COII
2230380	1010616	HC MUD 132	7722 Twelth Fairway	Harris	02/02/23	13:48	RD	19:20	Public	Distribution	Well	1.95	not found	not found
2230381	1010616	HC MUD 132	20327 Sunny Shore	Harris	02/02/23	13:56	RD	19:20	Public	Distribution	Well	1.52	not found	not found
2230382	1010616	HC MUD 132	20335 Atascocita Shores	Harris	02/02/23	14:03	RD	19:20	Public	Distribution	Well	1.93	not found	not found
2230383	1010616	HC MUD 132	8726 Timberviw	Harris	02/02/23	14:15	RD	19:20	Public	Distribution	Well	1.87	not found	not found
2230384	1010616	HC MUD 132	19519 Nehoc	Harris	02/02/23	14:23	RD	19:20	Public	Distribution	Well	1.73	not found	not found
2232508	1010616	HC MUD 132	7722 Twelth Fairway	Harris	02/16/23	10:48	RD	18:40	Public	Distribution	Well	2.50	not found	not found
2232509	1010616	HC MUD 132	Woods on Fairway 16	Harris	02/16/23	10:55	RD	18:40	Public	Distribution	Well	2.30	not found	not found
2232510	1010616	HC MUD 132	19603 Gamble Oak	Harris	02/16/23	11:03	RD	18:40	Public	Distribution	Well	2.20	not found	not found
2232511	1010616	HC MUD 132	19619 Autumn Creek	Harris	02/16/23	11:10	RD	18:40	Public	Distribution	Well	2.50	not found	not found
2232521	1010616	HC MUD 132	7068 FM 1960 24 Fitness	Harris	02/16/23	12:26	RD	18:40	Public	Distribution	Well	2.30	not found	not found



### **ENGINEER'S REPORT**

**Date:** March 16, 2023

**To:** Harris County MUD No. 132 Board of Directors

From: Nicholas N. Bailey, P.E.

BGE, Inc.

8. Approve Engineer's Report:

a. Annual Tank Evaluations: Update

Tank	Next	Age/Last	Comments
	Evaluation	Recoat	
WP2 welded GST	Mar-23	2011/2022	2022: Full rehab completed in early 2022.
WP1 HPT1	Aug-23	1997/2018	2022: Exterior only. Good overall condition.
WP1 HPT3	Aug-23	2010/2018	2022: Exterior only. Good overall condition.
WP1 bolted GST	Aug-23	1996/2018	2022: Exterior and interior. Fair overall condition.
			No corrective action recommended at this time.
WP2 HPT1	Oct-23	2014	2022: Exterior only. Fair overall condition. No
			corrective action recommended at this time.
WP1 HPT2	Mar-23	1998/2022	2022: Full rehab completed in early 2022.
WP2 bolted GST	Oct-23	1994/Unknown	2022: Overall fair exterior condition with mild
			corrosion present. Exterior inspection only.
WP1 welded GST	Sept-23	2010	2022: Exterior and interior. Fair overall condition.
			No corrective action recommended at this time.
WP2 HPT2	May-23	2019	2022: Exterior only. Good overall condition.

We have now begun the 2023 tank inspections and will have reports with updates next month.

Engineer's Report Harris County MUD No. 132 March 16, 2023 Page 2 of 3

### b. Capital Improvement Projects:

### i. Waterline Replacement, Phase 3: ACTION ITEM

The contractor, G&A Boring Direccional, LLC, Inc, continues pipe installation on the project. We are presenting and recommending approval of Pay Estimate No. 2 in the amount of \$106,956.00 (copy attached).

The scope of Phase 3 includes Pinehurst of Atascocita Section 1, Pinehurst of Atascocita Section 9, and Golf Villas of Atascocita (Pinehurst of Atascocita Section 3, Reserve A). We have revised the construction plans to remove the two waterline interconnect tie-ins with HCMUD151 in Pinehurst of Atascocita Section 1 as discussed previously.

### ii. Waterline Replacement, Phase 4: Update

We are now addressing agency review comments on the Phase 4 waterline replacement project. Phase 4 will fill in the remaining areas between the first three phases and will have a similar quantity of waterline replacement as Phase 3.

The scope of Phase 4 includes Pinehurst of Atascocita Section 7, Pinehurst of Atascocita Section 11, Atascocita Shores Section 3, and Atascocita Shores Section 5.

### iii. Lift Station No. 1 Site Improvements: ACTION ITEM

The contractor, C3 Constructors, LLC, is substantially complete with the project. We are still in discussions with the contractor and reviewing options regarding the color of the new brick compared to existing brick. Last month, we presented Pay Estimate No. 3 in the amount of \$36,697.50, and this month, we are presenting and recommending approval of Pay Estimate No. 4 in the amount of \$8,550.00, which covers installation of the new gate.

### iv. Drainage Channel Culvert Crossing near Point Hole 2: ACTION ITEM

Construction is complete on the project. We are presenting and recommending approval of an invoice in the amount of \$118.75 to Ninyo & Moore for construction materials testing services (copies attached).

As discussed at last month's meeting, we will continue to evaluate drainage and culvert improvements downstream of this new culvert crossing.

Engineer's Report Harris County MUD No. 132 March 16, 2023 Page 3 of 3

v. Pine Green Lane Sanitary Sewer Replacement: Update

The Notice to Proceed was issued to the contractor, Bull-G Construction, LLC, on January 23. They have started construction and expect to be finished in a couple of weeks. We do not have a pay estimate to present at this month's meeting.

The purpose of the project is to address multiple sags in the back-of-lot sanitary sewer line, which over time are causing clogs. The design includes a new, deeper sanitary sewer line in this area that can be installed via trenchless construction, with relatively minor impact on the surface.

### Additional Drainage Areas: Update

Below is our list of areas of potential drainage improvements:

- 1. Drainage Channel Outfall to Atascocita Shores We have provided the exhibit with additional survey topo shots of the drainage channel to Eric Heppen of Harris County Precinct 3, and we are now awaiting further feedback. The goal is to continue the dialogue regarding a possible partnership on improvements to the drainage channel.
- c. Atascocita Joint Operations Board: Update

The board has not met since last month. The WWTP rehabilitation project is under construction.

- d. Development Plan Reviews: No Update
- e. Review and Authorize Capacity Commitments: No Update

### **ACTION ITEMS:**

- 1. Approve Pay Estimate No. 2 for Waterline Replacement, Phase 3.
- 2. Review and consider approval of Pay Estimate No. 3 and Pay Estimate No. 4 for Lift Station No. 1 Site Improvements.
- 3. Approve Invoice to Ninyo & Moore for Drainage Channel Culvert Crossing near Point Hole 2.



March 6, 2023

Harris County MUD No. 132 c/o Myrtle Cruz Inc 3401 Louisiana Street, Suite 400 Houston, Texas 77002

Attention: Karrie Kay

Re: Pay Estimate No. 2
Harris County MUD 132
Waterline Replacement Phase 3
BGE Job No. 8552-00

Dear Ms. Kay:

Enclosed herewith is Pay Estimate No. 2 from G&A Boring Direccional, LLC for work performed on the referenced project for the period indicated. I have reviewed the quantities completed and submitted for payment, and recommend that this estimate be processed for payment. The enclosed estimate is for your further handling and processing.

Should you have any questions regarding this pay estimate, please contact me at 281-558-8700.

Sincerely,

Gary L. Goessler, PE Project Manager, Construction Management TBPE Registration No. F-1046

cc: Guadalupe Gonzalez – G&A Boring Direccional, LLC
Kathleen Ellison – Norton Rose Fulbright US LLP
Jane Maher – Norton Rose Fulbright US LLP
Nick Bailey, PE – BGE
Kyle Adams, PE – BGE

### Waterline Replacement Phase 3

Contractor: G&A Boring Direccional, LLC

Houston, Texas 77093

10414 Peach Street

Harris County MUD No. 132	c/o Myrtle Cruz Inc	3401 Louisiana Street, Suite 400	Houston, Texas 77002
Owner:			

Karrie Kay	
Attention:	

Attention:	Хап	Karrie Kay	Attention:	Guadalupe Gonzalez
Pay Estimate No.	2		BGE Job No.	8552-00
Original Contract Amount:	69	2,421,293.15	Estimate Period:	02/01/23 - 02/28/23
Change Orders:	€9	3 <b>*</b>	Contract Date:	January 23, 2023
Current Contract Amount:	€9	2,421,293.15	Notice to Proceed:	January 24, 2023
Completed to Date:	€9	276,832.61	Contract Time:	270 Calendar
Retainage 10%	₩	27,683.26	Time Charged:	36 Calendar
Balance:	€9	249,149.35	Approved Extensions:	0 Calendar
Less Previous Payments:	↔	142,193.35	Time Remaining:	234 Calendar
Current Payment Due:	€9	106,956.00		

270 Calendar Days

36 Calendar Days

0 Calendar Days

234 Calendar Days

Recommended for Approval:

Gary L. Goessler, PE

Project Manager, Construction Management TBPE Registration No. F-1046

GandA Boring Direccional, LLC

	Pay Estimate No. 2					-		•		
ltem	m Description	Contract Unit Quantity	Unit Price	Amount	Completed This Period Th	Amount This Period	Previous Period	Previous Amount	Total Completed	Total
3	UNIT A: BASE BID ITEMS									
€	Mobilization; Demobilization; Bonds; Insurance	1.00 LS \$	114,390,15 \$	114,390.15	0.00 \$		\$ 52.0	85,792.61	0.75 \$	85,792.61
2	Furnish, Install and Maintain Traffic Control Devices and appurtenances, in accordance with the Texas Manual on Uniform Traffic Control Devices (Latest Edition)	1.00 LS \$	5,000.00 \$	5,000,00	0.00	n#n	\$ 00.0	3.0	0.00 \$	•
69	Site Restoration Including Replacement of Traffic Signs, Irrigation Systems, Remove and Replace Fence, etc.	1.00 LS \$	12,000.00 \$	12,000.00	0.00 \$	139	00.0	D#	0.00 \$	)( <b>0</b> ))
4.	C900-DR18 (class 235) Restrained Joint P.V.C. Water Line (all depths), Trenchless Installation, (including, bends, wyes, crosses, plugs and clamps, reducers and tees):									
	a. 4" Pipe	1,058.00 LF \$	30.00 \$	31,740.00	0.00 \$		\$ 00.0	ĸ	0.00 \$	٠
	b. 6" Pipe	3,296.00 LF \$	38.00 \$	125,248.00	210.00 \$	7,980.00	0.00 \$	XI.	210.00 \$	7,980.00
	c, 8" Pipe	10,740.00 LF \$	65,00 \$	698,100.00	280.00 \$	18,200.00	\$ 00.0	(10)	280.00 \$	18,200.00
	d. 12" Pipe	5,361.00 LF \$	95.00 \$	509,295.00	\$ 00.089	64,600.00	760.00 \$	72,200.00	1,440.00 \$	136,800.00
	e. 16" Steel Casing (not including pipe)	322.00 LF \$	160.00 \$	51,520.00	45.00 \$	7,200:00	\$ 00.0	×	45.00 \$	7,200.00
	f. 18" Steel Casing (not including pipe)	862.00 LF \$	180.00 \$	155,160.00	39.00 \$	7,020.00	\$ 00.0	•)	39.00 \$	7,020.00
	g. 20" Steel Casing (not including pipe)	554.00 LF \$	210.00 \$	116,340.00	34.00 \$	7,140.00	\$ 00.0	:0 <b>1</b> (0'	34.00 \$	7,140.00
ĸi	Gate Valve and Box: a. 6" Pipe	46.00 EA \$	1,200.00 \$	55,200.00	\$ 00.0	:10	0.00 \$	e	0.00 8	¥č.

GandA Boring Direccional, LLC

Item	л Description	Contract Unit Quantity	Unit Price	Amount	Completed Amount This Period This Period	Previous Previous Period Amount		Total Completed	Total
	b. 8" Pipe	27.00 EA \$	1,800.00 \$	48,600.00	\$ 0.00	\$ 00.0	0	0.00	
	c. 12" Pipe	19.00 EA \$	2,900,00	55,100.00	1.00 \$ 2,900.00	0.00 \$	(00)	1.00 \$	2,900.00
6	Fire Hydrant (including cut-open leads; all depths):	37.00 EA \$	3,800.00	140,600.00	1.00 \$ 3,800.00	\$ 00.0	39	1.00 \$	3,800.00
7.	Cut, Plug and Abandon Existing 12" Waterline, Complete-in- Place, In Accordance with the Plans and Specifications	4.00 EA \$	200.00	2,800.00	\$ 00.0	\$ 00.00	ж	0.00	•
α .	12" Wet Connection, Complete-in-Place, In Accordance with the Plans and Specifications	4,00 EA \$	2,500.00 \$	10,000.00	\$ 00.0	\$ 00.0	<b>K</b>	\$ 00.0	97
ത്	Remove and Dispose of Existing Fire Hydrant	28.00 EA \$	300.00	8,400.00	0.00 <b>\$</b>	00.00	{( <b>0</b> )}	0.00 \$	62
10.	Cut Ex. Valve Risers to be Abandoned Below Grade and Bury	53.00 EA \$	300.00	15,900,00	0.00 \$	\$ 00.0	()•	0.00	50%
<del>L</del> .	2-inch Blow-Off Valve with Box, Complete-in-Place, In Accordance with the Plans and Specifications	5.00 EA \$	1,200.00 \$	6,000.00	0.00 &	\$ 00.0	e	\$ 00.0	¥
12	Plug and Clamp Proposed 4" Waterline, Complete-in-Place, In Accordance with the Plans and Specifications	5,00 EA \$	400.00 \$	2,000.00	\$ 00.0	\$ 00.00	(( <b>4</b> ))	\$ 00.0	190
13.	Single Short Service Replacement Incl. Reconnect To Meter, Complete-in-Place, In Accordance with the Plans and Specifications	102.00 EA \$	800.00	81,600.00	\$ 00.0	\$ 00.0	6	\$ 00:00	**
4.	Long Service Replacement Incl. Reconnect To Meter, Complete-in-Place, In Accordance with the Plans and Specifications	118.00 EA \$	1,200.00 \$	141,600.00	\$ 000	\$ 00.0	(4)	\$ 00.00	(W)
15.	Reconnection to Existing 1" Golf Course Meter at 8139 1/2 17th Green. Complete-in-Place, In Accordance with the Plans and Specifications	1,00 EA \$	1,400.00 \$	1,400.00	9 00°0	0.00	r	<b>⊕</b> 00.0	ŧ

GandA Boring Direccional, LLC

	Pay Estimate No. 2				10	J			,		
ttem Tem	m Description	Contract Quantity	Unit	Unit Price	Amount	Completed A	Amount This Period	Previous Period	Previous Amount	Total Completed	Total
	UNIT A: BASE BID ITEMS - SUBTOTAL			ь	2,387,993,15	& 11	118,840.00	€9	157,992.61	49	276,832.61
	UNIT B: SUPPLEMENTAL BID ITEMS										
<del>-</del>	Remove, Dispose and Replace Reinforced Concrete Pavement (6-inch), with or without asphalt overaly, Incl. Cement Stabilized Subgrade (6-inch) (Minimum Bid \$70/SY)	100.00	\$ ×	70.00 \$	7,000.00	0.00	- 3	0.00 \$	9	\$ 00.00	541
7	Remove, Dispose and Replace Reinforced Concrete Sidewalk (4-inch) (Minimum Bid \$60/SY)	100.00	s ×s	\$ 00.09	6,000.00	\$ 00.0	74	\$ 00.0	Se.	\$ 00.0	( <b>)</b>
ဗ	12"x12" TS&V, Complete-in-Place, In Accordance with the Plans and Specifications	1.00	EA	7,500.00 \$	7,500.00	0.00 \$	•0.	0.00 \$	E	\$ 00°0	į
4.	8"x8" TS&V, Complete-in-Place, In Accordance with the Plans and Specifications	1.00	EA	\$ 00.000,7	7,000,00	\$ 00.0	ű.	0.00	¥	0.00	3
κi	Block Sodding (Minimum Bid \$5/SY)	100.00	\$ ≿	5.00 \$	500.00	0.00 \$	DC.	0.00 \$	EU.	0.00 \$	#15 ****
9	Stage II Inlet Protection Barrier (Minimum Bid \$80/EA)	35.00	EA \$	\$ 00.08	2,800.00	0.00 \$	ú	0.00 \$	Ric	\$ 00.0	<b>9</b>
2	Extra Machine Excavation as Directed by the Engineer, Complete-in-Place, In Accordance with the Plans and Specifications (Minimum Bid \$10/CY)	100.00	<b>\$</b> C≺	10.00	1,000.00	<b>9</b> 00°0	•	\$ 00.00	Œ.	\$ 00.0	Ģ
ထ်	Extra Hand Excavation as Directed by the Engineer, Complete-in-Place, In Accordance with the Plans and Specifications (Minimum Bid \$15/CY)	100.00	<b>\$</b> ≿	15.00	1,500.00	\$°	ä	0.00	Ä	\$ 00.00	ē
	UNIT B: SUPPLEMENTAL BID ITEMS - SUBTOTAL			ь	33,300.00	€	ě	ь	*	₩	)))
	Total Contract Amount:			€9	2,421,293.15						

GandA Boring Direcciona€, LLC

	1									_	
ltem	Description	Contract Quantity	Unit	Unit Price	Amount	Completed This Period	Amount This Period	Previous Period	Previous Amount	Total Completed	Total
Change Order No. 1					; e	v	31	<i>₩</i>	13.835	₩	196
Change Order No. 2				37	() 69	\$ 00.0		0.00	3.	\$ 00.00 \$	8
Change Order No. 3				**	\$	0.00 \$	•	\$ 00:00	*:	\$ 00'0	
Totals:					\$ 2,421,293.15		\$ 118,840.00	•	\$ 157,992.61	€9	\$ 276,832.61



January 31, 2023

Harris County MUD No. 132 c/o Myrtle Cruz Inc 3401 Louisiana Street, Suite 400 Houston, Texas 77002

Attention: Karrie Kay

Re: Pay Estimate No. 3
Harris County MUD 132
Lift Station No. 1 Site Improvements
BGE Job No. 9837-00

### Dear Ms. Kay:

Enclosed herewith is Pay Estimate No. 3 from C3 Constructors, LLC for work performed on the referenced project for the period indicated. I have reviewed the quantities completed and submitted for payment, and recommend that this estimate be processed for payment. The enclosed estimate is for your further handling and processing.

Should you have any questions regarding this pay estimate, please contact me at 281-558-8700.

Sincerely,

Gary L. Goessler, PE Project Manager, Construction Management TBPE Registration No. F-1046

cc: Jay Newberry- C3 Constructors, LLC
Kathleen Ellison - Norton Rose Fulbright US LLP
Jane Maher - Norton Rose Fulbright US LLP
Nick Bailey, PE - BGE
Kyle Adams, PE - BGE

# Lift Station No. 1 Site Improvements

Harris Ccunty MUD No. 132	c/o Myrtle Cruz Inc	3401 Louisiana Street, Suite 400	Houston, Texas 77002
Owner:			

Contractor: C3 Constructors, LLC 502 W. Montgomery # 515 Willis, Texas 77378

200
Korrio Kov
Attontion.

Attention:	Кап	Катіе Кау	Attention:	Jay Newberry
Pay Estimate No.	60		BGE Job No.	9837-00
Original Contract Amount:	69	175,000.00	Estimate Period:	12/16/22 - 01/31/23
Change Orders:	49	21,570.00	Contract Date:	August 11, 2022
Current Contract Amount:	↔	196,570.00	Notice to Proceed:	August 22, 2022
Completed to Date:	G	178,070.00	Contract Time:	90 Calendar Days
Retainage 10%	€9	17,807.00	Time Charged:	162 Calendar Days
Balance:	€9	160,263.00	Approved Extensions:	0 Calendar Days
Less Previous Payments:	69	123,565.50	Time Remaining:	-72 Calendar Days
Current Payment Due:	69	36,697.50		

Recommended for Approval:

Gary L. Goessler, PE

Project Manager, Construction Management TBPE Registration No. F-1046

(i

C3 Constructors, LLC

	ray Estimate No. 3										
Item	m Description	Contract Quantity	Unit	Unit Price	Amount	Completed This Period	Amount This Period	Previous Period	Previous Amount	Total Completed	Total
S	UNIT A: BASE BID ITEMS:										
së.	Site Preparation: to remove trees, stumps, logs, vegetation, rubbish, debris, organic matter and other objectionable material per the specifications (includes stripping existing topsoil; stockpiling topsoil; replacing topsoil over all disturbed areas unless otherwise instructed; and positive drainage for the entire site)	0.10	AC &	75,000.00 \$	7,500.00	\$ 00.0 \$		0.10 \$	7,500.00	0.10 &	7,500.00
6	Remove and dispose of existing masonry fence	53.00	LF \$	100.00 \$	5,300.00	0.00 \$		53.00 \$	5,300.00	53.00 \$	5,300,00
က်	OFF-SITE Fill dirt to be imported and spread on site as shown in the plans (includes prooffoiling, hauling and spreading excavation, and compacting fill to within 95% of ASTM D698). Imported general fill soils must be free of organics, oversized materials, degradable, and/or deletenous materials. Oversized material and/or rubble, if any, should be less than 4 inches in dimension. Nesting or grouping of large particles must not be permitted as to avoid creating voids. Depending on the soil moisture at the time of grading, aeration or wetting of the soil may be requirements.	125.00	<b>∲</b> ≿	140.00 \$	17,500.00	φ DO: O	§.	125.00 \$	17,500.00	125.00 \$	17,500.00
4.	Proposed masonry fence	40.00	LF \$	850.00 \$	34,000.00	40.00 \$	34,000.00	\$ 00.0	*	40.00 \$	34,000.00
ć.	Proposed cantilever gate	1.00	\$ SI	9,500.00	9,500.00	0.00	×	\$ 00.0	×	\$ 00.0	ä
9	6-inch Reinforced Concrete Pavement, No. 4 Rebar on 12" C-C.	419.00	\$ ≻S	120.00 \$	50,280.00	0.00	X	419.00 \$	50,280.00	419.00 \$	50,280.00
7	6-inch Subgrade Preparation (including proof-rolling, mixing stabilizer or scarifying and compaction to 95% of ASTM D 698)	458.00	s ys	30.00	13,740.00	\$ 00.00 \$	( <u>(</u>	458.00 \$	13,740.00	458.00 \$	13,740.00

C3 Constructors, LLC

	Pay Estimate No. 3						) ****		
Item	n Description	Contract Unit Quantity	Unit Price	Amount	Completed Amount This Period This Period	Previous Period	Previous Amount	Total Completed	Total
œ	Hydrated Lime for Subgrade (6% by dry weight)	8.00 TONS \$	400.00 \$	3,200.00	\$ 00'0	8.00 \$	3,200.00	8.00 \$	3,200.00
တ	Fly Ash for Subgrade (7% by dry weight - 6" at 40 lb /SY)	9.00 TONS \$	300.00	2,700.00	\$ 00.0	8.00.8	2,700.00	9.00 \$	2,700.00
9.	Dowel into existing concrete pavement	1.00 LS \$	1,200.00 \$	1,200.00	9.00	1.00 \$	1,200.00	1.00 \$	1,200.00
<del>E</del>	Connect to paving header transition with existing load transfer device at TxDOT ROW	1.00 EA \$	1,900.00 \$	1,900.00	0.00 <b>\$</b>	1.00 \$	1,900.00	1.00 \$	1,900,00
12.	Proposed Bollards	1.00 LS \$	11,900.00 \$	11,900.00	0.00	1.00 \$	11,900.00	1.00 \$	11,900.00
13.	Stabilized Construction Access	1.00 EA \$	1,900.00 \$	1,900.00	0.00 \$	1.00	1,900.00	1.00 \$	1,900.00
4.	Reinforced Filter Fabric Fence	322.00 LF \$	3.00 \$	966.00	0.00	322.00 \$	966.00	322.00 \$	966.00
15.	Hydromulch Seeding all disturbed areas by construction	0.10 AC \$	26,100.00 \$	2,610.00	0.10 \$ 2,610.00	0.00 \$	S¶	0,10 \$	2,610,00
9.	Concrete Washout	1.00 EA \$	1,804.00 \$	1,804.00	9 00.0	1.00 \$	1,804.00	1.00 \$	1,804.00
	Unit A: Base Bid Items - Subtotal		ь	166,000.00	\$ 36,610.00	₩	119,890.00	<del>69</del>	156,500.00
S	UNIT B: EXTRA PAY ITEMS								
<del>-:</del>	Miscellaneous Excavation (\$4.00 per CY minimum)	100.00 CY \$	60.00 \$	6,000,00	9 00°0	0.00	000	\$ 00.0	Ē
6	Cement Stabilized Sand (\$22.00 per CY minimum)	50.00 CY \$	80.00 \$	3,000.00	\$ 00.0	0.00 \$	(6)	0.00	Đ
				•			•		

C3 Constructors, LLC

ltem Description	Contract Unit Quantity	Unit Price	Amount	Completed Amount This Period This Period	Previous Previous Period Amount	Total Completed	Total
Unit B: Extra Pay Items - Subtotal		ь	9,000.00	S	\$	↔	ŧ
Total Contract Amount:		<b>49</b>	175,000.00				
Change Order No. 1							İ
ADD:							
Remove and Replace Approximately 7 LF of Masonry Fence Damaged By Others	1.00 LS \$	4,760.00 \$	4,760.00	0.88 \$ 4,165,00	0.13 \$ 595.00	1.00 \$	4,760.00
Change Order No. 1 - Subtotal		€9	4,760.00	\$ 4,165.00	\$ 595.00	<i></i>	4,760.00
Change Order No. 2							
ADD:							
Remove and replace approximately 522 Square Feet of damaged driveway and subgrade that was damaged by others. (29' X 18')	1.00 LS \$	15,340.00 \$	15,340.00	\$ 00.0	1.00 \$ 15,340.00	1.00	15,340.00
Remove tree by cutting down, haul off and grind stump below grade.	1.00 LS \$	1,470.00 \$	1,470.00	\$ 00.0	1.00 \$ 1,470.00	1.00 \$	1,470,00
Change Order No. 2 -Subtotal		<del>69</del>	16,810.00	ь	\$ 16,810.00	ь	16,810.00
Change Order No. 3		69	<b>X</b>	0.00 \$	\$ 00.0	\$ 00.0	i
Totals:		₩	196,570.00	\$ 40,775.00	\$ 137,295.00	69	178,070.00



February 28, 2023

Harris County MUD No. 132 c/o Myrtle Cruz Inc 3401 Louisiana Street, Suite 400 Houston, Texas 77002

Attention: Karrie Kay

Re: Pay Estimate No. 4
Harris County MUD 132
Lift Station No. 1 Site Improvements
BGE Job No. 9837-00

Dear Ms. Kay:

Enclosed herewith is Pay Estimate No. 4 from C3 Constructors, LLC for work performed on the referenced project for the period indicated. I have reviewed the quantities completed and submitted for payment, and recommend that this estimate be processed for payment. The enclosed estimate is for your further handling and processing.

Should you have any questions regarding this pay estimate, please contact me at 281-558-8700.

Sincerely,

Gary L. Goessler, PE Project Manager, Construction Management

TBPE Registration No. F-1046

cc: Jay Newberry- C3 Constructors, LLC
Kathleen Ellison - Norton Rose Fulbright US LLP
Jane Maher - Norton Rose Fulbright US LLP
Nick Bailey, PE - BGE
Kyle Adams, PE - BGE

## Lift Station No. 1 Site Improvements

Harris County MUD No. 132	c/o Myrtle Cruz Inc	3401 Louisiana Street, Suite 400	Houston, Texas 77002
Owner:			

>
š
Капіе
¥
Attention:

Attention: Jay Newberry

Contractor: C3 Constructors, LLC 502 W. Montgomery # 515

Willis, Texas 77378

Pay Estimate No.	4		BGE Job No.	9837-00
Original Contract Amount:	€9	175,000.00	Estimate Period:	02/01/23 - 02/28/23
Change Orders:	↔	21,570.00	Contract Date:	August 11, 2022
Current Contract Amount:	69	196,570.00	Notice to Proceed:	August 22, 2022
Completed to Date:	69	187,570.00	Contract Time:	90 Calendar Days
Retainage 10%	G	18,757.00	Time Charged:	190 Calendar Days
Balance:	69	168,813.00	Approved Extensions:	0 Calendar Days
Less Previous Payments:	€9	160,263.00	Time Remaining:	-100 Calendar Days
Current Payment Due:	€9	8,550.00		

Recommended for Approval:

Gary L. Goessler, PE

Project Manager, Construction Management TBPE Registration No. F-1046

C3 Constructors, LLC

Item	m Description	Contract Quantity	Unit		Unit Price	Amount	Completed This Period T	Amount This Períod	Previous Period	Previous Amount	Total Completed	Total
N	<u>UNIT A: BASE BID ITEMS:</u>											
<del>,</del> 2	Site Preparation: to remove trees, stumps, logs, vegetation, rubbish, debris, organic matter and other objectionable material per the specifications (includes stripping existing topsoil; stockpiling topsoil; replacing topsoil over all disturbed areas unless otherwise instructed; and positive drainage for the entire site)	0.10	AC	<b>69</b>	75,000.00 \$	00 005'2	<b>9</b> 00°.	,	0.10 &	7,500.00	0.10	7,500.00
6	Remove and dispose of existing masonry fence	53.00	ㅂ	69	100.00	5,300.00	0.00	k	53.00 \$	5,300.00	53.00 \$	5,300.00
n	OFF-SITE Fill dirt to be imported and spread on site as shown in the plans (includes proofolling, hauling and spreading excavation, and compacting fill to within 95% of ASTM D698). Imported general fill soils must be free of organics, oversized materials, degradable, and/or deleterious materials. Oversized material and/or rubble, if any, should be less than 4 inches in dimension. Nesting or grouping of large particles must not be permitted as to avoid creating voids. Depending on the soil moisture at the time of grading, aeration or wetting of the soil may be requirements.	125.00	ò	₩	140.00	17,500.00	<b>9</b> 00'0	(d.)	125.00 \$	17,500.00	125.00 \$	17,500,00
4	Proposed masonry fence	40.00	ᅩ	69	\$ 00.058	34,000.00	\$ 00.0	<b>a</b> 1)	40.00 \$	34,000.00	40.00 \$	34,000.00
5.	Proposed cantilever gate	1.00	rs	69	\$ 00.005,6	9,500.00	1.00 \$	9,500.00	0.00 \$	3 W	1.00 \$	9,500.00
ĝ	6-inch Reinforced Concrete Pavement, No. 4 Rebar on 12" C-C.	419.00	SY	↔	120.00 \$	50,280.00	0.00 \$	W	419.00 \$	50,280.00	419.00 \$	50,280.00
2	6-inch Subgrade Preparation (including proof-rolling, mixing stabilizer or scarifying and compaction to 95% of ASTM D 698)	458.00	SX	69	30.00	13,740.00	0.00 \$	20	458.00 \$	13,740.00	458.00 \$	13,740.00

C3 Constructors, LLC

	ray Estimate No. 4			-		-		•		
Item	n Description	Contract Unit Quantity	Unit Price	Amount	Completed Amount This Period This Period	-	Previous F Period /	Previous Amount	Total Completed	Total
ര്	Hydrated Lime for Subgrade (6% by dry weight)	\$ SNOT 00,8	400.00 \$	3,200,00	\$ 00'0		\$ 00°8	3,200.00	8.00 \$	3,200.00
ത്	Fly Ash for Subgrade (7% by dry weight - 6" at 40 lb./SY)	9.00 TONS \$	300.00	2,700.00	\$ 00.0	- N	\$ 00'6	2,700.00	\$ 00.6	2,700.00
10.	Dowel into existing concrete pavement	1.00 LS \$	1,200.00 \$	1,200.00	0.00 \$		1.00 \$	1,200.00	1.00 \$	1,200.00
Ę	Connect to paving header transition with existing load transfer device at TxDOT ROW	1.00 EA \$	1,900,000 \$	1,900.00	\$ 00.0		1.00 \$	1,900.00	1.00 \$	1,900.00
12	Proposed Bollards	1.00 LS \$	11,900.00 \$	11,900.00	\$ 00.0	1.0	1.00 \$	11,900.00	1.00 \$	11,900.00
13.	Stabilized Construction Access	1.00 EA \$	1,900.00 \$	1,900.00	0.00		1.00 \$	1,900,00	1.00 \$	1,900.00
4	Reinforced Filter Fabric Fence	322.00 LF \$	3.00 \$	966.00	0.00 \$		322.00 \$	966.00	322.00 \$	966.00
15.	Hydromulch Seeding all disturbed areas by construction	0.10 AC \$	26,100.00 \$	2,610.00	\$ 00.0	10	0.10 \$	2,610.00	0.10	2,610.00
16.	Concrete Washout	1,00 EA \$	1,804.00 \$	1,804,00	\$ 00.0		1.00 \$	1,804.00	1.00 \$	1,804.00
	Unit A: Base Bid Items - Subtotal		Ø	166,000.00	\$ 9,500.00	00:	€9	156,500.00	<del>(9)</del>	166,000.00
3	UNIT B. EXTRA PAY ITEMS									
<del>-:</del>	Miscellaneous Excavation (\$4,00 per CY minimum)	100.00 CY \$	\$ 00.09	6,000.00	\$ 00.0	(40)	\$ 00.0	(00)	\$ 00.00	TC.
6	Cement Stabilized Sand (\$22.00 per CY minimum)	50.00 CY \$	\$ 00.09	3,000.00	& 00.0	(40	0.00 \$	(00)	\$ 00.0	¥T
				<del></del>		_				

C3 Constructors, LLC

Description	Contract Unit Quantity	Unit Price	Amount	Completed Amount This Period This Period	Previous d Period	Previous Amount	Total Completed	Total
Unit B: Extra Pay Items - Subtotal		es	9,000.00	ь.		€9	w	
Total Contract Amount:		ь	175,000.00					
Change Order No. 1								
ADD:								
Remove and Replace Approximately 7 LF of Masonry Fence Damaged By Others	1.00 LS \$	4,760.00 \$	4,760.00	\$ 00.0	1.0	1.00 \$ 4,760,00	1.00 \$	4,760.00
Change Order No. 1 - Subtotal		69	4,760.00	ω. ω		\$ 4,760.00	es	4,760.00
Change Order No. 2								
ADD:					_			
Remove and replace approximately 522 Square Feet of damaged driveway and subgrade that was damaged by others. (29' X 18')	1.00 LS \$	15,340.00 \$	15,340.00	ь 9000	1.00	15,340.00	1.00 \$	15,340.00
Remove tree by cutting down, haul off and grind stump below grade.	1.00 LS \$	1,470.00 \$	1,470.00	\$ 00.0	1,00	1,470.00	1.00 \$	1,470.00
Change Order No. 2 -Subtotal		₩	16,810.00	ь		\$ 16,810.00	€₽	16,810,00
Change Order No. 3		₩	*	9.00	0.00	· ·	0.00	w.
Totals:		ь	196,570.00	\$ 9,500.00	00	\$ 178,070.00	ь	187,570.00



### INVOICE

Mr. Nick Bailey, PE BGE 1450 Lake Robbins Drive, Suite 310 The Woodlands, TX 77380 March 10, 2023

Project No:

700806009

Invoice No:

271357

Construction Materials Testing and Observation Services Harris County MUD No. 132 Golf Hole 2 Culvert Crossing Replacement Rebawood Drive and Legend Oaks Drive Humble, Texas

Invoice for materials testing services for the above referenced project. Our services included report preparation, and project management.

Tax ID No. 33-0269828

### Professional Services through February 24, 2023

04	Data Processing				
		Hours	Rate	Amount	
rironmental Assist	ant				
on, Dominique	2/6/2023	.25	55.00	13.75	
Totals		.25		13.75	
Total Lab	oor				13.75
11	Project Coordination				
		Hours	Rate	Amount	
erations Manager					
ranec, Philip	2/6/2023	.50	105.00	52.50	
ranec, Philip	2/7/2023	.50	105.00	52.50	
Totals		1.00		105.00	
Total Lab	or				105.00
	<b>TOTAL THIS INV</b>	OICE			\$118.75
	rironmental Assist on, Dominique Totals Total Lab 11 erations Manager oranec, Philip oranec, Philip Totals	rironmental Assistant ron, Dominique 2/6/2023 Totals Total Labor  11 Project Coordination  erations Manager roranec, Philip 2/6/2023 rotals Total Labor	Hours Fironmental Assistant on, Dominique 2/6/2023 .25 Totals .25 Total Labor  11 Project Coordination  Hours erations Manager oranec, Philip 2/6/2023 .50 oranec, Philip 2/7/2023 .50 Totals 1.00	Hours Rate  Fironmental Assistant  In Dominique 2/6/2023 .25 55.00  Totals .25  Total Labor  11 Project Coordination  Hours Rate  Perations Manager  Peranec, Philip 2/6/2023 .50 105.00  Totals .50 105.00  Totals .1.00  Total Labor	Hours Rate Amount  Fironmental Assistant Ion, Dominique 2/6/2023 .25 55.00 13.75 Totals .25 13.75  Total Labor  11 Project Coordination  Hours Rate Amount  erations Manager Ioranec, Philip 2/6/2023 .50 105.00 52.50 Ioranec, Philip 2/7/2023 .50 105.00 52.50 Totals 1.00 105.00  Total Labor

### **Contract Summary**

Previously Invoiced	\$4,770.00
Amount This Invoice	\$118.75
Total Invoiced	\$4,888.75
Contract Amount	\$8,600.00
Funds Remaining	\$3,711.25
Percent Billed	57%